

# 8. SETUP PHOTOS

### ANTENNA PORT CONDUCTED RF MEASUREMENT SETUP




Page 206 of 206

## RADIATED RF MEASUREMENT SETUP WITH PIFA ANTENNAS



Page 207 of 207



Page 208 of 208




Page 209 of 209

#### RADIATED RF MEASUREMENT SETUP WITH MONOPOLE ANTENNAS



Page 210 of 210



Page 211 of 211



Page 212 of 212

#### POWERLINE CONDUCTED EMISSIONS MEASUREMENT SETUP




Page 213 of 213




Page 214 of 214

#### **DYNAMIC FREQUENCY SELECTION**



Page 215 of 215



Page 216 of 216