# RF Evaluation and co-located Justification and test plan

## 1. Objective

Co-located approved WWAN module (FCC ID: N7NMC8755) with approved WLAN module (FCC ID: PPD-AR5BXB72-L) in ThinkPad Z61p/Z61m/Z61t/T60/R60 and X60 laptop computer to address FCC Class II permissive change requirements.


2. Previously Approved Information


2. Previously Approved Information								
Granted PC models	ThinkPad	ThinkPad	ThinkPad	ThinkPad	ThinkPad			
	Z61p/Z61m	<b>Z</b> 61t	T60	R60	X60			
		Granted data						
		Co-located wi	th WLAN FCC	ID:PPD-AR5B	XB6			
			Or					
	Co	o-located with	WLAN FCC I	D:PD9LEN394:	5ABG			
FCC ID: N7NMC8755	08/11/2006	08/11/2006	04/27/2006	06/09/2006	04/27/2006			
22H	0.031W/Kg@ GPRS/Ch 128/824.2 MHz	0.099W/Kg@ GPRS/CH 128/824.2 MHz	0.0793W/Kg@ 14 inches/CH 251/848.8 MHz	0.130W/Kg@1 4 inches/CH 128/824.2 MHz	0.0041W/Kg@C H192/848.2 MHz			
	(ABS)	(Hyb CFRP)		0.065W/Kg@1 5 inches/CH 128/824.2 MHz				
24E	0.090W/Kg@ GPRS/CH 661/1880 MHz (Alum ABS)	0.105W/Kg@ GPRS/CH 810/1909.8 MHz (Alum CFRP)	0.133W/Kg@1 4 inches/CH 661/1880 MHz	0.218W/Kg@1 4 inches/CH 512/1850.2 MHz 0.08W/Kg@15 inches/CH 512/1850.2 MHz	0.020W/Kg@CH 661/1880 MHz			


## 3. Antenna Location in the previous approved Hosts














4. Output power comparison

+. Output power comparison						
	WWAN Module	WLAN Module #1	WLAN Module #2	WLAN Module #3		
	FCC ID:N7NMC8755	FCC ID: PPD-	FCC ID:	FCC ID:PPD-		
		AR5BXB6	PD9LEN3945ABG	AR5BXB72-L		
850 MHz Cellular	1.61 W / Peak					
Band / GSM						
850 MHz Cellular	0.49 W / Peak					
Band / EDGE						
1900 MHz PCS	0.82 W / Peak					
Band / GSM						
1900 MHz PCS	0.4 W / Peak					
Band / EDGE						
2412-2462 MHz		0.19 W / Peak	0.318 W / Peak	0.2366 W / Average		
5.15-5.35 GHz		0.041 W / Average	0.068 W / Average	0.1327 W / Average		
5.725- 5.850 GHz		0.141 W / Peak	0.1 W / Peak	0.1052 W / Average		
TCB Exclusion	Dominant TX	Non-Dominant TX	Non-Dominant TX	Non-Dominant TX		
Consideration	Portable TX < 20 cm	Mobile $TX > 20 \text{ cm}$	Mobile $TX > 20 \text{ cm}$	Mobile $TX > 20 \text{ cm}$		

## 5. Class II permissive change request

A. FCC ID: PPD-AR5BXB72-L is a 802.11 a/b/g/n Mini-PCI Express MIMO module. The following antennas will be installed in Z61p/Z61m, Z61t, T60, R60 and X60 host laptop computer and colocated with previously approved WWAN module, FCC ID:N7NMC8755.

					wain Antenna			Auxiliary Antenna								
					Frequency band (GHz)				Frequency band (GHz)							
l	Hos	t Unit	Antenna	LCD	Antenna	Cable	2.4	5.15	5.47	5.725	Antenna	Cable	2.4	5.15	5.47	5.725
	Manufacturer		P/N	length	-2.5	-5.35	-5.73	-5.85	P/N	length	-2.5	-5.35	-5.725	-5.85		
			Hitachi	14"	HFT38	528mm	-0.54	2.77	1.77	1.69	HFT39	614mm		0.66	0.84	1.45
l			Tittererii	15"	111 100	559mm	-0.42	1.20	1.41	1.87	111 100	484mm	-1.27	-1.91	-2.69	-0.49
D-no	.	Ten/Ten-	Hitachi	14"	HFT38D4	528mm	-1.01	1.88	2.99	2.99	HFT39D4	614mm	1.87	1.97	2.26	2.44
D-no	te	T60/T60p	nitaciii	15"	HFT38D5	559mm	-0.34	1.29	1.09	1.43	HFT39D5	484mm	1.94	1.02	0.36	-0.04
l			FOXCONN	14"	023-0100-2400	528mm	0.20	1.45	-1.10	1.74	023-0100-2399	614mm	-1.00	0.80	0.40	0.10
			FOXCONN	15"	023-0100-2400	559mm	-0.30	0.40	0.10	-1.10	023-0100-2399	484mm	-1.00	0.60	-0.30	-0.50
			Hitachi	14"	HFT47	520mm	-0.14	1.74	2.86	2.95	HFT48	370mm	1.67	-1.08	-0.55	0.43
l			nitaciii	15"	nr14/	550mm	-1.04	2.36	1.22	1.23	HF140	435mm	1.83	2.14	0.75	1.46
RP-no		R60/R60e	T	14"	14" 1770417-1	530mm	1.25	1.88	2.36	0.74	1//0418-1	380mm	-1.12	0.69	1.26	0.25
RF-no	ote	Rou/Roue	Tyco	15"	1//041/-1	535mm	1.18	1.30	1.70	2.42		435mm	-1.35	0.69	1.45	0.83
			Wistron	14"	81.EEF15.001	550mm	1.20	2.86	2.84	2.60	81.EEF15.002	405mm	0.95	2.76	2.89	2.52
			NeWeb	15"	81.EEF15.003	580mm	1.10	2.34	2.55	2.70	81.EEF15.004	470mm	1.50	2.10	2.35	2.40
M-note	M2	Z61t	FOXCONN	14"	023-0100-2399	680mm	-0.37	1.93	0.49	0.72	023-0100-2400	507mm	-1.76	1.21	1.28	1.17
W-note	W2	Z61m	FOXCONN	15"	023-0100-4031	574mm	1.56	0.88	0.85	0.39	023-0100-4032	380mm	0.61	1.30	-0.30	-0.69
KS-no	KS-note X60/X60s		12" w MF	3A.EDU45.111	575mm	0.91	2.78	2.84	1.75	3A.EDU45.112	575mm	1.30	2.86	2.92	2.54	
110 110			NeWeb 12" w/o M		3A.EDU45.114	575mm	1.10	2.82	2.84	2.57	3A.EDU45.115	575mm	1.40	2.90	2.94	2.73

Above WLAN antennas are the same type of antenna (PIFA/Omni-directional) with lower gain by comparing to the antenna list as documented in the original certification (PPD-AR5BXB72).

- B. Above antennas will be installed in the identical locations as previously approved co-located WLAN transmitters ( PPD-AR5BXB6 or PD9LEN3945ABG ).
- C. WWAN Antenna will be the identical antenna as previously approved antenna.

Lenovo(Japan), Ltd., Date: October 12, 2006 Document Number: UY610-03-0029-00 (v.2)

### 6. Justification for testing selected host

#### **EMC** consideration

The separation distance between WLAN( PPD-AR5BXB72-L) main and / or aux antenna are within 20 cm to the WWAN ( N7NMC8755) transmitting antenna. Based upon FCC RF exposure policy, when multiple transmitters are contained in a single enclosure and can transmit simultaneously via independent transmitting antenna, it is not necessary to file EMC evaluation test data during Class II permissive change but the responsible party must ensure continuous compliance.

### RF Exposure consideration

Separation distance of 20 cm between transmitting antennas do not applicable to RF exposure compliance. When there are multiple transmitters contain in a single enclosure, responsible party must file Class II permissive change and submit applicable RF exposure evaluation as necessary.

As indicated in the section 4 of this document, by comparing the output power, WWAN transmitter is considered as dominant transmitter and WLAN transmitter is considered as non-dominant transmitter. The WLAN transmitting antennas are located more than 20 cm separation distance when the laptop is positioned at lap held position. WLAN module is considered as mobile device per section 2.1091 of FCC rules. WWAN transmitting antenna is located within 20 cm separation distance during the lap held position, WWAN module is considered as portable device per section 2.1093 of FCC rules.

As indicated in the section 2 of this document, the measured SAR values are way below the limits (1.6 W/Kg) in various laptop computer when co-located with WLAN. SAR evaluation is performed to address the co-located effects that are distributed by WLAN to the WWAN module. As indicated in the previous Class II permissive change filing, by activating dominant transmitter (WWAN) and non-dominant transmitter at the same time during co-located SAR evaluation, the SAR values of dominant transmitter only increased by 0.001 W/Kg.

Since the host platform does not change, WLAN and WWAN antennas are installed at identical position as pervious Class II permissive change. The following configurations were selected to evaluate the effect of newly added co-located WLAN transmitter with WWAN module. The test result should provide adequate information to justify RF exposure compliance in all PC platform.

PC models	ThinkPad			
	R60			
	N7NMC8755 WWAN module o-Located with PPD-			
	AR5BXB72-L WLAN Module			
GPRS Mode	System Config: GSM/GPRS Mobile Test			
	E1968A A.06.31			
	Call Parms: BCH → Cell Band: GSM850/PCS			
	TCH → Traffic Band: GSM850/PCS			
	Traffic Channel: 128/192/251 or 512/661/810			
	MS Tx Level: 0			
	PDTCH → Traffic Band: GSM850/PCS			
	Traffic Channel: 128/192/251 512/661/810			
	MS Tx Level: 0			
	Coding Scheme: CS-4			
	MultiSlot Config: 2up, 2 down			

Lenovo(Japan), Ltd., Date: October 12, 2006 Document Number: UY610-03-0029-00 (v.2)

		00/50000			
C	Control: Active Cell → GSM/GPRS/EGPRS				
	Do = 4 22	W/I ANI			
	Part 22	WLAN			
	Center Channel	2437MHz@g CDD Mode			
	Center Channel	2437MHz @ H20			
	Center Channel	2437MHz @ H40			
	Center Channel	5260MHZ @a CDD Mode			
	Center Channel	5260 MHz @H20			
	Center Channel	5260 MHz @H40			
	Part 24	WLAN			
	Center Channel	2437MHz@g CDD Mode			
	Center Channel	2437MHz @ H20			
	Center Channel	2437MHz @ H40			
	Center Channel	5260MHZ @a CDD Mode			
	Center Channel	5260 MHz @H20			
	Center Channel	5260 MHz @H40			

### 7. RF Exposure evaluation with the WWAN and Bluetooth module

As shown by the Figure-1 thru Figure-5, the Bluetooth antennas integrated in the subjected ThinkPad Series are assembled apart from the WWAN and WLAN antennas with 20 cm or more.

Therefore, the Bluetooth transmitter is not considered as a co-located device, and is allowed to evaluate the RF exposure compliance independently of the applying WWAN modular transmitter or other co-located WLAN ones. In other word, the SAR testing for the applying WWAN device in simultaneous transmitting with the Bluetooth device is not required, when the Bluetooth device satisfies the RF exposure requirement with its own transmission power.

When a customer operates the Lenovo laptop PC on one's lap, the sufficient separation distance (minimum 20cm) between the above Bluetooth antenna and the person's body (lap) can not be maintained. However the footnote14 of the Section 3 in Supplement C to OET Bulletin 65 states:

"14 If a device, its antenna or other radiating structures are operating at closer than 2.5 cm from a person's body or in contact with the body, SAR evaluation may be necessary when the output is more than 50 – 100 mW, depending on the device operating configurations and exposure conditions."

The output power of the Bluetooth device is 3mW (far below 50mW). Therefore the BT transmitter satisfies the RF exposure requirement regarding CFR 47 Part 15.247(b)(4) without a SAR compliance test report, and can operate with the applying WWAN transmitter simultaneously.

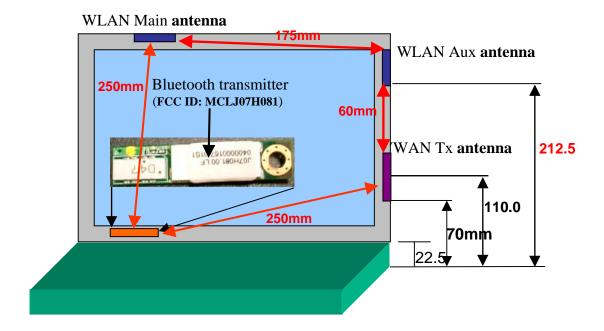


Figure-1 Antenna assembly of T60 series

Figure-2 Antenna assembly of ThinkPad R60 series

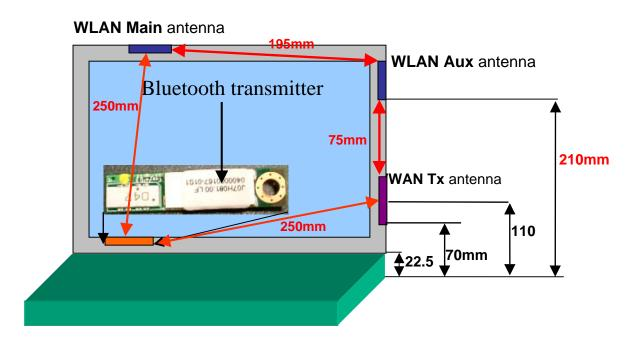


Figure-3 Antenna assembly of ThinkPad X60 series

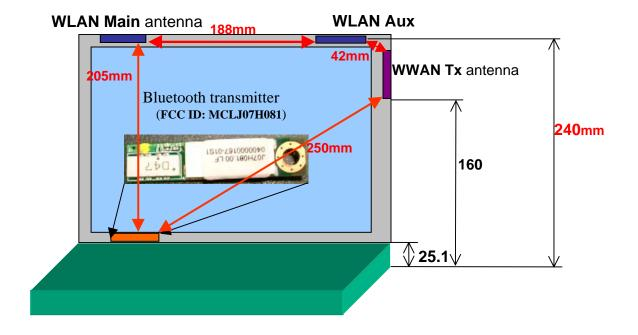


Figure-4 Antenna assembly of ThinkPad Z61m/Z61p Series

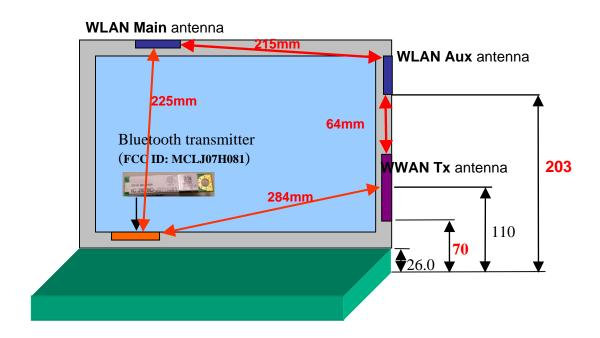


Figure-5 Antenna assembly of ThinkPad Z61t Series

