

## **INTERNAL PHOTOGRAPHS**

This document contains 12 photographs

Photograph No.1  
BSR 1.9GHz FDD internal view




**Photograph No.2**  
**BSR 1.9GHz FDD internal view, other side**




**Photograph No.3**  
**BSR 1.9GHz FDD internal view without covers**




Photograph No.4  
BSR 1.9GHz FDD internal view




Photograph No.5  
BSR 1.9GHz FDD internal view



Photograph No.6  
BSR 1.9GHz FDD, RF module front view




Photograph No.7  
BSR 1.9GHz FDD, RF module second side view






Photograph No.8  
BSR 1.9GHz FDD, adapter PCB




Photograph No.9  
BSR 1.9GHz FDD, adapter PCB second side



Photograph No.10  
BSR 1.9GHz FDD, digital PCB front view



Photograph No.11  
BSR 1.9GHz FDD, digital PCB second side view



Photograph No.12  
BSR 1.9GHz FDD chassis

