



## **Appendix C – SAR Test Setup Photos**



Test Position Back Both Antennas 0 mm Gap






Test Position Edge Both Antennas 0 mm Gap






Test Position Curved Edge Both Antennas 0 mm Gap





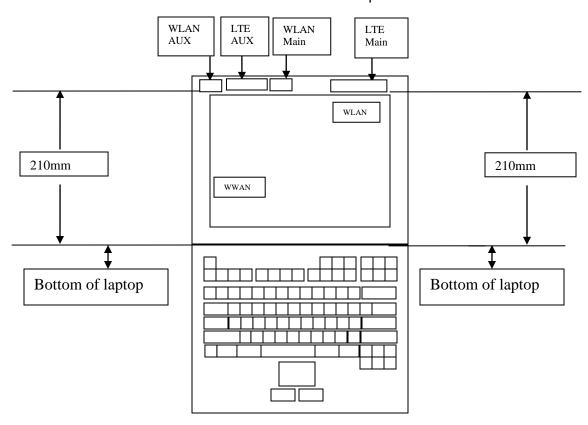
**Front of Device** 





**Back of Device** 





## **Module and Antenna Locations**

## **Close up of Antennas**

