

### 4.7 ANTENNA REQUIREMENT

#### 4.7.1 STANDARD APPLICABLE

For intentional device, according to FCC 47 CFR Section 15.203, an intentional radiator shall be designed to ensure that no antenna other than that furnished by the responsible party shall be used with the device.

And according to FCC 47 CFR Section 15.247 (b), if transmitting antennas of directional gain greater than 6dBi are used, the power shall be reduced by the amount in dB that the directional gain of the antenna exceeds 6dBi.


#### 4.7.2 ANTENNA CONNECTED CONSTRUCTION


The antenna used in this product is patch antenna. There is no antenna connector. And the maximum Gain of this antenna is only -1dBi.



# 5 PHOTOGRAPHS OF THE TEST CONFIGURATION











# RADIATED EMISSION TEST





FCC ID: PD5LMWP200



### 6 INFORMATION ON THE TESTING LABORATORIES

We, ADT Corp., were founded in 1988 to provide our best service in EMC and Safety consultation. Our laboratories are accredited and approved by the following approval agencies according to ISO/IEC 17025, Guide 25 or EN 45001:

USA FCC, NVLAP TUV Rheinland

Japan VCCI
New Zealand MoC
Norway NEMKO

**R.O.C.** BSMI, DGT, CNLA

Copies of accreditation certificates of our laboratories obtained from approval agencies can be downloaded from our web site: <a href="https://www.adt.com.tw/index.5/phtml">www.adt.com.tw/index.5/phtml</a>.

If you have any comments, please feel free to contact us at the following:

 Lin Kou EMC Lab:
 Hsin Chu EMC Lab:

 Tel: 886-2-26052180
 Tel: 886-35-935343

 Fax: 886-2-26052943
 Fax: 886-35-935342

Lin Kou Safety Lab: Lin Kou RF&Telecom Lab

Tel: 886-2-26093195 Tel: 886-3-3270910 Fax: 886-2-26093184 Fax: 886-3-3270892

Email: <a href="mail:service@mail.adt.com.tw">service@mail.adt.com.tw</a>
Web Site: <a href="mail:swww.adt.com.tw">www.adt.com.tw</a>

The address and road map of all our labs can be found in our web site also.