


FCC 15D Test Photograph

Test Mode: Mode 1

Description: Front View of Conducted Emission Test Setup For Power Port



Test Mode: Mode 1 Description: Back View of Conducted Emission Test Setup For Power Port







Description: Radiated Spurious Emissions Test Setup for Above 1GHz




FCC 15C Test Photograph

Test Mode: Mode3 (Adapter: 1A52-UB52A) Description: Front View of Conducted Emission Test Setup



Test Mode: Mode3 (Adapter: 1A52-UB52A) Description: Back View of Conducted Emission Test Setup






Test Mode: Mode3 (Adapter: PSAF10A-050Q) Description: Front View of Conducted Emission Test Setup




Test Mode: Mode3 (Adapter: PSAF10A-050Q) Description: Back View of Conducted Emission Test Setup





Test Mode: Mode3 (Adapter: 1A52-UB52A) Description: Radiated Emission Test Setup for below 1GHz



Test Mode: Mode3 (Adapter: PSAF10A-050Q) Description: Radiated Emission Test Setup for below 1GHz





Test Mode: Mode 1/ Mode 2/ Mode 3 Description: Radiated Emission Test Setup for above 1GHz



Test Mode: Mode 1/ Mode 2/ Mode 3 Description: Conducted Emission Test Setup

