


# **APPENDIX I** PHOTOGRAPHS OF TEST SETUP **CONDUCTED EMISSION SETUP PHOTOS**





Page 57 Rev.00



### **RADIATED EMISSION SETUP PHOTOS**

### Below 1 GHz







Page 58 Rev.00



#### **Above 1 GHz**





Page 59 Rev.00

## **Powerline Conducted Emissions Setup Photos**

Page 60 Rev.00

Report No.: T160616D10-RP1