
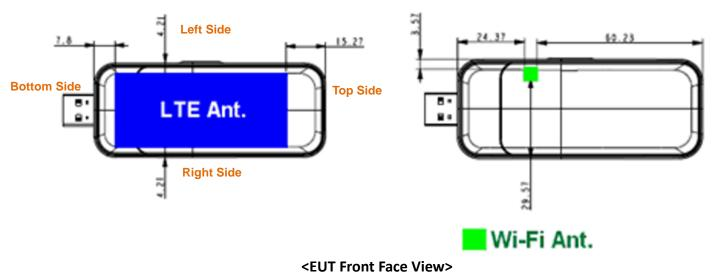


<Photographs of EUT>



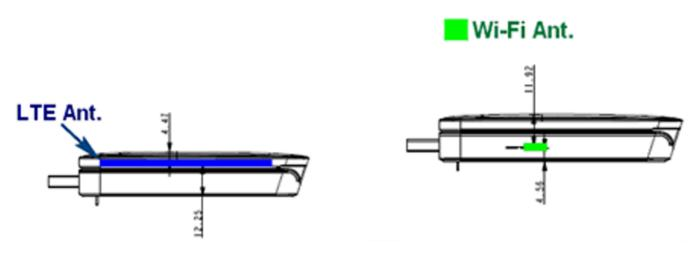


## <Antenna Location>



The separation distance for antenna to edge:

Antenna	To Top Side (mm)	To Bottom Side (mm)	To Left Side (mm)	To Right Side (mm)
LTE	15.27	7.80	4.21	4.21
WLAN	60.23	24.37	3.57	29.57




<EUT Side View>






<Photographs of SAR Setup> WWAN/WLAN\_90 degree








WWAN\_180 degree





WLAN\_180 degree







WWAN/WLAN\_Close

