



APPENDIX C - SETUP PHOTOS

ELI

Figure: 1					
Se	Separatio	n Distance			
	Accessori	to Phant	om (mm)		
Antenna	Battery	Body	Audio	Antenna	DUT
4420-01	14034-4010-01	Belt-Clip	Spkr-Mic	30	0
DUT			ALC: NAME OF TAXABLE PARTY.		-
XL-185P					
Phantom					



Normal View



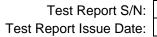




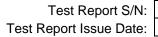
Figure: 2					
Setup Photo - BODY Configuration				Separation Distance	
Accessories Shown				to Phantom (mm)	
Antenna	Battery	Body	Audio	Antenna	DUT
4000-01	14034-4010-01	Belt-Clip	Spkr-Mic	30	0

DUT
XL-185P
Phantom
ELI



Normal View





Celltech
Testing and Engineering Services Lab


Figure: 3					
Setup Photo - BODY Configuration				Separation Distance	
Accessories Shown				to Phantom (mm)	
Antenna	Battery	Body	Audio	Antenna	DUT
4440-01	14034-4010-01	Belt-Clip	Spkr-Mic	30	0
		·			

DUT
XL-185P
Phantom
ELI



Normal View









Setup Photo - BODY Configuration				Separation Distance	
Accessories Shown				to Phantom (mm)	
Battery	Body	Audio	Antenna	DUT	
14034-4010-01	Belt-Clip	Spkr-Mic	30	0	
	Accessor Battery	Accessories Shown Battery Body	Accessories Shown Battery Body Audio	Accessories Shown to Phant Battery Body Audio Antenna	

DUT
XL-185P
Phantom
ELI



Normal View






Celltech
Testing and Engineering Services Lab

Figure: 5						
	Setup Photo - BODY Configuration				Separation Distance	
Accessories Shown				to Phantom (mm)		
Antenna		Battery	Body	Audio	Antenna	DUT
4450-01		14034-4010-01	Belt-Clip	Spkr-Mic	25	0
DUT						

DUT
XL-185P
Phantom
ELI



Normal View









Figure: 6					
Se	Separation	n Distance			
Accessories Shown			to Phantom (mm)		
Antenna	Battery	Body	Audio	Antenna	DUT
4450-02	14034-4010-01	Belt-Clip	Spkr-Mic	25	0
DUT					

DUT
XL-185P
Phantom
ELI



Normal View










Figure: 7					
Setup Photo - FACE Configuration				Separation Distance	
Accessories Shown				to Phantom (mm)	
Antenna	Battery	Body	Audio	Antenna	DUT
4420-01	14034-4010-01	n/a	n/a	55	25

DUT
XL-185P
Phantom
ELI



Normal View





Celltech
Testing and Engineering Services Lab

Figure: 8					
Setup Photo - FACE Configuration				Separation Distance	
Accessories Shown				to Phant	om (mm)
Antenna	Battery	Body	Audio	Antenna	DUT
4000-01	14034-4010-01	n/a	n/a	55	25

DUT
XL-185P
Phantom
ELI



Normal View








Figure: 9					
Setup Photo - FACE Configuration				Separation Distance	
Accessories Shown				to Phantom (mm)	
Antenna	Battery	Body	Audio	Antenna	DUT
4440-01	14034-4010-01	n/a	n/a	55	25

DUT
XL-185P
Phantom
ELI



Normal View



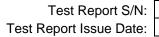





Figure: 10					
Setup Photo - FACE Configuration				Separation Distance	
Accessories Shown				to Phantom (mm)	
Antenna	Battery	Body	Audio	Antenna	DUT
4440-02	14034-4010-01	n/a	n/a	55	25

DUT
XL-185P
Phantom
ELI



Normal View






Celitech
Testing and Engineering Services Lab

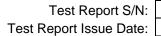
Figure: 11					
Setup Photo - FACE Configuration				Separation Distance	
Accessories Shown				to Phantom (mm)	
Antenna	Battery	Body	Audio	Antenna	DUT
4450-01	14034-4010-01	n/a	n/a	50	25

DUT
XL-185P
Phantom
ELI



Normal View








Setup Photo - FACE Configuration				Separation Distance	
Accessories Shown				om (mm)	
Battery	Body	Audio	Antenna	DUT	
14034-4010-01	n/a	n/a	50	25	
	Accessori Battery	Accessories Shown Battery Body	Accessories Shown Battery Body Audio	Accessories Shown to Phant Battery Body Audio Antenna	

DUT
XL-185P
Phantom
ELI



Normal View

