

Exhibit 9 – Appendix E SAR Setup Photos



Figure 9E.1 Phone against the head (Left cheek position)



Figure 9E.2 Phone against the head (Left Tilt position)

## **KYOCERa**



Figure 9E.3 Body SAR Phone setup Flip Closed (15mm Air Separation)




Figure 9E.4 Body SAR Phone setup Flip Opened (15 mm Air Separation)

## **KYOCERa**



Figure 9E.3 Body SAR Phone setup Flip Closed (CE90-B3912-01)



Figure 9E.4 Body SAR Phone setup Flip Opened (CE90-B3912-01)



Appendix A SAR Setup Photos




Figure 1 Phone against the head (cheek position)




Figure 2 Phone against flat phantom (mouth position)

Note: Picture is not drawn to scale