

# Test setup photos of EUT



## Orthogonal plane of EUT

- The testing was set in the below orthogonal plane and measured.

#### X-axis





# Photos of Radiated Spurious Emission Test (Below 1 健)










# Photo of MPE Test Set up at 15 cm distance (B-field)


## Position A




















# Photo of MPE Test Set up at 13 cm distance (B-field)


## Position A




















# Photo of MPE Test Set up at 10 cm distance (B-field)


## Position A




















# Photo of MPE Test Set up at 8 cm distance (B-field)


## Position A




















# Photo of MPE Test Set up at 6 cm distance (B-field)


## Position A




















# Photo of MPE Test Set up at 15 cm distance (E-field)


## Position A





















# Photo of MPE Test Set up at 13 cm distance (E-field)


## Position A





















# Photo of MPE Test Set up at 10 cm distance (E-field)


## Position A





















# Photo of MPE Test Set up at 8 cm distance (E-field)


## Position A


















# Photo of MPE Test Set up at 6 cm distance (E-field)

## Position A

