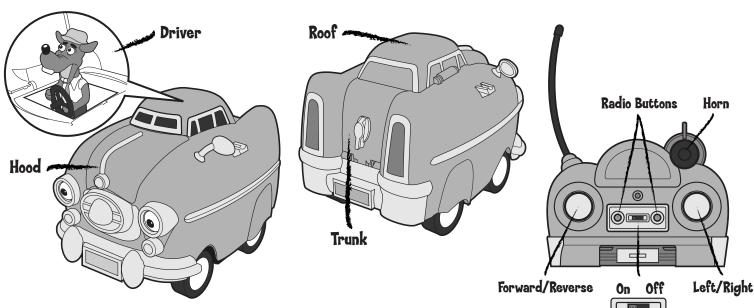


Item No.0272 Ages 4+

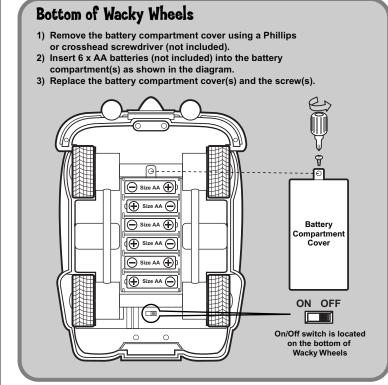
BATTERY REQUIREMENTS Wacky Wheels 6 x AA Controller 1 x 9V Batteries Not Included



#### INSTRUCTION MANUAL



### BATTERY INSTALLATION AND POWER ON/OFF



#### **Attention: Important Battery Information**

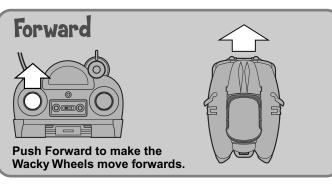
- Use only fresh batteries of the required size and recommended type.
- . Do not mix old and new batteries, different types of batteries (standard alkaline or rechargeable), or rechargeable batteries of different capacities.
- Remove rechargeable batteries from the toy before recharging them
- · Rechargeable batteries are only to be charged under adult supervision.
- Please respect the correct polarity, (+) and (-).
- Do not dismantle batteries of any type.

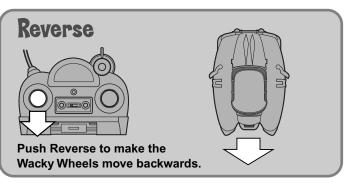
### **Back of Controller** 1) Remove the battery compartment cover using a Phillips or crosshead 2) Insert 1 x 9V battery (not included) as shown in the diagram. 3) Replace the battery compartment cover and the screw. On/Off Switch "9V" 6I R61 Front view

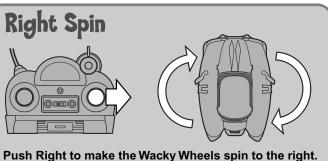
- Do not try to charge non-rechargeable batteries.
- Do not throw batteries into the fire.
- Replace all batteries of the same type/brand at the same time.
- · Do not short-circuit the battery contacts.
- Remove exhausted batteries from the toy.
- Batteries should be replaced by adults because of small parts. • Remove batteries if the toy is not going to be played with for some time.

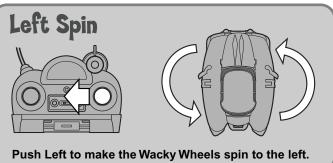
# **Driving the Wacky Wheels**


- Turn on the Wacky Wheels and the controller using the On/Off switches as shown in the Battery installation and Power On/Off section of this instruction sheet.
- The power indicator light on the controller will glow as long as the battery has power.

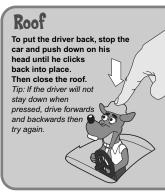




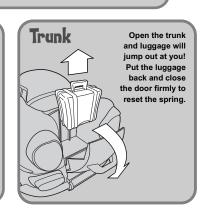












## **Driving Tips:**

Remember that when the vehicle is coming towards you, it will steer in the opposite direction to the way you turn the controls. Try to imagine that you are in the driver's seat to work out the direction it will turn.

When you have finished playing, make sure that you turn the power switch on the controller and Wacky Wheels to "Off"

# **Safety Precautions**

- Never drive your Wacky Wheels on the streets.
- Do not pick up the vehicle while it is in motion.
  Keep fingers, hair and loose clothing away from the tires and wheels while the vehicle is in motion.
- Do not drive the vehicle through water.
- For best results, hold the antenna up, not pointing down towards the vehicle.

This device complies with Part 15 of the FCC Rules. Operation is subject to the following two conditions: (1) This device may not cause harmful interference, and (2) This device must accept any interference received, including interference that may cause undesired operation.

NOTE: This equipment has been tested and found to comply with the limits for a Class B digital device, pursuant to Part 15 of the FCC Rules. These limits are designed to provide reasonable protection against harmful interference in a residential installation. This equipment generates, uses and can radiate radio frequency energy and, if not installed and used in accordance with the instructions, may cause harmful interference to radio communications. However, there is no quarantee that interference will not occur in a particular installation. If this equipment does cause harmful interference to radio or television reception, which can be determined by turning the equipment off and on, the user is encouraged to try to correct the interference by one or more of the following measures:

- Reorient or relocate the receiving antenna.
- Increase the separation between the equipment and the receiver
- Connect the equipment into an outlet on a circuit different from that to which the receiver is needed.

WARNING: Changes or modifications to this unit not expressly approved by the party responsible for compliance could void the user's authority to operate the equipment.

Please keep these instructions as they contain important information



Manufactured and distributed by © 2004 WowWee Ltd. All Rights Reserved.

WowWee (Asia Office) Unit 301A-C. 92 Granville Rd. T.S.T. East, Hong Kong

WowWee (North America Office) 4480 Cote de Liesse, Suite 320, T.M.R. Quebec, H4N 2R1, Canada Consumer Hotline: (514) 344-1250

commend that you retain our address for future reference. Printed in China.

EL0272US01