



# Providing converged wireless coverage solutions

MobileAccess™ 2000 converged wireless networks solution provides scalable in-building coverage for multiple wireless data and voice services through a single coax and broadband antenna infrastructure. The solution is based on two main elements that are interconnected via fiber optic cable:

- Remote Cabinets distributed over remote sites, the remote cabinets
  interface to the coax antenna infrastructure. Each cabinet can house up to five
  Remote Units (RUs) 2000 corresponding to the covered services. MA 2000 Lite
  provides single operator entry level support.
- Base Units concentrated in the telecom room, the BUs interface to the RF signal source, where each BU performs RF to optic conversion for a number of operator services. Each BU can support up to eight same service RUs. In addition, Remote Interface Units (RIUs) can be used to provide interface to the each BTS, and automatically adjust the output signal to respond to a range of BTS or BDA output power levels.

MA 410/430 controllers can be used for remote monitoring of the system elements from a single location via advanced intuitive GUI.



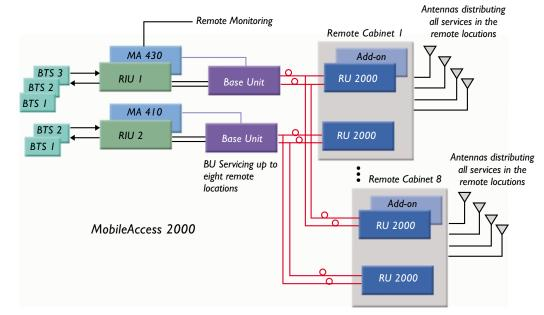


#### **Features**

- Each Remote Cabinet can support up to 20 multioperator services
- Each MA 2000 Lite can support up to 8 services
- All services are distributed through a single coax and antenna infrastructure
- Support for high-power modules
- Support for all current and future technologies such as TDMA, CDMA, WCDMA and GSM, and services such as PCS/CELLULAR, Paging, iDEN and 802.11 (a/b/g) Wireless LAN
- Support for remote monitoring through MA 410/430 controllers
- Scalable and future-safe additional remote units can easily be installed
- All active components are located in the communication closet/room

Example of MA 2000 system with remote cabinets supporting up to five services: two per RU 2000 and an additional service provided by the Addon unit.

A single coax and antenna infrastructure services each remote location. Each BU can distribute the signal over up to eight remote locations





# Absolute Maximum Rating

Total Input RF Power RIU side: 36dBm Total Input RF Power to BU: 10dBm

Total Input RF Power to RU: 20dBm out-of-band, -10dBm in-band

Power Supply VDC: 60VDC

## **RF Parameters**

RU 2000		TDM A 800		CDMA 800		iDEN 800		GSM 900		SMR / PAGE 900		CDMA 1800		GSM 1800		CDMA 1900		GSM 1900		TDM A 1900	
		D	C	D	U	D	С	D	C	D	U	D	U	D	U	D	C	D	U	D	U
x Output ver per	1 (comp)	14		14		14		11		14		14		11		14		14		14	
	2 carriers	11		10		11		8		11		10		8		10		11		11	
	4 carriers	8		7		8		5		8		7		5		5		8		8	
	8 carriers	5		4		5		2		5		4		2		4		5		5	
Max	12 carriers	5		2		5		2		2		2		2		2		3		5	
Mean Gain(dB)*		14	7	14	7	14	7	11	7	14	7	14	3	11	3	14	3	14	3	14	3
Pin (dBm)*		0		0		0		0		0		0		0		0		0		0	
Input IP3 (dBm) AGC OFF Min			-5		-5		-5		-5		-5		-6		-6		-6		-6		-6
Input IP3 (dBm) AGC ON Min			5		5		5		5		5		3		3		3		3		3
SFDR** (dB)			71		67		72		64		71				64		66		64		70
Max Intermod Distortion (dBm)		-13		-13		-13		-36		-13		-13		-30		-13		-13		-13	
Max NF (dB)			20		20		20		20		20		20		20		20		20		20
Gain Flatn. (dB)											±2.0										

<sup>\*</sup> Factory set mean gain. May be field adjusted using software provided with unit.

# 1200 add-on RF parameters per service

1200 A	CDMA	1900	GSM	1900	TDMA	1900	UMTS			
	D	U	D	U	D	U	D	U		
Max Output Power per antenna port	1(composite)	20		21		21		18		
	2 carriers	18		18		18		14		
	4 carriers	13		15		15		11		
	8 carriers	10		12		12		8		
	12 carriers	8		10		10		6		
Mean Gain(dB)*		20	3	20	3	20	3	18	3	
Pin (dBM)*	0		1		1		0			
Input IP3 (dBm) AGC OFF Min			-7		-7		-7		-7	
Input IP3 (dBm) AGC ON Min			3		3		3		3	
SFDR (dB)*		66		64		69		66		
Max Interm		-13		-13		-13				
Nf (dB)		20		20		20		20		
Gain Flatne	±2.0									

<sup>\*\*</sup> SFDR for CDMA services is calculated in 100Kb/sec



## Supported Services

TDMA 800/1900 CDMA 800/1800/1900 GSM 900/1800/1900 iDEN 800, SMR 900, Paging 900 WCDMA

# Fiber Optic Specifications

Optical output power ≥1.0mW Max. Optical budget 3dB

Optical loss per

mated-pair connectors: 0.5dB (max)
Optical Connector SC/APC
Fiber type 9/125 SM
Wavelength 1310±10nm

Maximum distance between

Base Unit and Remote Cabinet 2Km

#### Power

Supply to Base Units, Remote Unit 2000, RIUs and MA 410/430: 20-48VDC Supply to 1200 add-on: 25-48VDC

Consumption:

- RC chassis 20W
- Base Unit 14W
- Remote Unit 2000 25W
- Add-on MA 1200 50W
- RIU 12W
- MA 410/430 10W

# MA 410/430 Remote Management

- Remote SNMP management from a single location
- Client/server management capability over TCP/IP network with enhanced monitoring and control capabilities
- Intuitive GUI that enables end-to-end fault sourcing from RIU to antennas
- GUI includes:
  - System status at a glance through multi-color tree with upward propagation of fault indications
  - Graphical view of system elements including LED status displays and auxiliary connections
  - Multi-color event monitoring display

### **RF** Connections

To RF source

(Base Unit and RIU): N-type Female, 50 ohm To antennas: N-type Female, 50 ohm Intermodule: SMA Female, 50 ohm

# Physical Specification

#### **Dimensions**

- Base Unit 48.26x4.44x29.97cm (19"x1Ux11.8")

- RC (H x W x D) 355x482.6x397mm

(13.97"x19"x15.63")

- Radio Interface Unit 48.26x13.32x29.97cm

(19"x3Ux11.8")

- MA 410/430 48.26×4.44×29.97cm

(19"x1Ux11.8")

#### Weight

- BU 2.82Kg (6.2lb)

- RC 2000 (chassis) 35 Kg four modules (77lbs)

- RIU (3 BTSC) 8.7Kg (19lb) - MA 410/430 2.6Kg (5.8lb)

## **Environmental Specifications**

Temperature

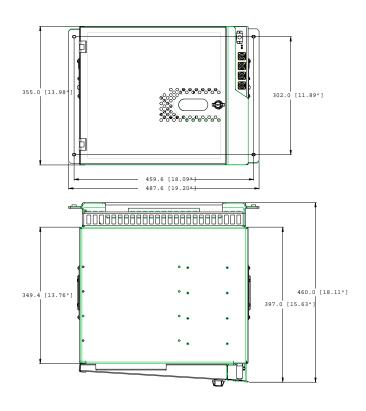
Operating 0°C to +50°C (32°F to 122°F) Storage -20°C to 85°C (-4°C to 185°C)

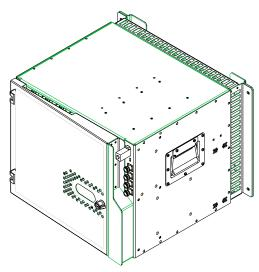
### Standards and Approvals

USA - FCC-47CFR, parts 2,15, 22, 24,90 Canada - IC

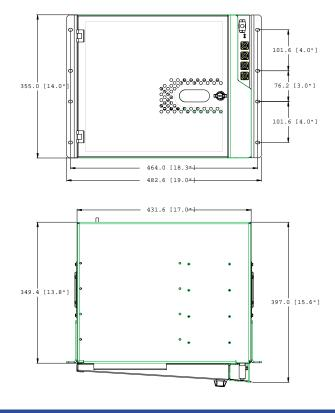



## **Wallmount Cabinet**





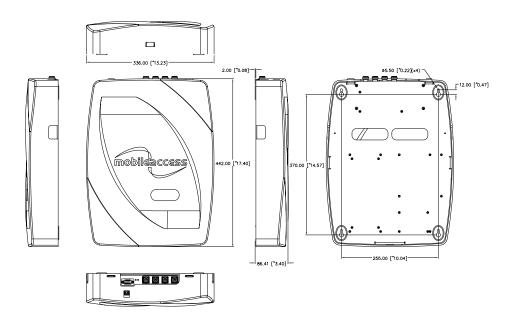
## **Rackmount Cabinet**







#### 2000 Lite



## **Ordering Information**

### MobileAccess 2000

### **Remote Cabinet**

2000-RC-RP - Remote Cabinet, remote powering 2000-RC-LP - Remote Cabinet, local powering

2000- MINI-ENC - MA 2000 Lite - supports up to 8 services

### Dual Band RF Modules, add-on ready

2000-IDEN-PCS - Dual Band iDEN/PCS 2000-CELL-PCS - Dual Band Cell/PCS 2000-GSM-DCS - Dual Band GSM/DCS

2000-IDEN-SMR - Dual Band iDEN/SMR-Paging

2000-CELL-DCS - Dual Band Cell/DCS

2000-CL-M-DCS - Dual Band Multi-Operator Cellular/DCS

2000-GSM-DCS - Dual Band GSM/DCS

2000-GSMO-DCS - Dual Band GSM Orange/DCS

## MobileAccess Universal Base Units (support 1000 RHUs, 1200 stand alone and add-on, and 2000 RUs)

**WB-B8U -** Wide BU supporting 8 RHUs, RUs **WB-B4U -** Wide BU supporting 8 RHUs, RUs

# MobileAccess 1200 RHUs

**1200-PCS-AO** - Add-on RHU - PCS service **1200-UMTS-AO** - Add-on RHU - UMTS service

#### Network Controllers

410 - Network Controller - Serial Interface (dial-up)430 - Network Controller - Ethernet/IP Interface



## Network Management System

NMS-SW-SERVER - GUI and server S/W package (one per site)
NMS-SW-MFEE - NMS annual S/W maintenance fee (per 430-CTLR)

### Power Supply

LPS-48V-40W - Local AC/DC Converter 40W LPS-48V-100W - Local AC/DC Converter 100W

RPS-200-N-48 - Non-redundant 200W 110/220V Wall Mount
RPS-500-R-48 - Redundant 500W 110/220V Chassis Mount
RPS-1000-R-48 - Redundant 1000W 110/220V Chassis Mount
RPS-14-50W-48 - Remote power supply,14 modules of 50W,48v
RPS-14-100W-48 - Remote power supply, 14 modules of 100W,48v

RPS-6M-220 - Remote power supply enclosure,6 Modules, 220v in-48VDC

RPS-600W-220 - Remote power supply module, 600W/48VDC,220vRPS-1200W-220 - Remote power supply module 1200W/48VDC,220v in

## Radio Interface Unit

RIU-IM - Radio- Interface Unit
RIU-BTSC-CELL - Cellular BTS Conditioner
RIU-BTSC-IDEN - iDEN BTS Conditioner
RIU-BTSC-PCS - PCS BTS Conditioner

RIU-BTSC-SMR - SMR Paging BTS Conditioner
RIU-BTSC-GSM - GSM 900MHz BTS Conditioner
RIU-BTSC-GSM-0 - GSM 900 (Orange) BTS Conditioner
RIU-BTSC-DCS - DCS 1800MHz BTS Conditioner
RIU-BTSC-UMTS - UMTS 2100MHz BTS Conditioner

### MobileAccess Networks

8391 Old Courthouse Road Suite 300 Vienna, Virginia 22182, USA

Tel: I-866-436-9266 (USA), +I 703-848-0200

Fax: +1 703-848-0280 www.mobileaccess.com