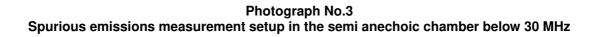


Photograph No.1 Mean output power, AGC threshold level, spurious emissions, occupied bandwidth measurement setup

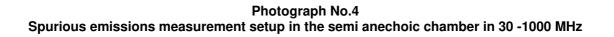




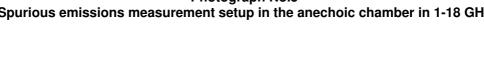
Photograph No.2 Out-of band spurious emissions measurement setup

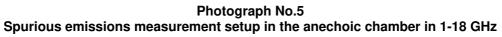
















Photograph No.6 Spurious emissions measurement setup in the anechoic chamber in 18-22 GHz



Photograph No.7 Spurious emissions measurement setup at the OATS in 1-18 GHz



Photograph No.8 Spurious emissions measurement setup at the OATS in 18-22 GHz