Test Setup Photographs for the Model No. / PMN: 92563363

FCC ID: OG3-UP001

IC: 10447A-UP001

1. Radiated Test Setup




Photo 1 Radiated Test Setup from 9 kHz to 30 MHz




Photo 2 Radiated Test Setup from 9 kHz to 30 MHz






Photo 3 Radiated Test Setup from 30 MHz to 1 GHz




Photo 4 Radiated Test Setup from 30 MHz to 1 GHz






Photo 5 Radiated Test Setup from 1 GHz to 18 GHz




Photo 6 Radiated Test Setup from 1 GHz to 18 GHz






Photo 7 Radiated Test Setup from 18 GHz to 25 GHz




Photo 8 Radiated Test Setup from 18 GHz to 25 GHz

2. Conducted Test Setup




Photo 9 Conducted Test Setup




Photo 10 Conducted Test Setup

FCC ID: OG3-UP001

IC: 10447A-UP001

3. AC Conducted Emissions




Photo 11 AC Conducted Test Setup




Photo 12 AC Conducted Test Setup

FCC ID: OG3-UP001

IC: 10447A-UP001