

Appendix B. Test Photos


FCC ID: O9C-WL548 Page No. : 1 of 14






1. Photographs of Conducted Emissions Test Configuration

For Ant. 5



FRONT VIEW



REAR VIEW

FCC ID: O9C-WL548 Page No. : 2 of 14







SIDE VIEW

FCC ID: O9C-WL548 Page No. : 3 of 14





2. Photographs of Radiated Emissions Test Configuration

 $9kHz\sim30MHz$



FRONT VIEW



REAR VIEW

FCC ID: O9C-WL548 Page No. : 4 of 14





Test Configuration: 30MHz~1GHz



FRONT VIEW



REAR VIEW

FCC ID: O9C-WL548 Page No. : 5 of 14







FRONT VIEW



REAR VIEW

FCC ID: O9C-WL548 Page No. : 6 of 14





Test Configuration: 30MHz~1GHz



FRONT VIEW



REAR VIEW


FCC ID: O9C-WL548 Page No. : 7 of 14







FRONT VIEW



REAR VIEW

FCC ID: O9C-WL548 Page No. : 8 of 14





Test Configuration: 30MHz~1GHz



FRONT VIEW



REAR VIEW


FCC ID: O9C-WL548 Page No. : 9 of 14







FRONT VIEW



REAR VIEW

FCC ID: O9C-WL548 Page No. : 10 of 14





For Ant. 5

Test Configuration: 30MHz~1GHz



FRONT VIEW



REAR VIEW

FCC ID: O9C-WL548 Page No. : 11 of 14







FRONT VIEW



REAR VIEW

FCC ID: O9C-WL548 Page No. : 12 of 14





Test Configuration: 30MHz~1GHz



FRONT VIEW



REAR VIEW

FCC ID: O9C-WL548 Page No. : 13 of 14







FRONT VIEW



REAR VIEW

FCC ID: O9C-WL548 Page No. : 14 of 14