FCC Part 15 Certification O7P-ISM4319F1 11-0263 April 11, 2012 Inventek Systems ISM4319-E, ISM4319-U, ISM4319-C

## **External and Antenna Photographs**




Figure 1- Radio Module - Rear View

FCC Part 15 Certification O7P-ISM4319F1 11-0263 April 11, 2012 Inventek Systems ISM4319-E, ISM4319-U, ISM4319-C




Figure 2- Radio Module with u.fl and Chip Antenna - Top View

FCC Part 15 Certification O7P-ISM4319F1 11-0263 April 11, 2012 Inventek Systems ISM4319-E, ISM4319-U, ISM4319-C




Figure 3- Dipole Antenna

FCC Part 15 Certification O7P-ISM4319F1 11-0263 April 11, 2012 Inventek Systems ISM4319-E, ISM4319-U, ISM4319-C




Figure 4- Radio Module with Trace Antenna - Top View



Figure 5. Enlarged Photo of Module Board