US Tech Test Report: FCC ID: IC:

Test Report Number: Issue date: Customer: Model:

FCC Part 15/IC RSS Certification O7P-14585 10147A-14585 18-0392 October 28, 2019 Inventek Systems ISM14585

Test Configuration Photographs



Figure 1. Radiated Emissions Test Configuration (above 1 GHz), Close-Up



Figure 2. Radiated Emissions Test Configuration (Below 30 MHz)




Figure 3. Radiated Emissions Test Configuration (30-200 MHz)




Figure 4. Radiated Emissions Test Configuration (200 MHz to 1 GHz)

Model:




Figure 5. Radiated Emissions Test Configuration (Above 1 GHz)




Figure 6. Power Line Conducted Emissions