

Annex B

CTC advanced

This test report annex is electronically signed and valid without handwriting signature. For verification of the electronic signatures, the public keys can be requested at the testing laboratory.

Test report annex authorized:

David Lang Lab Manager Radio Communications & EMC




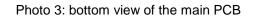
Internal photos of the EUT

Photo 1: summary of the test arrangement board



Photo 2: top view of the main PCB





CTC | advanced

member of RWTÜV group



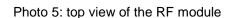


Photo 4: top view of the main PCB without RF module





CTC | advanced

member of RWTÜV group




Photo 6: bottom view of the RF module






Photo 7: top view of the symmetrical RFID-antenna




Photo 8: bottom view of the symmetrical RFID-antenna






Photo 9: top view of the disassembled wifi PCB-antenna





Photo 10: bottom view of the disassembled wifi PCB-antenna



Test report no.: 1-4406/17-02-01_AnnexB





Photo 11: serial number of the disassembled wifi PCB-antenna



Document history

Version	Applied changes	Date of release
	Initial release	2017-08-22