



Exhibit 2/B

Nurit 3010 ARDIS

DataTAC
Point of Sale Device

Lipman USA

FCC ID: O2SNURIT3010A Spurious Measurement Report

(With Test Setup Photographs)



Assessment of Compliance

for

Measurement of Field Strength of Spurious Radiation in Accordance with the FCC Rules & Regulations Part 2.1053

Point of Sale Device Research In Motion ARDIS Modem Nurit 3010 ARDIS

Lipman USA, Inc.



August 2000

LPMB-NURIT3010-CDPD-3515

51 Spectrum Way Nepean ON K2R 1E6 Tel: (613) 820-2730 Fax: (613) 820-4161

email: info@aprel.com



Engineering Report

Subject:

Measurement of Field Strength of Spurious

Radiation in accordance with the

FCC Rules & Regulations Part 2.1053

FCC ID:

O2SNURIT3010A

Equipment:

Point of Sale Device

Model:

Nurit 3010 ARDIS

Client:

Lipman USA, Inc.

50 Gordon Drive Syosset, NY 11791

U.S.A.

Project #:

LPMB-NURIT3010-3515

Prepared By:

APREL Laboratories,

Regulatory Compliance Division

Approved by:

Jay Sarkar/

Technical Director, Standards & Certification

Released by:

Dr. Jack J. Wojcik, P.Eng.

Date Woir

NACE OF OR

.

TEL 16 | 3) 820-2730 PAX (6 | 3) 820-4 | 6 | EMAIL INFO@APREL CON

"SOLUTIONS FOR THE WIRELESS FUTURE"



Consulting - Research - Training - Certification Testing Since 1981

FCC ID: O2SNURIT3010A
Applicant: Lipman USA, Inc.
Equipment: Point of Sale Device
Model: Nurit 3010 ARDIS

Standard: FCC Rules and Regulations Part 2.1053

ENGINEERING SUMMARY

This report contains the results of Field Strength of Spurious Radiation measurement performed on a LIPMAN Point of Sale Device operating with a built-in Research in Motion ARDIS radio transmitter. The measurements were carried out in accordance with the FCC Rules and Regulations Part 2.1053. The product was evaluated for spurious when it was set at the maximum power level.

(The results presented in this report relate only to the sample tested.)



Summary of the Results

| Test Description | Page | Test Set-up | Results |
|---|------|-------------|---------|
| | No. | Figure No. | Summary |
| Field Strength of Spurious Radiation Ref. Paragraph 2.1053 | 8 | 1 | Passed |



INTRODUCTION

General

This report describes the results of the Field Strength of Spurious Radiation measurement conducted on a Lipman USA Point of Sale Device model Nurit 3010 Ardis operating with a built-in Research in Motion ARDIS radio transmitter, .

Test Facility

The tests were performed for Lipman USA, Inc. by APREL Laboratories at APREL's EMI facility located in Nepean, Ontario, Canada. The laboratory operates an (3m and 10m) Open Area Test Site (OATS). The measurement facility is calibrated in accordance with ANSI C63.4-1992.

A description of the measurement facility in accordance with the radiated and AC line conducted test site criteria per ANSI C63.4-1992 is on file with the Federal Communications Commission and is in compliance with the requirements of Section 2.948 of the Commissions rules and regulations.

APREL's registration number is 90416

APREL is accredited by Standard Council of Canada, under PALCAN program (ISO Guide 25). APREL is also accredited by Industry Canada (formerly DOC) and recognised by the Federal Communications Commissions (FCC).

Standard

The evaluation and analysis were conducted in accordance with FCC Rules and Regulations Parts 2.1053 and the appropriate limits.

Test Equipment

The test equipment used during the evaluation is listed in Appendix A with calibration due dates.

Environmental Conditions

Measurements were conducted in open area test site.

- Temperature: $24 \, ^{\circ}\text{C} \pm 2$ - Relative Humidity: $30 - 50 \, \%$



Consulting - Research - Training - Certification Testing Since 1981

- Air Pressure: $101 \text{ kPa} \pm 3$

FCC SUBMISSION INFORMATION

FCC ID: O2SNURIT3010A

Equipment: Point of Sale Device

Model: Nurit 3010 ARDIS

For: Certification

Applicant: Lipman USA, Inc.

50 Gordon Drive Syosset, NY 11791

U.S.A.

Manufacturer: Lipman USA, Inc.

50 Gordon Drive Syosset, NY 11791

U.S.A.

Evaluated by: APREL Laboratories

51 Spectrum Way Nepean, Ontario Canada K2R 1E6



TEST RESULTS

FOR

Field Strength of Spurious Radiation Of Point of Sale Device Nurit 3010 ARDIS

Lipman USA, Inc.



Test: Field Strength of Spurious Radiation

Ref: FCC Parts 2.1046 and 90.210

Criteria: Emission Mask G:

The permitted maximum level of spurious emission is $43 + 10 \log (P) dB$ below the unmodulated carrier power of the transmitter (P). This was calculated

to be $84.6 \text{ dB}\mu\text{V/m}$ at 3 meters.

Set-up: See Figure 1.a

Conditions: Voltage Supply: 7.4/8.4 DC Battery

Equipment: See Appendix A.

Procedure: The final measurements were taken at APREL Laboratory's open area test site (OATS)

measurement facility. This open area test site is calibrated to ANSI C63.4 document and a description of the measurement facility is on file with the Federal Communications Commission and is in compliance with the requirements of Section 2.948 of the

Commissions rules and regulations. (FCC Registration No.:90416).

The **Point of Sales Terminal** was configured to operate at maximum power with appropriate modulation. Special software was employed in order that the transmitter was processing data in a normal manner.

Prior to final measurement in the OATS, preliminary radiated spurious emissions were scanned in a shielded enclosure at a distance of 1 m using biconical, log-periodic and horn antennas in order to determine the characteristic frequencies of the field strength of spurious emissions. Based on this information, measurements were performed in the OATS at these characteristic frequencies using calibrated antennas.

All field strength measurements were made with a spectrum analyser and the appropriate calibrated antenna for the frequency range from 9 kHz up to 10th harmonics of the transmit frequency (see equipment list for the calibrated antenna used). **The Power of the carrier frequency was also measured in the OATS.**



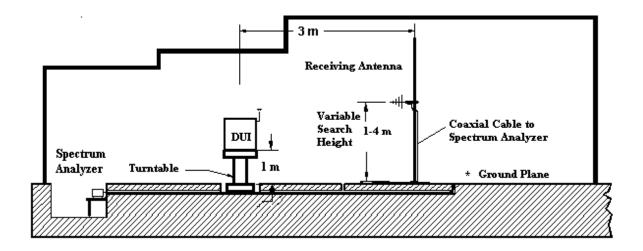


Figure 1.a Test set up for the Field Strength of Spurious Radiation Measurement in OATS (Not to scale)



Fig. 1.b APREL's OATS (Open Area Test Site)



The equipment under test was placed on a turntable positioned 3 meters away from the calibrated receiving antenna, which in turn was connected to the spectrum analyzer. For each identified frequency, the received signal was maximized by the positioning of the turntable and the height of the antenna. The process was repeated for both horizontal and vertical polarisation.

Information submitted includes the relative radiated power of each spurious emissions with reference to the calculated $84.6~dB\mu V/m$ limit per 90.210 assuming all emissions are radiated from half-wave dipole antenna.

Measurements given in the spurious emissions test result tables contain: analyzer reading, correction factor, and final reading. The final field strength level are derived from the analyzer measurement and the correction factor (antenna factor and cable loss) as shown in the following example:

Sample Calculation

A. Spectrum analyzer reading

At 1630.00 MHz, a spurious level of 29.2 dBµV @ 3 meters is measured.

B. Correction factor (antenna factor and cable loss)

Cable loss: 0.5 dB

Antenna Factor: 33.5 dB

Total Correction Factor: 0.5 + 33.5 = 34.0 dB/m

C. Final reading (Field Strength of spurious emission):

C = A + B

 $C = 29.2 \text{ dB}\mu\text{V} + 34.0 \text{ dB}$

 $C = 63.2 \text{ dB}\mu\text{V/m}$ @ 3 meters

D. The criteria level.

The field intensity, which would be produced by the transmitter carrier operating into a half-wave dipole antenna (gain of 1.64), at a distance of 3 m, was calculated using the following formula:

Field Strength of unmodulated carrier (dB μ V/m) = 10 log₁₀ (PtG/4 π r 2) + 146 dB



Pt is transmitter carrier power, unmodulated G is gain, 1.64 R is distance, 3 meters

Criteria (reference) level at 3 meters from 2.399 Watt (ERP) into half-wave dipole antenna is $84.6~dB\mu V/m$.

E = Margin (spurious emission below the reference level)

E = D - C

 $E = 84.6 \ dB\mu V/m - 63.2 \ dB\mu V/m$

 $E=21.4\;dB\mu V/m$

Results: Passed . See Tables 1 and 2



Table 1

Field Strength of Spurious Radiation Transmitter Frequency: 815.00 MHz

Antenna Polarization: Vertical

Resolution Bandwidth: 10 kHz (below 1 GHz) 100 kHz (above 1 GHz)

| Frequency (MHz) | Measured Level (dBµV) | Correction Factor (dB/m) | Field Strength (dBµV/m) "C" | Criteria Level (dBµV/m) "D" | Margin (dB) |
|-------------------------------------|-----------------------------|--------------------------------|--------------------------------------|--------------------------------------|----------------|
| 815.00 Carrier | 102.2 | 29.8 | 132.0 | - | - |
| 1630.00 2 nd harmonic | 29.2 | 34.0 | 63.2 | 84.6 | 21.4 |
| 2445.00 3 rd harmonic | 21.2 | 38.9 | 60.1 | 84.6 | 24.5 |

Test performed by: Kuleba Fourse Date: Aug 29, loso



Table 2

Field Strength of Spurious Radiation Transmitter Frequency: 815.00 MHz Antenna Polarization: Horizontal

> Resolution Bandwidth: 10 kHz (below 1 GHz) 100 kHz (above 1 GHz)

| Frequency (MHz) | Measured Level (dBμV) "A" | Correction Factor (dB/m) | Field Strength (dBµV/m) | Criteria Level (dBµV/m) "D" | Margin (dB) "E" |
|-------------------------------------|------------------------------------|--------------------------------|-------------------------------|--------------------------------------|-----------------------|
| 815.00 Carrier | 97.4 | 29.8 | 127.2 | - | - |
| 1630.00 2 nd harmonic | 21.2 | 34.0 | 55.2 | 84.6 | 29.4 |
| 2445.00 3 rd harmonic | 21.3 | 38.9 | 60.2 | 84.6 | 24.4 |

Test performed by: Kn Cla Pourer



APPENDIX A List of Test Equipment



List of Equipment

| Description | Range | Manufacturer | Model # | APREL Asset # | Cal. Due Date |
|-------------------------------|---------------------|--------------|--------------|------------------|-------------------|
| Spectrum Analyzer | 9 kHz - 3 GHz | Anritsu | MS2661C | 301330 | Dec 10, 2000 |
| Spectrum Analyzer | 9 kHz - 30 GHz | Anritsu | MS2667C | 301436 | Nov 3, 2000 |
| Biconical Antenna | 20 MHz - 200 MHz | Eaton | 94455-1 | 100890 | July 21, 2001 |
| Log - Periodic Antenna | 200 MHz -1.0 GHz | Eaton | ALP-1 | 100761 | July 21, 2001 |
| Horn Antenna | 1 – 18 GHz | APREL Inc. | AA – 118 | 100553 | March 12, 2001 |
| Anechoic Shielded Room | 10 kHz - 10 GHz | APREL Inc. | _ | 301329 | N/A |
| OATS | 30 MHz – 1 GHz | APREL Inc. | 3 m & 10 m | N/A | N/A |
| Mast with the Controller | 1 m – 4 m | EMCO | 1051 – 12 | 100507 | N/A |
| Turntable with the Controller | 0° - 360° | EMCO | 1060 – 1.241 | 100506 | N/A |
| Notch Filter | DC - 6 GHz | APREL Inc. | NFLT-835 | 301470 | CBT |
| Attenuator | 20 dB | APREL Inc. | 4779-20 | 301370 | May 18, 2001 |
| Amplifier (LNA) | 30-1000 MHz | APREL Inc. | APRLNA-001 | 301415 | June 20,2001 |




APPENDIX B PHOTOGRAPHS






Lipman USA Point of Sale Device Nurit 3010 ARDIS





Spurious Measurements in OATS (frequency range: 30 MHz – 200 MHz)





Spurious Measurements in OATS (frequency range: 200 MHz – 1 GHz)





Exhibit 2/B

Nurit 3010 ARDIS

DataTAC
Point of Sale Device

Lipman USA

FCC ID: O2SNURIT3010A Spurious Measurement Report

(With Test Setup Photographs)





Spurious Measurements in OATS (for frequencies above 1 GHz)