
EXHIBIT 3: Radiated Emissions Test Configuration Photographs Sector Antenna




File: R38142 Appendix Page 3 of 15

EXHIBIT 3: Radiated Emissions Test Configuration Photographs Panel Antenna




File: R38142 Appendix Page 4 of 15

EXHIBIT 3: Radiated Emissions Test Configuration Photographs Omni Antenna



File: R38142 Appendix Page 5 of 15

EXHIBIT 4: Conducted Emissions Test Configuration Photographs System Without Amplifier




File: R38142 Appendix Page 6 of 15

EXHIBIT 4: Conducted Emissions Test Configuration Photographs System Without Amplifier



File: R38142 Appendix Page 7 of 15

EXHIBIT 4: Conducted Emissions Test Configuration Photographs System With Amplifier



File: R38142 Appendix Page 8 of 15

EXHIBIT 4: Conducted Emissions Test Configuration Photographs System With Amplifier



File: R38142 Appendix Page 9 of 15