


PHOTOGRAPHS OF THE TEST CONFIGURATION

CONDUCTED EMISSION TEST







Reference No.: BEMI-WTW-P21070045-TSup Page No. 1 / 3










Reference No.: BEMI-WTW-P21070045-TSup Page No. 2 / 3



RADIATED EMISSION TEST (Above 1GHz)





Reference No.: BEMI-WTW-P21070045-TSup Page No. 3 / 3