



PHOTOGRAPHS OF THE TEST CONFIGURATION

CONDUCTED EMISSION TEST – Mode A (Powered from Adapter with Leather Sheath)






Reference No.: RFBEMI-WTW-P21080520 Page No. 1 / 4



CONDUCTED EMISSION TEST-Mode B (Powered from Notebook with Leather Sheath)





Reference No.: RFBEMI-WTW-P21080520 Page No. 2 / 4



RADIATED EMISSION TEST-Mode A (Powered from Adapter with Leather Sheath)

<Frequency Range below 1GHz>






Reference No.: RFBEMI-WTW-P21080520 Page No. 3 / 4



RADIATED EMISSION TEST-Mode A (Powered from Adapter with Leather Sheath) Frequency Range above 1GHz>





Reference No.: RFBEMI-WTW-P21080520 Page No. 4 / 4