

SAR Test Setup Photographs

Right Head Setup




Figure 1. Right Head SAR Test Setup (Cheek)


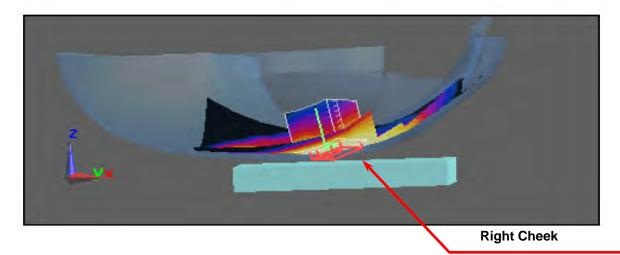


Figure 2. Right Head SAR Test Setup (Tilted)



Report Number: 1008FS12 Page 1 of 3



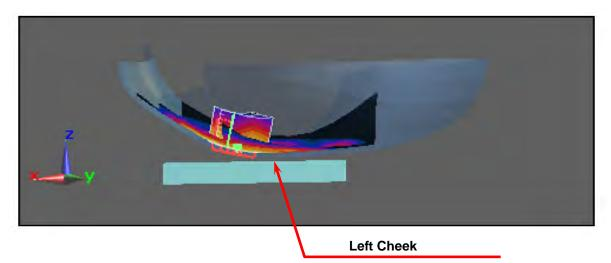
Left Head Setup



Figure 3. Left Head SAR Test Setup (Cheek)



Figure 4. Left Head SAR Test Setup (Tilted)



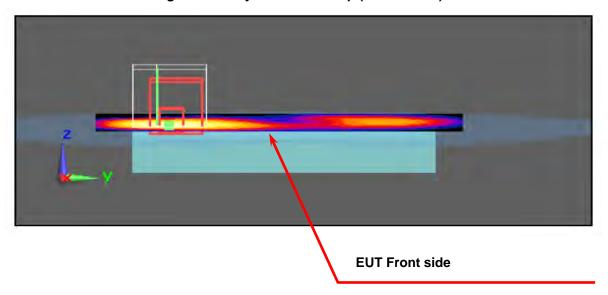
Report Number: 1008FS12 Page 2 of 3



Body Setup (15 mm separation to phantom)



Figure 5. Body SAR Test Setup (Flat Section)



Report Number: 1008FS12 Page 3 of 3