


## SAR Test Setup Photographs

## **Right Head Setup**



Figure 1. Right Head SAR Test Setup (Cheek)

Figure 2. Right Head SAR Test Setup (Tilted)



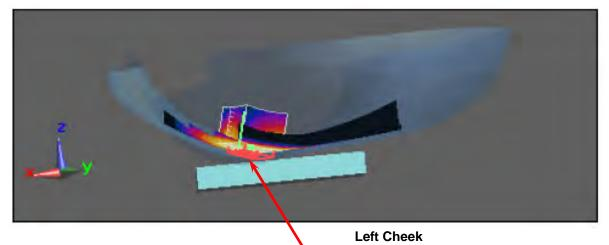
## **Left Head Setup**



Figure 3. Left Head SAR Test Setup (Cheek)



Figure 4. Left Head SAR Test Setup (Tilted)





## **Body Setup (15 mm separation to phantom)**




Figure 5. Body SAR Test Setup (Flat Section)

