

Appendix D - Product Photo



©2007 SPORTON International Inc. SAR Testing Lab This report shall not be reproduced except in full, without the written approval of Sporton.








Appendix E - Test Setup Photo




Right Cheek with EUT Open




Right Tilted with EUT Open






Left Cheek with EUT Open




Left Tilted with EUT Open






Right Cheek with EUT Close




Right Tilted with EUT Close






Left Cheek with EUT Close




Left Tilted with EUT Close





Keypad Up with 1.5cm Gap



Keypad Down with 1.5cm Gap