10.PHOTOGRAPHS


10.1.Photos of Conducted Disturbance Measurement

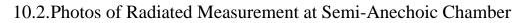



FRONT VIEW OF CONDUCTED MEASUREMENT



BACK VIEW OF CONDUCTED MEASUREMENT



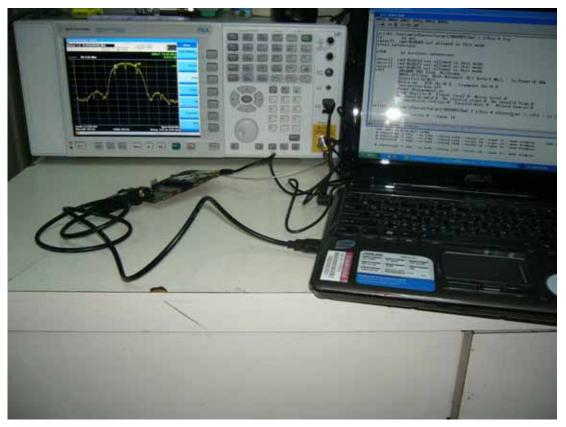




10.2.1.Frequency Below 1GHz

10.2.2. Frequency Above 1GHz





10.3.Photo of Section RF Conducted Measurement

10.4.Photo of Maximum Peak Output Power Measurement

