

PHOTOGRAPHS OF THE TEST CONFIGURATION

CONDUCTED EMISSION TEST


(For Bluetooth)




CONDUCTED EMISSION TEST
(For WLAN 2.4GHz)



RADIATED EMISSION TEST
(For WLAN 2.4GHz)



RADIATED EMISSION TEST (For Bluetooth)







A D T

(WWAN)



(PART 22)

RADIATED EMISSION TEST

(GSM/EDGE/WCDMA)




RADIATED EMISSION TEST (LTE)







A D T

ERP POWER TEST



(PART 24)



RADIATED EMISSION TEST
(GSM/EDGE/WCDMA)





A D T



RADIATED EMISSION TEST (LTE)





A D T


EIRP POWER TEST
(GSM/EDGE/WCDMA)







A D T

EIRP POWER TEST (LTE)





(PART 27)
RADIATED EMISSION TEST
(WCDMA/LTE BAND 4/LTE BAND 17)





A D T



RADIATED EMISSION TEST (LTE BAND 7)





A D T

ERP / EIRP POWER TEST
(LTE BAND 17 / LTE BAND 7)





A D T

EIRP POWER TEST
(WCDMA / LTE BAND 4)

