

PHOTOGRAPHS OF THE TEST CONFIGURATION

CONDUCTED EMISSION TEST

(For Bluetooth)







CONDUCTED EMISSION TEST

(For WLAN 2.4GHz)









RADIATED EMISSION TEST

(For WLAN 2.4GHz)









RADIATED EMISSION TEST

(For Bluetooth)








(WWAN)

(PART 22)

RADIATED EMISSION TEST


(MODE A)









RADIATED EMISSION TEST (MODE B)








ERP POWER TEST








(PART 24)


RADIATED EMISSION TEST (MODE A)









RADIATED EMISSION TEST (MODE B)









EIRP POWER TEST (MODE A) (CDMA)









EIRP POWER TEST (MODE A) (LTE)








EIRP POWER TEST (MODE B)









(PART 27)








EIRP POWER TEST








(PART 90)

RADIATED EMISSION TEST (MODE A)


(CDMA)








RADIATED EMISSION TEST (MODE A) (CDMA)








RADIATED EMISSION TEST (MODE B)







ERP POWER TEST

