1365 Adams Court Menlo Park, CA 94025

Date of Test: September 11-12, 2000

Acer NeWeb Corporation, Model No. WarpLink 2412 FCC ID:NKRNWARPLINKA

.2 6 dB RF Bandwidth, FCC Rule 15.247(a)(2):

Requirements

The minimum 6 dB bandwidth shall be at least 500 kHz

Procedure

The antenna port of the EUT was connected to the input of a spectrum analyzer. Analyzer RES BW was set to 100 kHz. For each RF output channel investigated, the spectrum analyzer center frequency was set to the channel carrier. A PEAK output reading was taken, a DISPLAY line was drawn 6 dB lower than EAK level. The 6 dB bandwidth was determined from where the channel output spectrum intersected the display line.

Test Result

Frequency (MHz)	Min. 6 dB Bandwidth (MHz)
2427	10.1

Refer to the following plots for 6 dB RF bandwidth:

Plot 4.2.a: Low Channel 6 dB RF Bandwidth

Plot 4.2.b: Middle Channel 6 dB RF Bandwidth

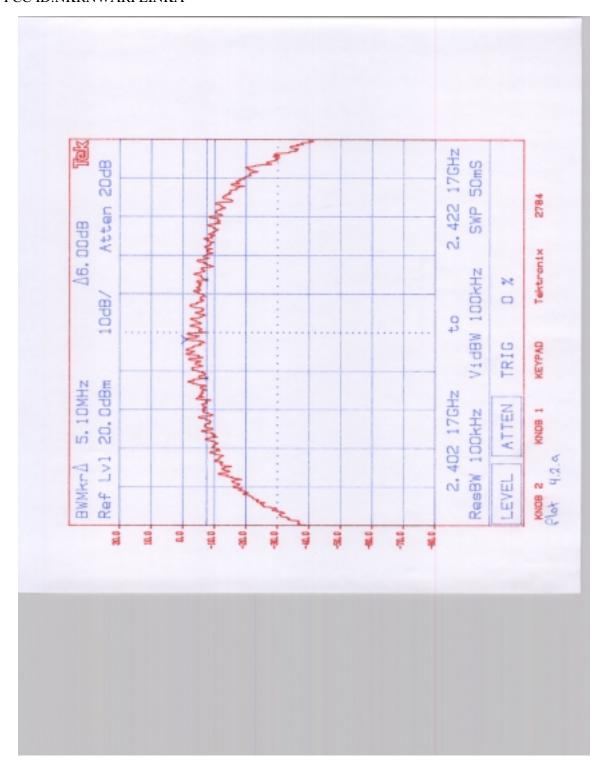
Plot 4.2.c: High Channel 6 dB RF Bandwidth

Note: The bandwidth is 10.1MHz for all data rates: 1, 2, 5.5, 11Mbps. Since the chip rate is the same for all data rate operations. This chip rate is combined with coding, I_Q_modulation, and spreading scheme.



Acer NeWeb Corporation, Model No. WarpLink 2412 FCC ID:NKRNWARPLINKA

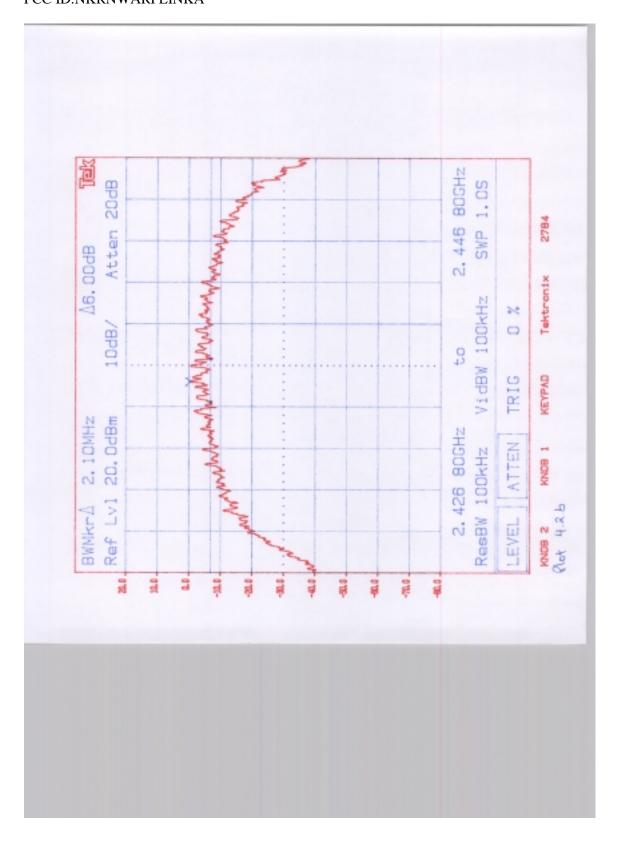
Date of Test: September 11-12, 2000





Acer NeWeb Corporation, Model No. WarpLink 2412 FCC ID:NKRNWARPLINKA

Date of Test: September 11-12, 2000

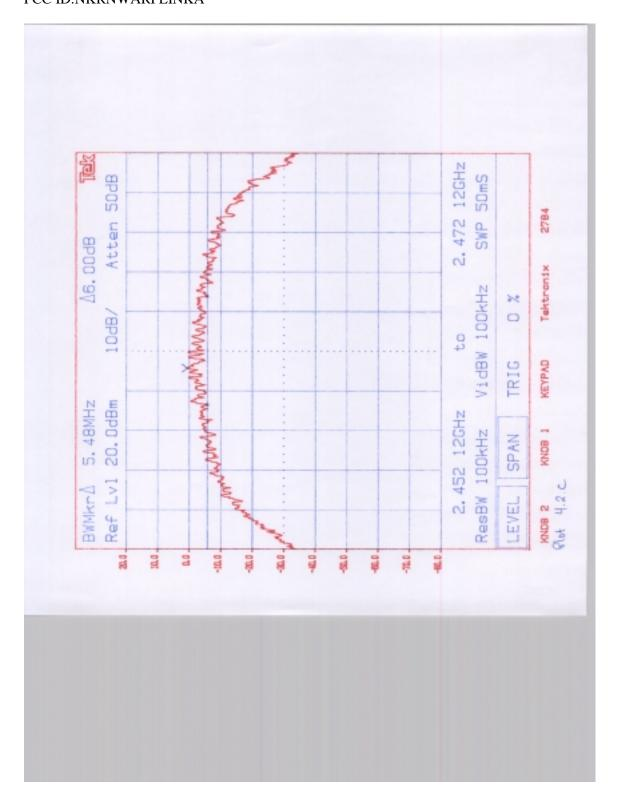


File: 20244302.doc Version 1.0 3



Acer NeWeb Corporation, Model No. WarpLink 2412 FCC ID:NKRNWARPLINKA

Date of Test: September 11-12, 2000



File: 20244302.doc Version 1.0 4