

## Appendix B. Test Photos


FCC ID: NKRUPAST405 Page No. : B1 of B10






## 1. Photographs of Radiated Emissions Test Configuration

9kHz~30MHz



**FRONT VIEW** 



**REAR VIEW** 


FCC ID: NKRUPAST405 Page No. : B2 of B10





 $30MHz\sim1GHz$ 

Mode 1: Antenna without bundle of cable / Ant.1



**FRONT VIEW** 




**REAR VIEW** 

FCC ID: NKRUPAST405 Page No. : B3 of B10





Mode 2: Antenna with bundle of cable / Ant.1






**REAR VIEW** 

FCC ID: NKRUPAST405 Page No. : B4 of B10





Mode 3: Antenna without bundle of cable / Ant. 1 + Ant.2






**REAR VIEW** 

FCC ID: NKRUPAST405 Page No. : B5 of B10





Mode 4: Antenna with bundle of cable / Ant. 1 + Ant.2





**REAR VIEW** 


FCC ID: NKRUPAST405 Page No. : B6 of B10





88~108MHz

Mode 1: Antenna without bundle of cable / Ant.1



**FRONT VIEW** 




**REAR VIEW** 

FCC ID: NKRUPAST405 Page No. : B7 of B10





Mode 2: Antenna with bundle of cable / Ant.1






**REAR VIEW** 

FCC ID: NKRUPAST405 Page No. : B8 of B10





Mode 3: Antenna without bundle of cable / Ant. 1 + Ant.2






**REAR VIEW** 

FCC ID: NKRUPAST405 Page No. : B9 of B10





Mode 4: Antenna with bundle of cable / Ant. 1 + Ant.22





**REAR VIEW** 

FCC ID: NKRUPAST405 Page No. : B10 of B10