

Content

- General Info
- Test Setup
 - Diagram
 - Equipment
 - Procedure
- Test Result
 - Summary
 - WiFi 2G
 - WiFi 5G Low
 - WiFi 5G High
 - Isolation among Radio



General Info

■ Antenna Information:

- Brand: WNC

- Antenna Type: Wi-Fi Antenna is Dipole. BT Antenna is PCB Antenna

- Test Date and Member

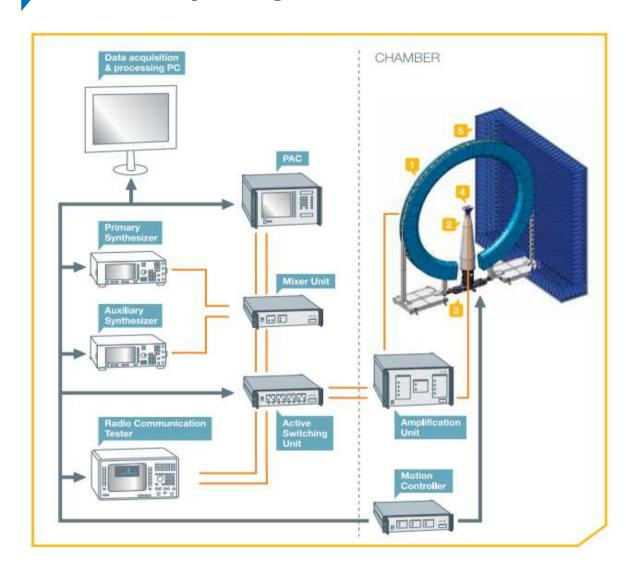
Date: 2022/ 08/ 23

Member: Chikang Su



3

Test Setup Diagram



SG 64 uses analog RF signal generators to emit EM waves from the probe array to the antenna under test (AUT) or vice versa.

It uses the NPAC as an RF receiver for antenna measurements. The NPAC also drives the electronic scanning of the probe array.

The NPAC includes the fastest and most accurate sources and receivers on the market.





Device	Type/Model	Serial#	Manufacturer	Calibrated Date	Calibrated Until
SG64 Chamber	Standard	SG64	MVG	2022/03/30	2023/03/30
Turn Table	Customization	-	Machinery Dept.	2022/03/30	2023/03/30
New Probe Array Controller	N/A	1102341-4535	MVG	2022/03/30	2023/03/30
Power Supply Unit	N/A	1103211-13204	MVG	2022/03/30	2023/03/30
Activve Switching Unit	N/A	1102347-7214	MVG	2022/03/30	2023/03/30
TX Amplification Unit	N/A	1102527-5909	MVG	2022/03/30	2023/03/30
RX Amplification Unit	N/A	1102536-3823	MVG	2022/03/30	2023/03/30
Transfer Swittching Unit	N/A	1102183-3351	MVG	2022/03/30	2023/03/30
Mixer Unit	N/A	1102545-7208	MVG	2022/03/30	2023/03/30
Power And Control Unit	N/A	1102706-7209	MVG	2022/03/30	2023/03/30
Antenna Probe	DP 400-6000	-	MVG	2022/03/30	2023/03/30
Cable 13.7m - 400MHz to 18GHz	SS402	00100A1F5A1XXS	Woken	2022/03/30	2023/03/30
Temperature & Humidity Meter	HTC-01	-	Metravi	2022/03/30	2023/03/30

Note:


1. There are 63 set ANT probes in WNC's SG64 Chamber.



Test Setup and Procedure




- Place the device at the center of the chamber.
- Connect the antenna cable to RF cable of the chamber
- Run Satimo test SW (NPAC Spherical Measurement,
 v1.5.4 (GIT-E6965664))
- Get 3D data in 2.8125 degree step from phi 0°~360°and theta -90°~ +90°, including efficiency, peak gain, 2D & 3D radiation pattern.
- This is far field test for XLE Wi-Fi antenna verification.
- This is passive measurement, which means the device is off and not in any operating mode.







Frequency combination		Return Loss	Efficiency	Peak Gain (dBi)	Composite Gain (Correlated)	Isolation (within radio)	Isolation (among radio)
2G ANT	2.4~2.5GHz	> 10dB	58%	< 4.0	<5.1dBi	> 18dB	
5GL ANT	5.15~5.35GHz	> 10dB	63%	< 4.7	<5.3dBi	> 28dB	WiFi5GL to WiFi5GH:
5GH ANT	5.47~5.85GHZ	> 10dB	64%	< 5.0	<7.2dBi	> 25dB	>25dB @ 5.15-5.85GHz
BLE ANT	2.4~2.5GHz	>8dB	51%	<4.1	-	+	



Antenna	2G1	2G2	5GH1	5GH2	5GH3	5GH4	5GL1	5GL2	BLE
Peak Gain (dBi)	3.2	4.0	4.8	5.0	4.5	4.9	4.7	4.6	4.1
Chain	2G Ch.1	2G Ch.0	5GH Ch.3	5GH Ch.2	5GH Ch.1	5GH Ch.0	5GL Ch.1	5GL Ch.0	

7

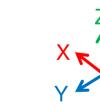


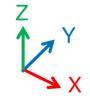
Wi-Fi 2G











Return Loss

above 10dB on 2.4GHz

Isolation

- above 18dB on 2.4GHz

Average Efficiency

~58% on 2.4GHz

Peak Gain

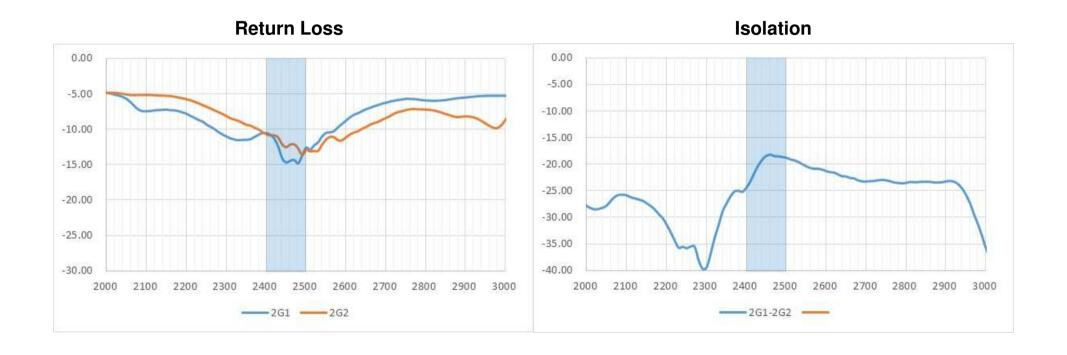
4.0dBi on 2.4GHz



Note

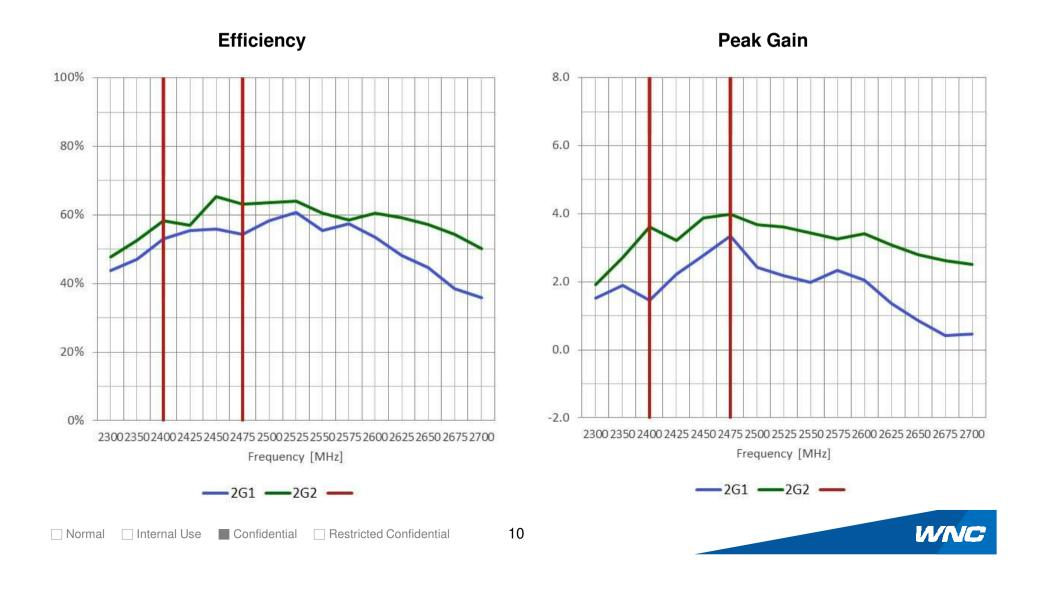
The polarization of 2G1 ANT and 2G2 ANT is orthogonal to each other.

S Parameters for Wi-Fi 2G Antennas

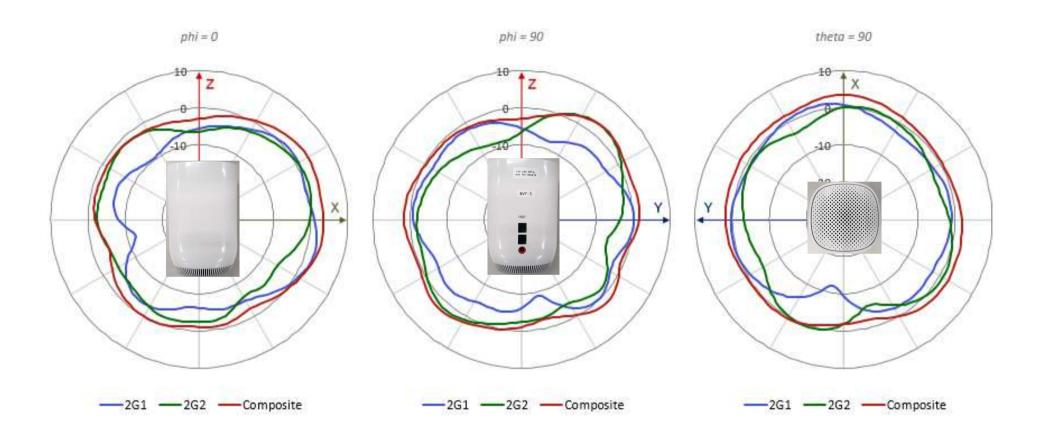




Efficiency and Peak Gain for Wi-Fi 2G Antennas

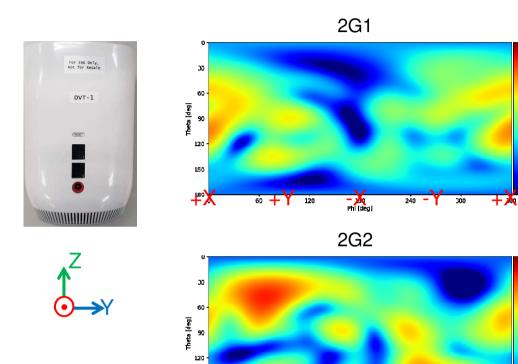


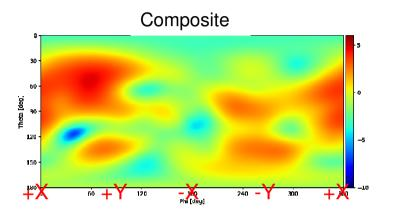
Radiation Pattern for Wi-Fi 2G Antennas





Heat Map for Wi-Fi 2G Antennas







– 200 Phi [deg]

Wi-Fi 5GL

















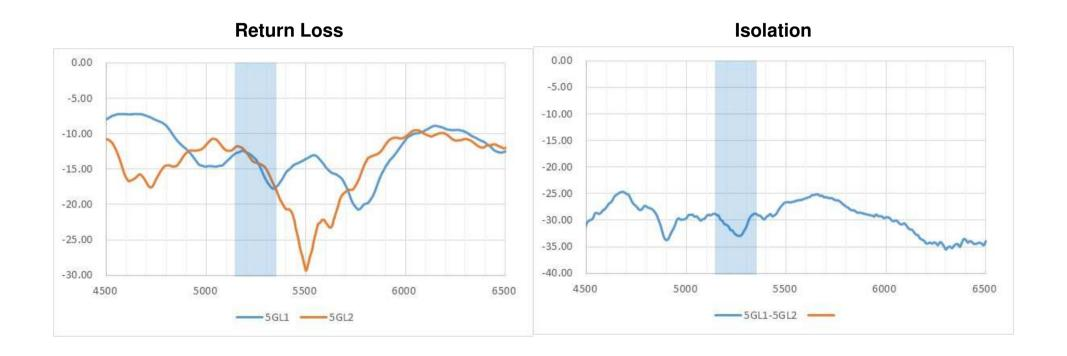
Return Loss

above 10dB on 5GHz

Isolation

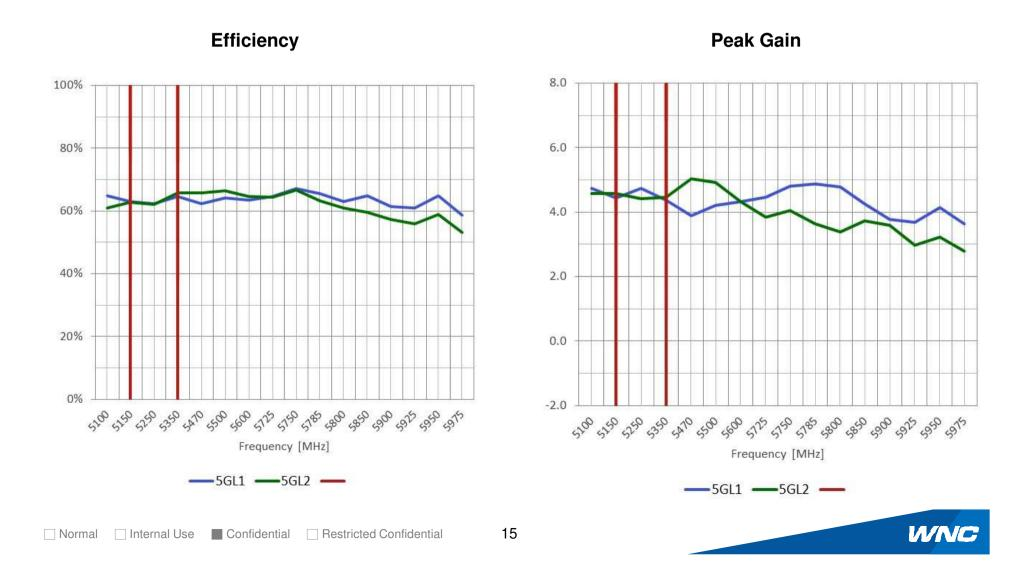
- above 28dB on 5GHz
- **Average Efficiency**
 - ~63% on 5GHz
- **Peak Gain**
 - 4.7dBi on 5GHz

S Parameters for Wi-Fi 5GL Antennas

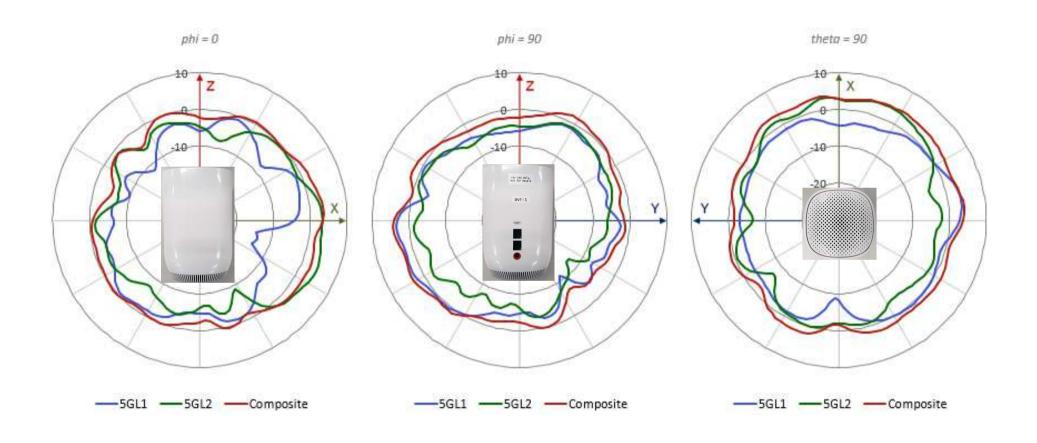




Efficiency and Peak Gain for Wi-Fi 5GL Antennas

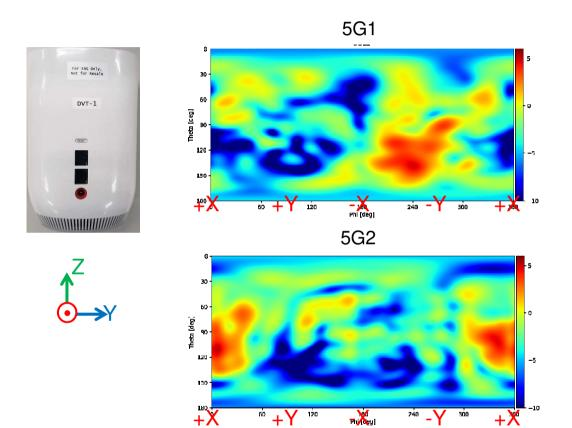


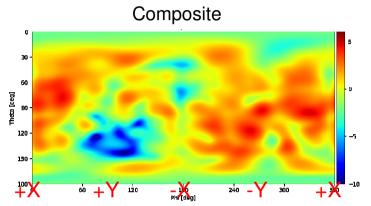
Radiation Pattern for Wi-Fi 5GL Antennas





Heat Map for Wi-Fi 5GL Antennas







Wi-Fi 5GH












above 10dB on 5GHz

Isolation

- above 25dB on 5GHz
- **Average Efficiency**
 - ~64% on 5GHz
- **Peak Gain**
 - 5.0dBi on 5GHz







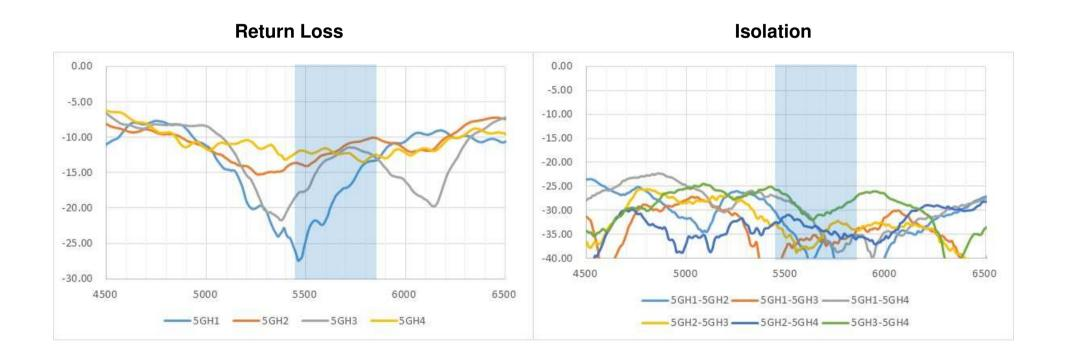


Note

The polarization of 5GH1 ANT and 2GH2 ANT is orthogonal to each other.

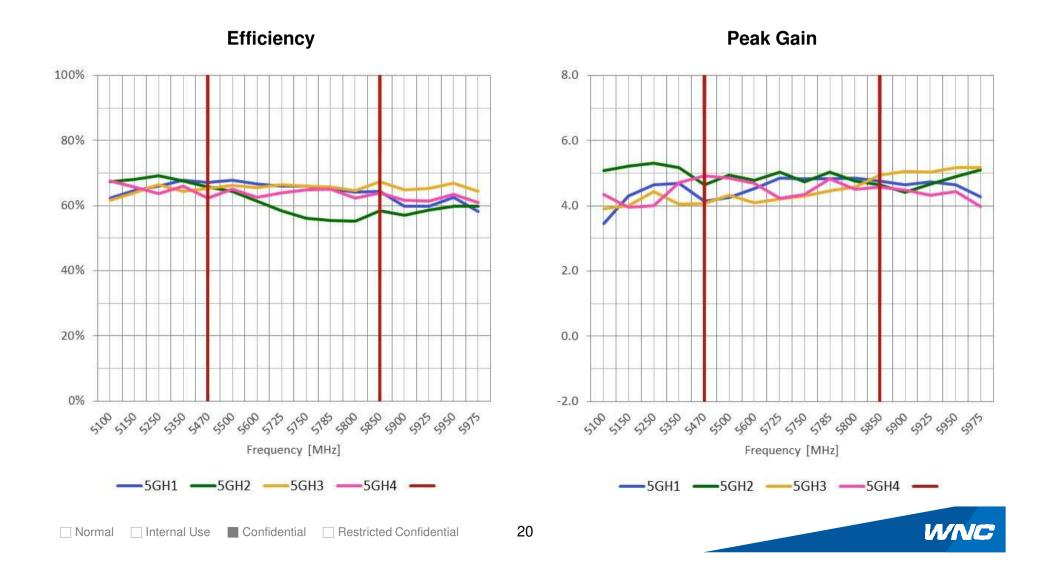


S Parameters for Wi-Fi 5GH Antennas

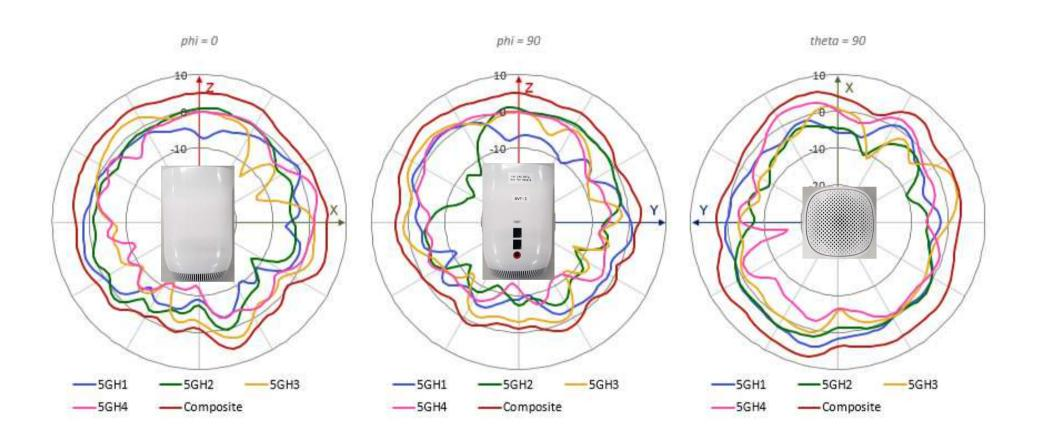




Efficiency and Peak Gain for Wi-Fi 5GH Antennas

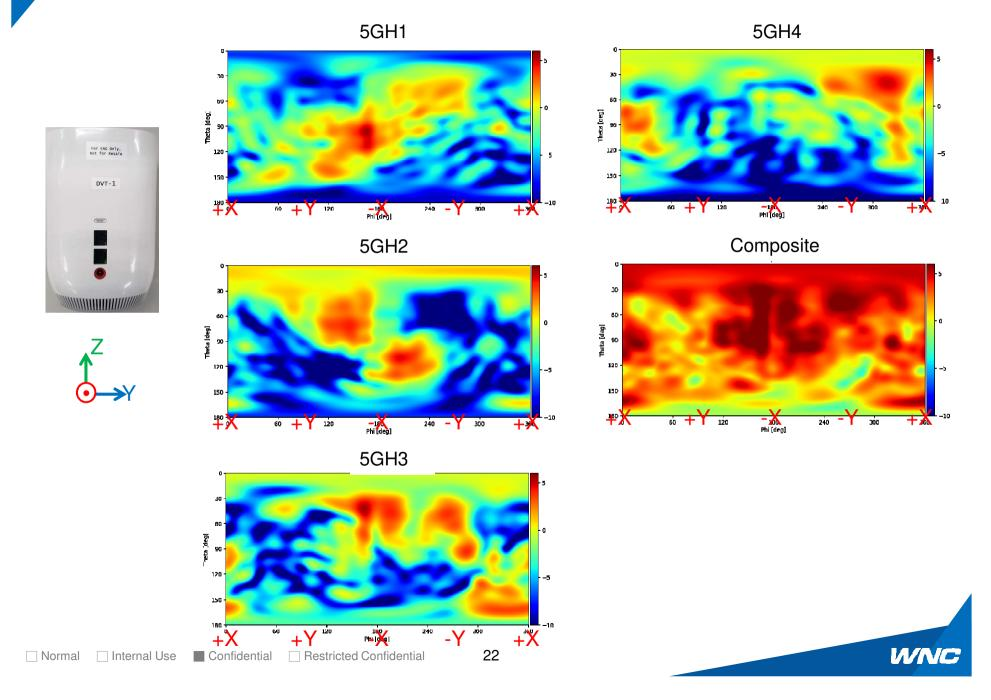


Radiation Pattern for Wi-Fi 5GH Antennas





Heat Map for Wi-Fi 5GH Antennas



BLE ANT











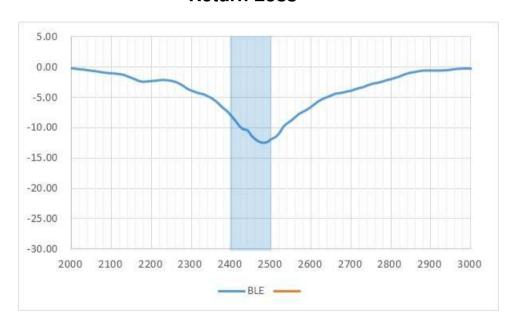
Return Loss

- above 8dB on 2.4GHz
- **Average Efficiency**
 - ~51% on 2.4GHz
- Peak Gain
 - 4.1dBi on 2.4GHz

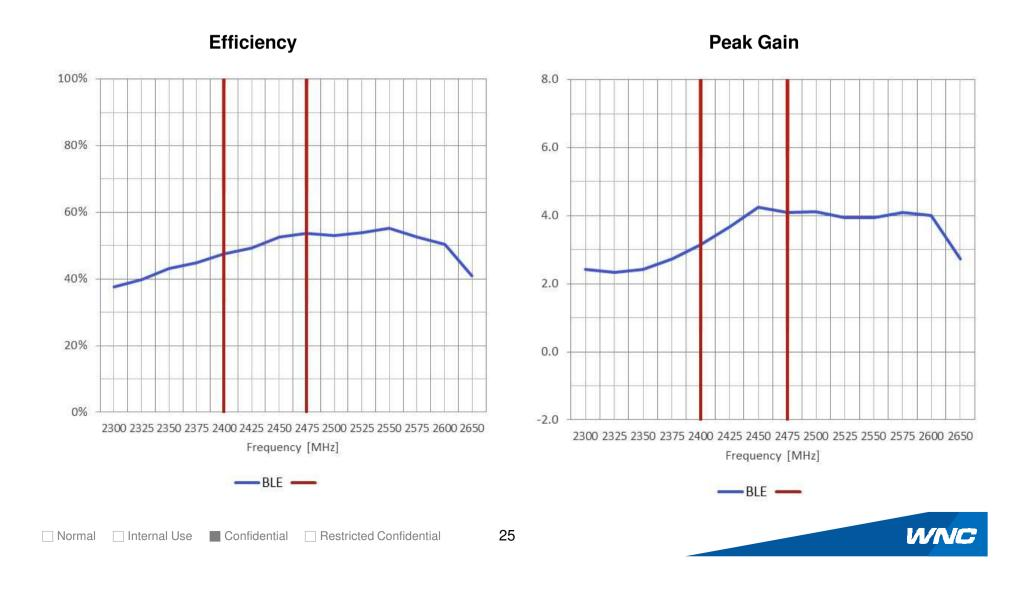


S Parameters for BLE Antenna

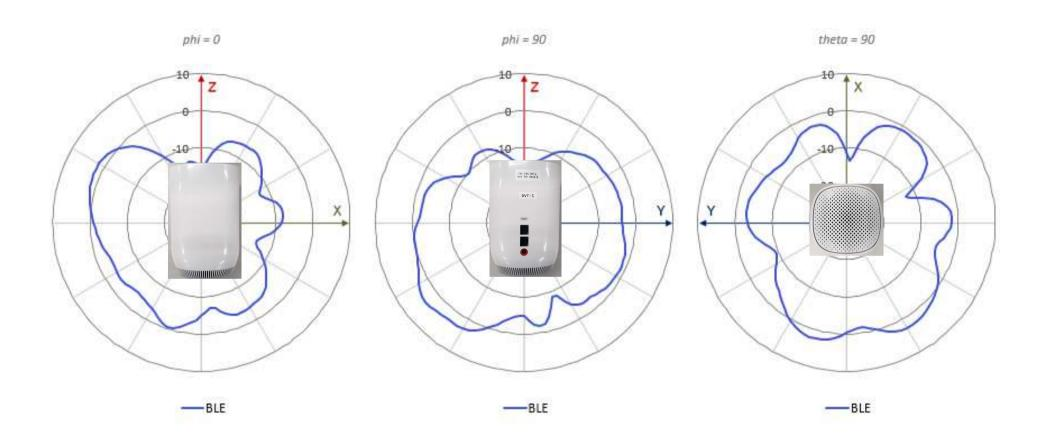
Return Loss



Efficiency and Peak Gain for BLE Antenna



Radiation Pattern for BLE Antenna





Isolation among Radios









above 25dB on 5GHz









Isolation among Wi-Fi 5GL and Wi-Fi 5GH

