


Appendix B. Test Photos

FCC ID: NKR-DNMA83 Page No. : 1 of 16





1. Photographs of Conducted Emissions Test Configuration



FRONT VIEW



REAR VIEW

FCC ID: NKR-DNMA83 Page No. : 2 of 16







FCC ID: NKR-DNMA83 Page No. : 3 of 16





2. Photographs of Radiated Emissions Test Configuration

9kHz ~30MHz



FRONT VIEW



REAR VIEW

FCC ID: NKR-DNMA83 Page No. : 4 of 16





 $30MHz\sim1GHz$

For 2.4GHz: Ant. A



FRONT VIEW



REAR VIEW

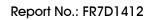
FCC ID: NKR-DNMA83 Page No. : 5 of 16







FCC ID: NKR-DNMA83 Page No. : 6 of 16





For 5GHz: Ant. B



FRONT VIEW



REAR VIEW

FCC ID: NKR-DNMA83 Page No. : 7 of 16







FCC ID: NKR-DNMA83 Page No. : 8 of 16





Ant. D

FRONT VIEW



REAR VIEW


FCC ID: NKR-DNMA83 Page No. : 9 of 16







FCC ID: NKR-DNMA83 Page No. : 10 of 16





Above 1GHz

For 2.4GHz: Ant. A



FRONT VIEW



REAR VIEW


FCC ID: NKR-DNMA83 Page No. : 11 of 16







FCC ID: NKR-DNMA83 Page No. : 12 of 16





For 5GHz: Ant. B



FRONT VIEW



REAR VIEW

FCC ID: NKR-DNMA83 Page No. : 13 of 16







FCC ID: NKR-DNMA83 Page No. : 14 of 16





Ant. D

FRONT VIEW





REAR VIEW

FCC ID: NKR-DNMA83 Page No. : 15 of 16







FCC ID: NKR-DNMA83 Page No. : 16 of 16