

FCC CFR47 PART 27L CLASS II PERMISSIVE CHANGE CERTIFICATION TEST REPORT

FOR

CELLULAR/PCS GSM/GPRS/EDGE/CDMA/EDO/WCDMA/HSPA AND 700MHZ LTE WIRELESS MODULE

MODEL NUMBER: MC7750

FCC ID: N7NMC7750, N7NMC7750-L

REPORT NUMBER: 11U14140-2

ISSUE DATE: MARCH 26, 2012

Prepared for

SIERRA WIRELESS INC. 2290 COSMOS CT CARLSBAD, CA 92010, U.S.A.

Prepared by

COMPLIANCE CERTIFICATION SERVICES (UL CCS)
47173 BENICIA STREET
FREMONT, CA 94538, U.S.A.

TEL: (510) 771-1000 FAX: (510) 661-0888



EUT: CELLULAR/PCS GSM/GPRS/EDGE/CDMA/EDO/WCDMA/HSPA AND

700MHZ LTE WIRELESS MODULE FCC ID: N7NMC7750, N7NMC7750-L

Revision History

	Issue				
Rev.	Rev. Date Revisions				
	03/26/12	Initial Issue	T. Chan		

TABLE OF CONTENTS

1.	Α	TTESTATION OF TEST RESULTS	4
2.	T	EST METHODOLOGY	5
3.	F	ACILITIES AND ACCREDITATION	5
4.	С	ALIBRATION AND UNCERTAINTY	5
4	4.1.	MEASURING INSTRUMENT CALIBRATION	5
4	4.2.	SAMPLE CALCULATION	5
4	4.3.	MEASUREMENT UNCERTAINTY	5
5.	Ε	QUIPMENT UNDER TEST	6
	5.1.	DESCRIPTION OF EUT	6
	5.2.	MAXIMUM OUTPUT POWER	6
	5.3.	CLASS II PERMISSIVE CHANGE DESCRIPTION	6
	5.4.	SOFTWARE AND FIRMWARE	6
	5.5.	WORST-CASE CONFIGURATION AND MODE	7
	5.6.	DESCRIPTION OF TEST SETUP	8
7.	С	CONDUCTED TEST RESULTS	12
-	7.1.	BAND EDGE	12
	7.2.	OUT OF BAND EMISSIONS	61
8.	R	ADIATED TEST RESULTS	74
ð	3.1.	FIELD STRENGTH OF SPURIOUS RADIATION	74
9.	F	REQUENCY STABILITY	77
10.		SETUP PHOTOS	79

EUT: CELLULAR/PCS GSM/GPRS/EDGE/CDMA/EDO/WCDMA/HSPA AND

700MHZ LTE WIRELESS MODULE FCC ID: N7NMC7750, N7NMC7750-L

1. ATTESTATION OF TEST RESULTS

COMPANY NAME: SIERRA WIRELESS INC.

2290 COSMOS CT

CARLSBAD, CA 92010, U.S.A

EUT DESCRIPTION: CELLULAR/PCS GSM/GPRS/EDGE/CDMA/EDO/WCDMA/HSPA

AND 700MHZ LTE WIRELESS MODULE

MODEL: MC7750

SERIAL NUMBER: 431

DATE TESTED: MARCH 9 TO 13, 2012, and MARCH 23, 2012

APPLICABLE STANDARDS

STANDARD TEST RESULTS

FCC PART 27L Pass

Compliance Certification Services (UL CCS) tested the above equipment in accordance with the requirements set forth in the above standards. All indications of Pass/Fail in this report are opinions expressed by UL CCS based on interpretations and/or observations of test results. Measurement Uncertainties were not taken into account and are published for informational purposes only. The test results show that the equipment tested is capable of demonstrating compliance with the requirements as documented in this report.

Note: The results documented in this report apply only to the tested sample, under the conditions and modes of operation as described herein. This document may not be altered or revised in any way unless done so by UL CCS and all revisions are duly noted in the revisions section. Any alteration of this document not carried out by UL CCS will constitute fraud and shall nullify the document. This report must not be used by the client to claim product certification, approval, or endorsement by NVLAP, NIST, any agency of the Federal Government, or any agency of any government.

Approved & Released For UL CCS By:	Tested By:
------------------------------------	------------

menyon necessa

THU CHAN MENGISTU MEKURIA ENGINEERING MANAGER EMC ENGINEER UL CCS UL CCS

Page 4 of 81

EUT: CELLULAR/PCS GSM/GPRS/EDGE/CDMA/EDO/WCDMA/HSPA AND

700MHZ LTE WIRELESS MODULE FCC ID: N7NMC7750, N7NMC7750-L

2. TEST METHODOLOGY

The tests documented in this report were performed in accordance with TIA-603-C, FCC CFR 47 Part 2, and FCC CFR 47 Part 27

3. FACILITIES AND ACCREDITATION

The test sites and measurement facilities used to collect data are located at 47173 Benicia Street, Fremont, California, USA.

UL CCS is accredited by NVLAP, Laboratory Code 200065-0. The full scope of accreditation can be viewed at http://www.ccsemc.com.

4. CALIBRATION AND UNCERTAINTY

4.1. MEASURING INSTRUMENT CALIBRATION

The measuring equipment utilized to perform the tests documented in this report has been calibrated in accordance with the manufacturer's recommendations, and is traceable to recognized national standards

4.2. SAMPLE CALCULATION

Where relevant, the following sample calculation is provided:

Field Strength (dBuV/m) = Measured Voltage (dBuV) + Antenna Factor (dB/m) + Cable Loss (dB) – Preamp Gain (dB)

36.5 dBuV + 18.7 dB/m + 0.6 dB - 26.9 dB = 28.9 dBuV/m

4.3. MEASUREMENT UNCERTAINTY

Where relevant, the following measurement uncertainty levels have been estimated for tests performed on the apparatus:

PARAMETER	UNCERTAINTY
Conducted Disturbance, 0.15 to 30 MHz	3.52 dB
Radiated Disturbance, 30 to 1000 MHz	4.94 dB

Uncertainty figures are valid to a confidence level of 95%.

EUT: CELLULAR/PCS GSM/GPRS/EDGE/CDMA/EDO/WCDMA/HSPA AND

700MHZ LTE WIRELESS MODULE FCC ID: N7NMC7750, N7NMC7750-L

5. EQUIPMENT UNDER TEST

5.1. DESCRIPTION OF EUT

The EUT is a Cellular/PCS GSM/GPRS/EDGE/CDMA/EDO/WCDMA/HSPA AND 700MHZ LTE WIRELESS MODULE that is manufactured by Sierra Wireless Inc.

5.2. MAXIMUM OUTPUT POWER

The transmitter has a maximum average conducted output powers as follows:

Part 27 LTE Band 13 MODE (5MHz BANDWIDTH)							
Frequency range	Modulation	Conducted Average Power					
(MHz)	Wodulation	dBm	mW				
779.5	QPSK	23.39	218.3				
784.5		23.73	236.0				
779.5	16QAM	23.21	209.4				
784.5	IOQAW	23.52	224.9				

Part 27 LTE Band 13 MODE (10MHz BANDWIDTH)							
Frequency range	Average Power						
(MHz)	Modulation	dBm	mW				
782	QPSK	22.97	198.2				
782	16QAM	22.67	184.9				

5.3. CLASS II PERMISSIVE CHANGE DESCRIPTION

The major change filed under this application is the PCB change for the diversity receiver circuitry.

5.4. SOFTWARE AND FIRMWARE

The EUT made a radio link with R&S CMW500 communication test set during the test.

EUT: CELLULAR/PCS GSM/GPRS/EDGE/CDMA/EDO/WCDMA/HSPA AND

700MHZ LTE WIRELESS MODULE FCC ID: N7NMC7750, N7NMC7750-L

5.5. WORST-CASE CONFIGURATION AND MODE

The worst-case channel for RF radiated emissions below 1GHz and AC conducted emissions are determined as the channel with the AC Power Adapter Source

Based on the investigation results, the highest peak power and enhanced data rate is the worst-case scenario for all measurements.

Worst-case modes:

LTE Band 13

For the fundamental investigation, since the EUT has multi-directional diversity antennas; therefore X and Z orientations have been investigated. And after the investigations the worst case was found to be a Z-position.

EUT: CELLULAR/PCS GSM/GPRS/EDGE/CDMA/EDO/WCDMA/HSPA AND

700MHZ LTE WIRELESS MODULE FCC ID: N7NMC7750, N7NMC7750-L

5.6. DESCRIPTION OF TEST SETUP

RADIATED TESTS SUPPORT EQUIPMENT

PERIPHERAL SUPPORT EQUIPMENT LIST							
Description Manufacturer Model Serial Number							
Test Jig	SIERRA WIRELESS	1201477-2.0	MCDK2410				
AC Adapter	ELPAC POWER SYSTEMS	FW1805	32619				

I/O CABLES (RF Conducted Test)

	I/O CABLE LIST								
Cable Port # of Connector Cable Cable Remark									
No.		Identic	Type	Type	Length				
		Ports							
1	AC	1	AC	UN-SHELDED	2.0m	N/A			
2	DC	1	DC	UN-SHELDED	2.0m	N/A			
3	RF	1	SMA	SHELDED	0.6 m	N/A			

I/O CABLES (RF Radiated Test)

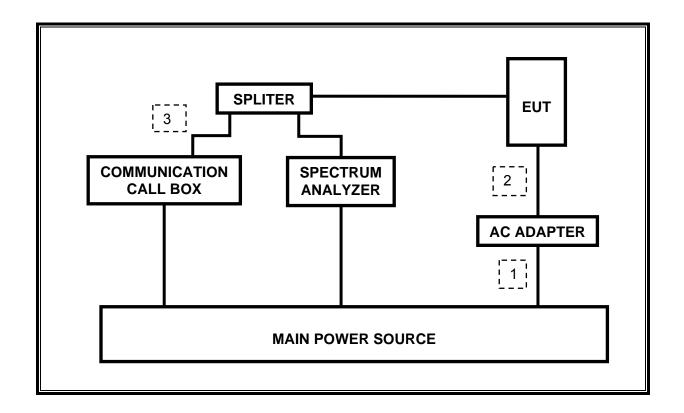
	I/O CABLE LIST								
Cable No.			Cable Type	Cable Length	Remarks				
1	AC	1	AC	UN-SHELDED	2.0m	N/A			
2	DC	1	DC	UN-SHELDED	2.0m	N/A			

EUT: CELLULAR/PCS GSM/GPRS/EDGE/CDMA/EDO/WCDMA/HSPA AND

700MHZ LTE WIRELESS MODULE FCC ID: N7NMC7750, N7NMC7750-L

TEST SETUP

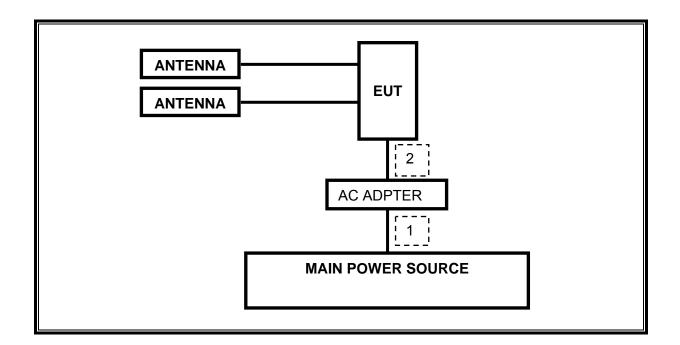
CONDUCTED SETUP DIAGRAM FOR TESTS



EUT: CELLULAR/PCS GSM/GPRS/EDGE/CDMA/EDO/WCDMA/HSPA AND

700MHZ LTE WIRELESS MODULE FCC ID: N7NMC7750, N7NMC7750-L

RADIATED SETUP DIAGRAM FOR TESTS



EUT: CELLULAR/PCS GSM/GPRS/EDGE/CDMA/EDO/WCDMA/HSPA AND

700MHZ LTE WIRELESS MODULE FCC ID: N7NMC7750, N7NMC7750-L

6. TEST AND MEASUREMENT EQUIPMENT

The following test and measurement equipment was utilized for the tests documented in this report:

TEST EQUIPMENT LIST								
Description	Manufacturer	Model	Asset	Cal Due				
Spectrum Analyzer, 26.5 GHz	Agilent / HP	E4440A	C01179	02/16/13				
Spectrum Analyzer, 44 GHz	Agilent / HP	E4446A	C01012	09/02/12				
Antenna, Horn, 18 GHz	EMCO	3115	C00783	06/29/12				
Antenna, Horn, 18 GHz	EMCO	3115	C00945	06/29/12				
Antenna, Bilog, 2 GHz	Sunol Sciences	JB1	C01011	06/30/12				
Preamplifier, 1300 MHz	Agilent / HP	8447D	C00558	11/11/12				
Preamplifier, 26.5 GHz	Agilent / HP	8449B	C01052	07/12/12				
Preamplifier, 26.5 GHz	Agilent / HP	8449B	C01063	07/12/12				
Communication Test Set	R&S	CMU 200	C01131	06/24/12				
Temperature / Humidity Chamber	Thermotron	SE 600-10-10	C00930	04/20/12				
Highpass Filter, 1.5 GHz	Micro-Tronics	HPM13193	N02689`	CNR				
Directional Coupler, 4.2 GHz, 40 dB	A-R	DC7144A	C00983	CNR				
Sleeve Dipole 1730~2030 MHz	ETS	3126-1880	C01157	10/27/12				
Signal Generator, 20 GHz	Agilent / HP	83732B	C00774	07/14/12				
Antenna, Tuned Dipole 400~1000 MHz	ETS	3121C DB4	C00993	07/10/12				

EUT: CELLULAR/PCS GSM/GPRS/EDGE/CDMA/EDO/WCDMA/HSPA AND

700MHZ LTE WIRELESS MODULE FCC ID: N7NMC7750, N7NMC7750-L

7. CONDUCTED TEST RESULTS

7.1. BAND EDGE

RULE PART(S)

FCC: § 27.53 (c)

LIMITS

On any frequency outside the 776–788 MHz band, the power of any emission shall be attenuated outside the band below the transmitter power (P) by at least 43 + 10 log (P) dB;

On all frequencies between 763–775 MHz and 793–805 MHz, by a factor not less than 65 + 10 log (P) dB in a 6.25 kHz band segment, for mobile and portable stations.

Compliance with the provisions of paragraphs above of this section is based on the use of measurement instrumentation employing a resolution bandwidth of 100 kHz or greater. However, in the 100 kHz bands immediately outside and adjacent to the frequency block, a resolution bandwidth of at least 30 kHz may be employed;

TEST PROCEDURE

The transmitter output was connected to a Agilent 8960 Test Set and configured to operate at maximum power. The band edge emissions were measured at the required operating frequencies in each band on the Spectrum Analyzer.

For each band edge measurement:

- Set the spectrum analyzer span to include the block edge frequency (824, 849, 1850, 1910MHz)
- Set a marker to point the corresponding band edge frequency in each test case.
- Set display line at -13 dBm
- Set resolution bandwidth to at least 1% of emission bandwidth.

MODES TESTED

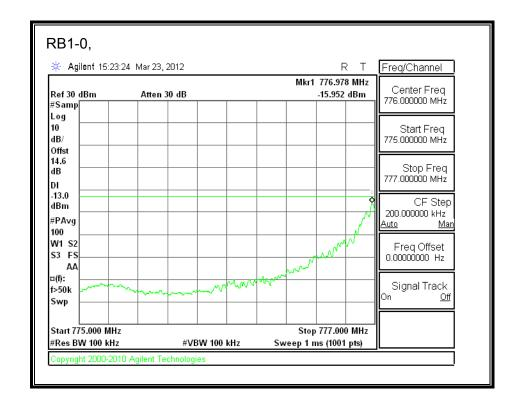
• LTE BAND 13

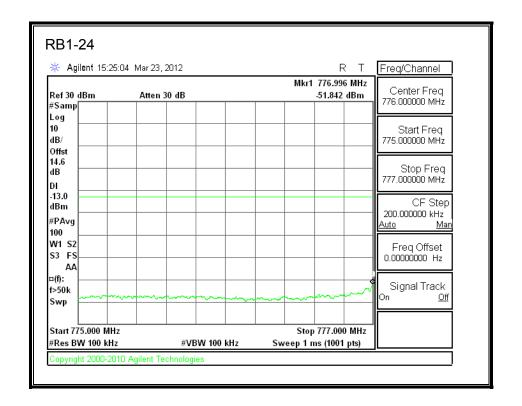
RESULTS

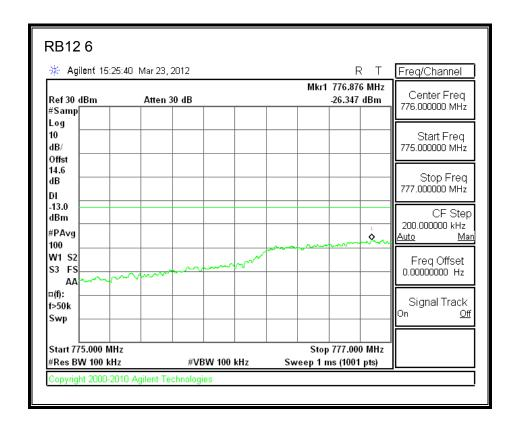
EUT: CELLULAR/PCS GSM/GPRS/EDGE/CDMA/EDO/WCDMA/HSPA AND

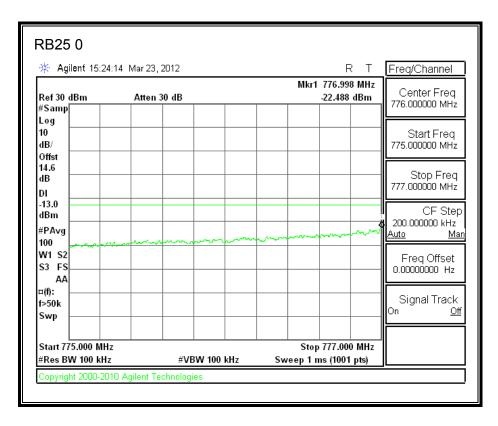
700MHZ LTE WIRELESS MODULE FCC ID: N7NMC7750, N7NMC7750-L

LTE QPSK 779.5 MHz Band 13, 775 – 777MHz (5MHz Bandwidth)





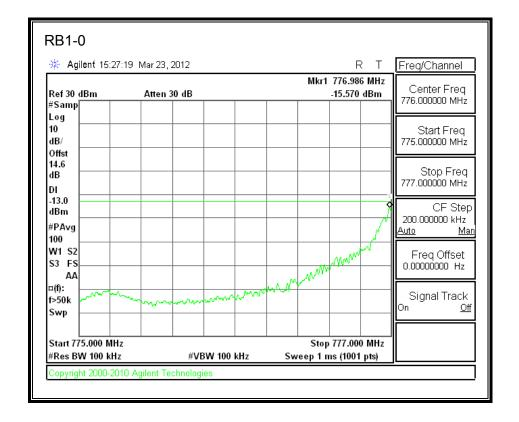


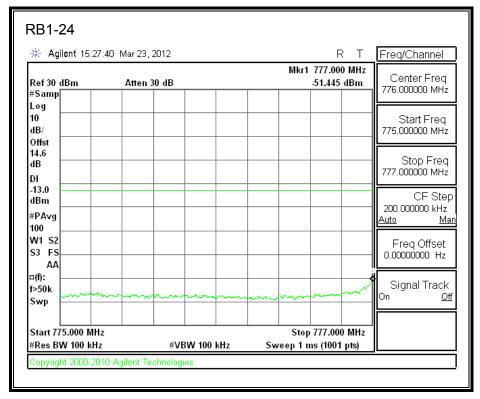


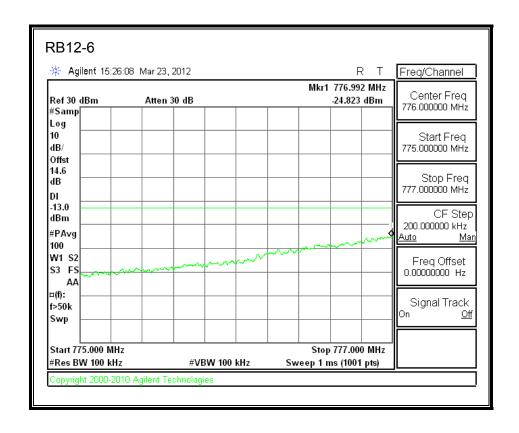
REPORT NO: 11U14140-2 DATE: MARCH 26, 2012 EUT: CELLULAR/PCS GSM/GPRS/EDGE/CDMA/EDO/WCDMA/HSPA AND

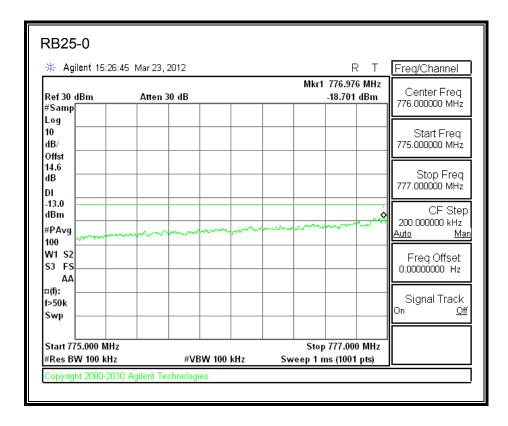
700MHZ LTE WIRELESS MODULE FCC ID: N7NMC7750, N7NMC7750-L

LTE 16QAM 779.5MHz Band 13, 775 - 777MHz (5MHz Bandwidth)

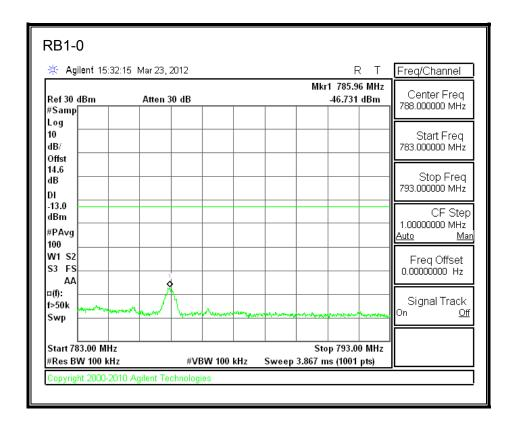


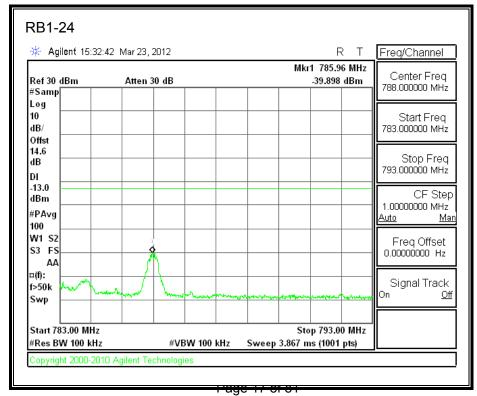






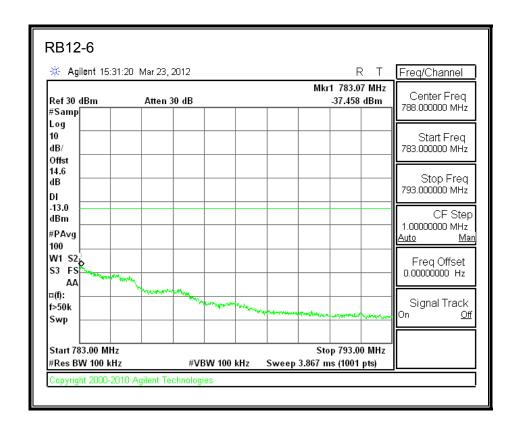
LTE QPSK 779.5MHz Band 13, 783 - 793MHz (5MHz Bandwidth)

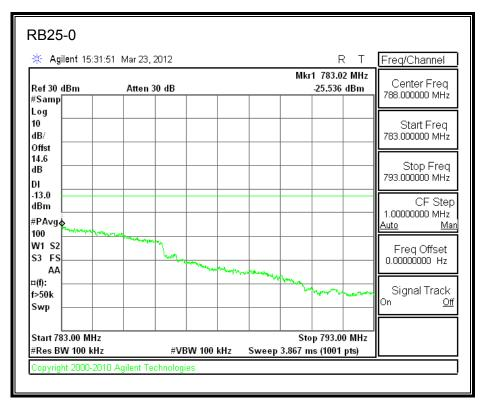




COMPLIANCE CERTIFICATION SERVICES (UL CCS) 47173 BENICIA STREET, FREMONT, CA 94538, USA

FORM NO: CCSUP4031B TEL: (510) 771-1000 FAX: (510) 661-0888 This report shall not be reproduced except in full, without the written approval of UL.CCS.

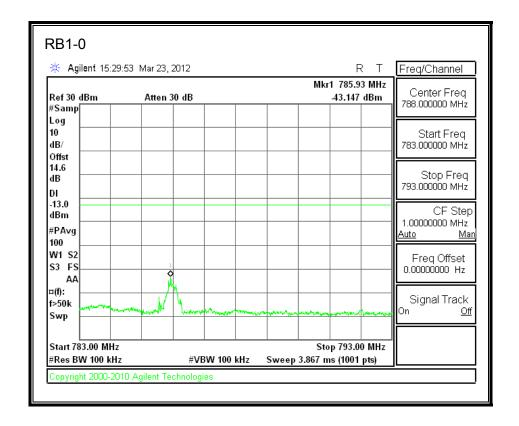


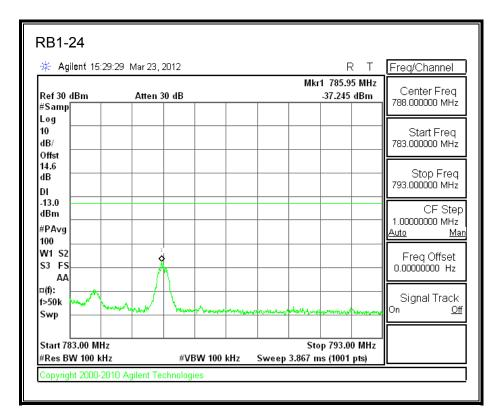


EUT: CELLULAR/PCS GSM/GPRS/EDGE/CDMA/EDO/WCDMA/HSPA AND

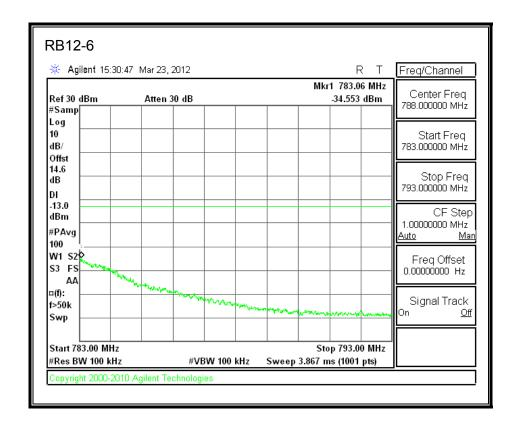
700MHZ LTE WIRELESS MODULE FCC ID: N7NMC7750, N7NMC7750-L

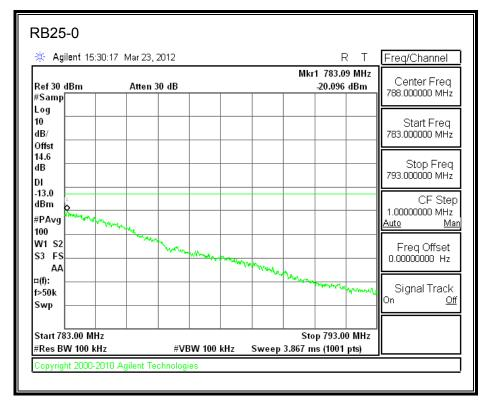
LTE 16QAM 779.5MHz Band 13, 783 - 793MHz (5MHz Bandwidth)





73 BENICIA STREET, FREMONT, CA 94538, USA TEL: (510) 771-1000 FAX: (510) 661-0 This report shall not be reproduced except in full, without the written approval of UL.CCS.

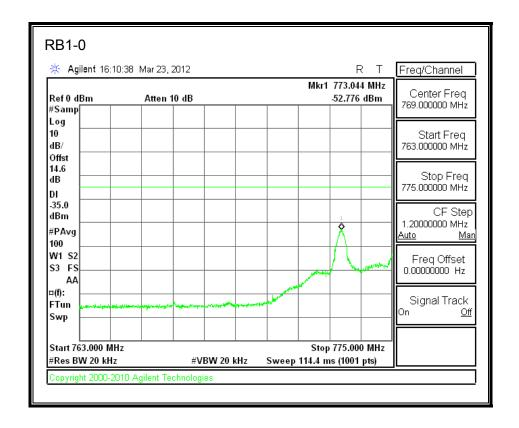


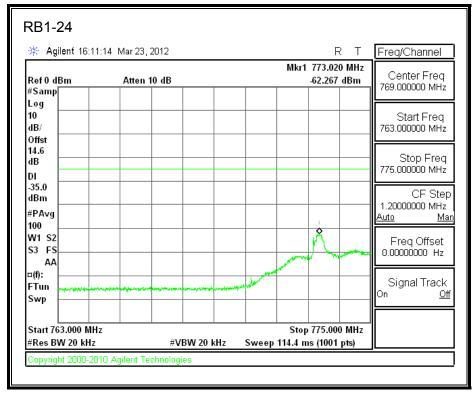


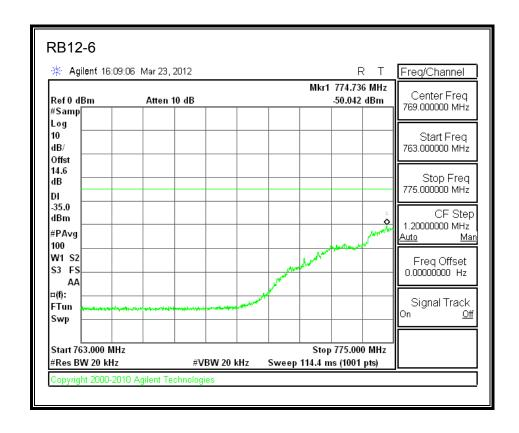
EUT: CELLULAR/PCS GSM/GPRS/EDGE/CDMA/EDO/WCDMA/HSPA AND

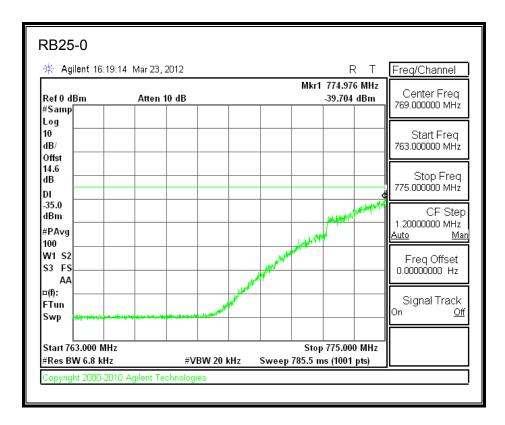
700MHZ LTE WIRELESS MODULE FCC ID: N7NMC7750, N7NMC7750-L

LTE QPSK 779.5MHz Band 13, 763 - 775MHz (5MHz Bandwidth)

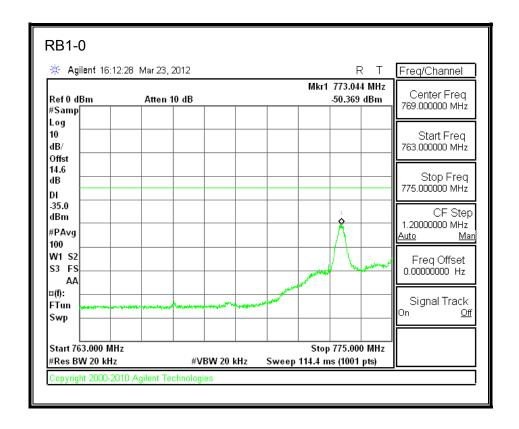


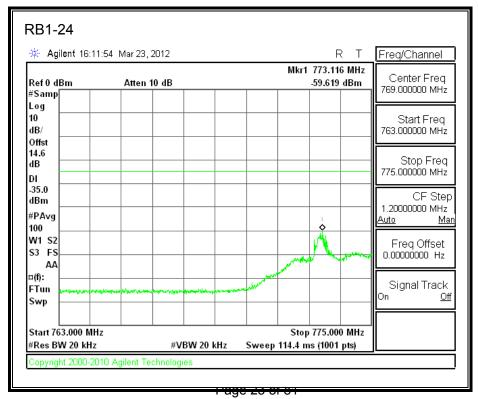




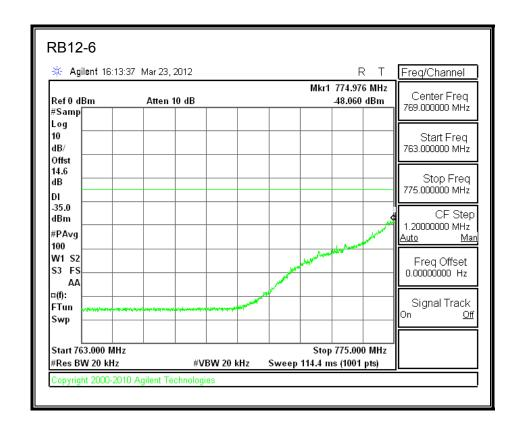


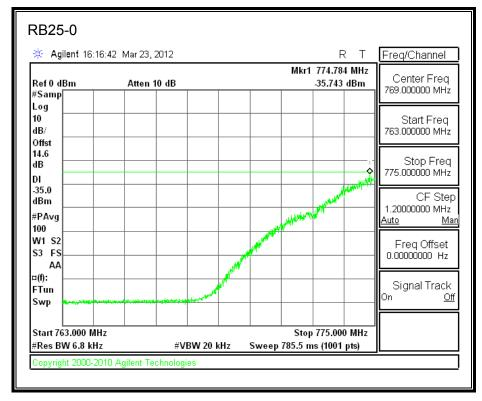
LTE 16QAM 779.5MHz Band 13, 763-775MHz (5MHz Bandwidth)





COMPLIANCE CERTIFICATION SERVICES (UL CCS) FORM NO: CCSUP4031B 47173 BENICIA STREET, FREMONT, CA 94538, USA TEL: (510) 771-1000 FAX: (510) 661-0888 This report shall not be reproduced except in full, without the written approval of UL.CCS.

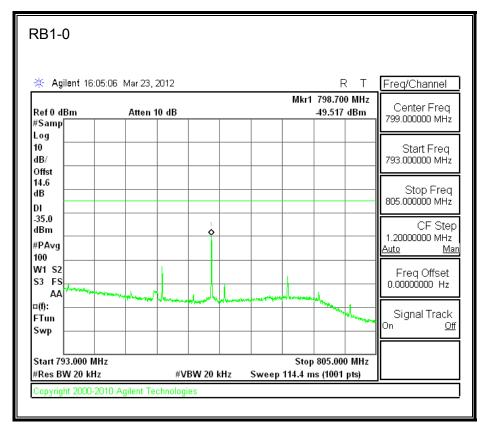


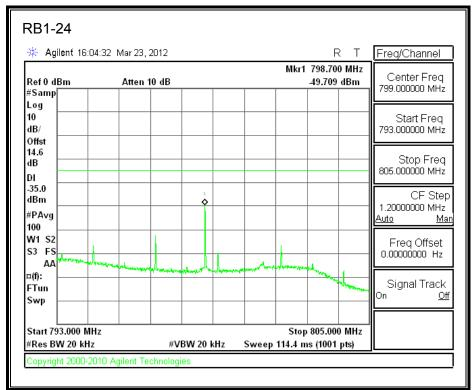


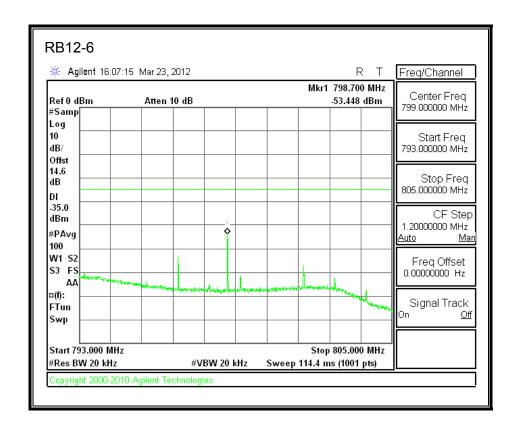
EUT: CELLULAR/PCS GSM/GPRS/EDGE/CDMA/EDO/WCDMA/HSPA AND

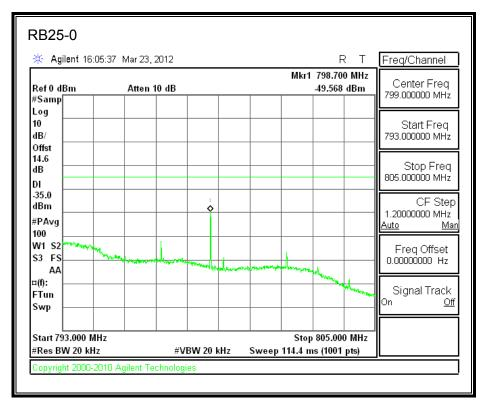
700MHZ LTE WIRELESS MODULE FCC ID: N7NMC7750, N7NMC7750-L

LTE QPSK 779.5MHz Band 13, 793 - 805MHz (5MHz Bandwidth)





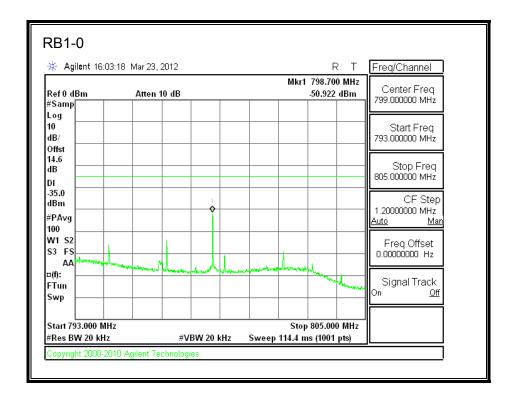


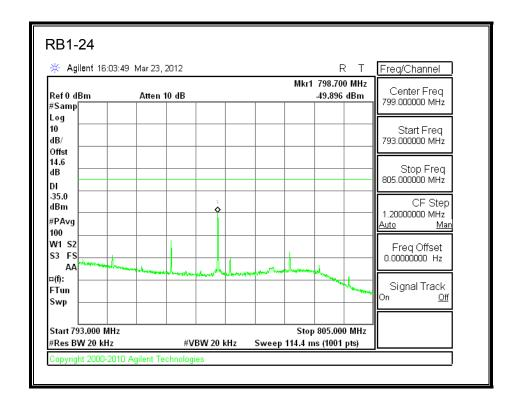


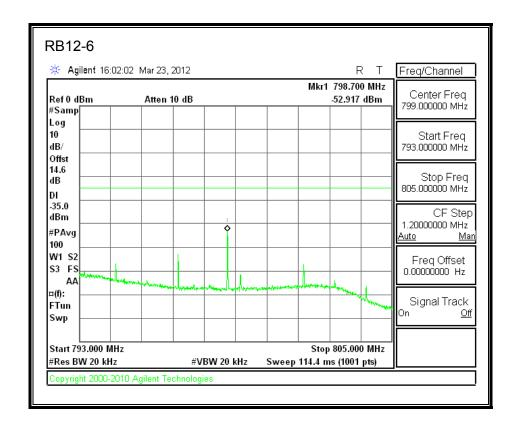
EUT: CELLULAR/PCS GSM/GPRS/EDGE/CDMA/EDO/WCDMA/HSPA AND

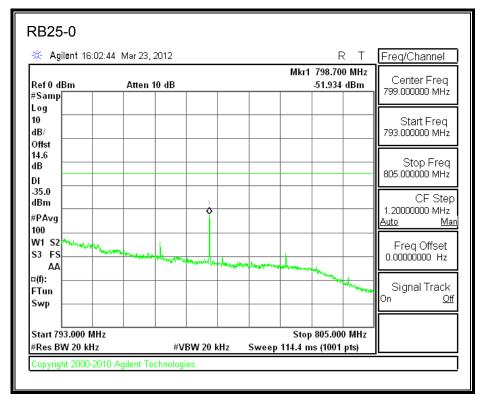
700MHZ LTE WIRELESS MODULE FCC ID: N7NMC7750, N7NMC7750-L

LTE 16QAM 779.5MHz Band 13, 793 - 805MHz (5MHz Bandwidth)





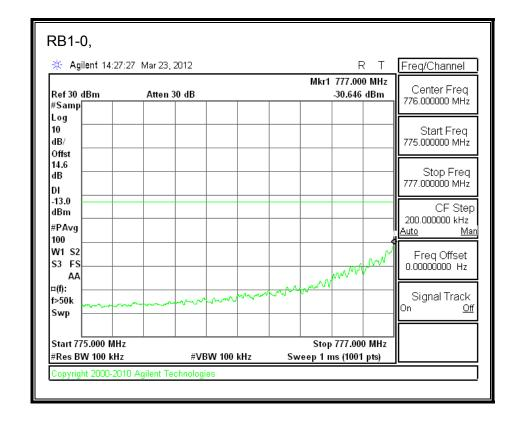


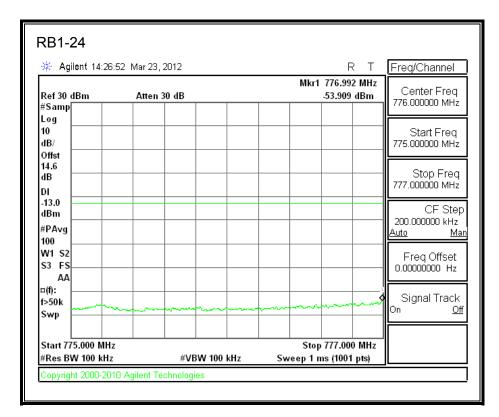


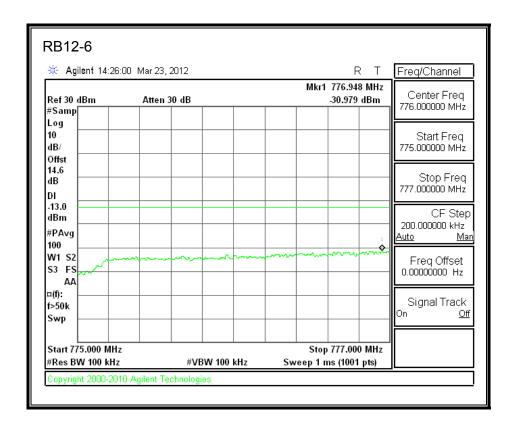
EUT: CELLULAR/PCS GSM/GPRS/EDGE/CDMA/EDO/WCDMA/HSPA AND

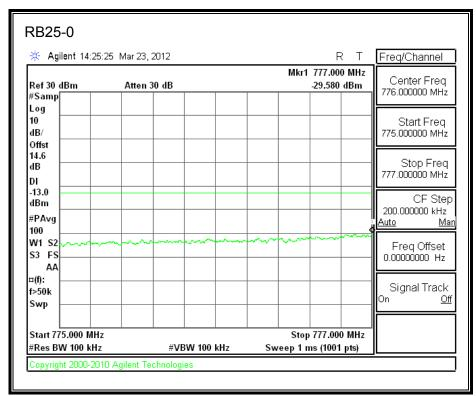
700MHZ LTE WIRELESS MODULE FCC ID: N7NMC7750, N7NMC7750-L

LTE QPSK 782 MHz Band 13, 775 - 777MHz (10MHz Bandwidth)





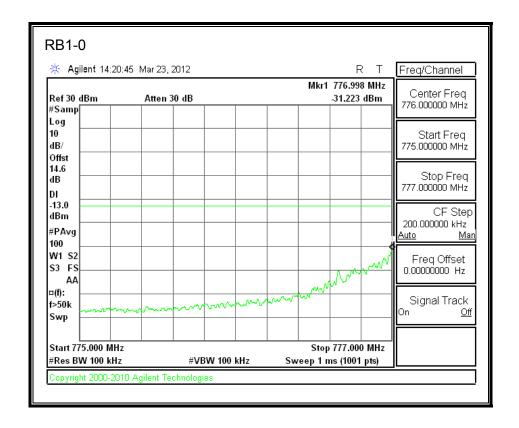


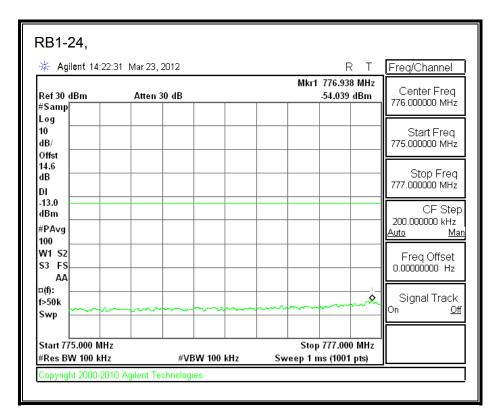


EUT: CELLULAR/PCS GSM/GPRS/EDGE/CDMA/EDO/WCDMA/HSPA AND

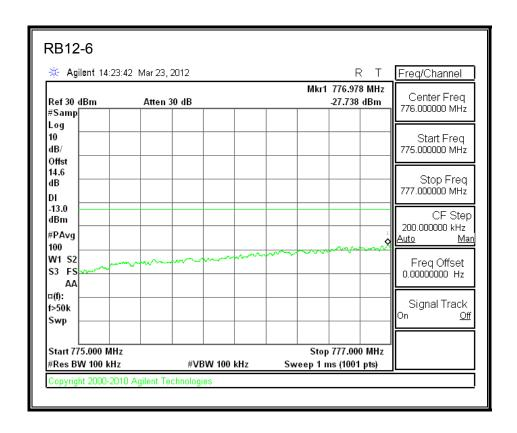
700MHZ LTE WIRELESS MODULE FCC ID: N7NMC7750, N7NMC7750-L

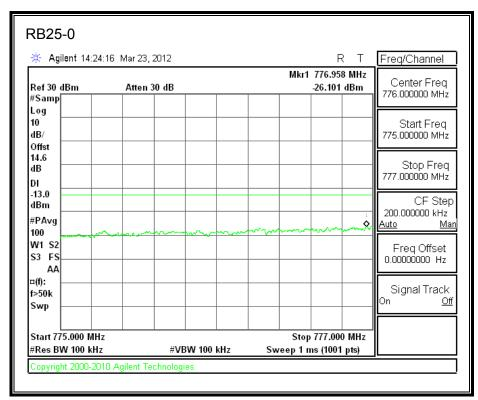
LTE 16QAM 782MHz Band 13, 775 - 777MHz (10MHz Bandwidth)





73 BENICIA STREET, FREMONT, CA 94538, USA TEL: (510) 771-1000 FAX: (510) 661-0 This report shall not be reproduced except in full, without the written approval of UL.CCS.

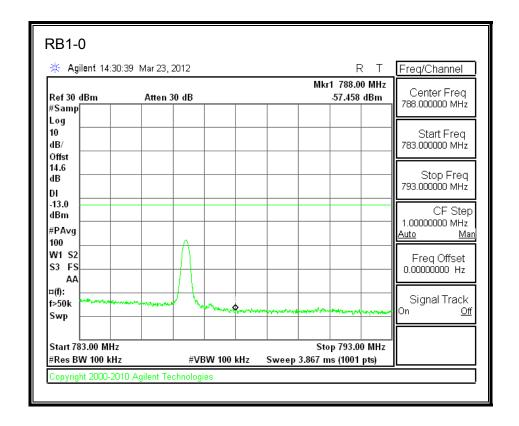


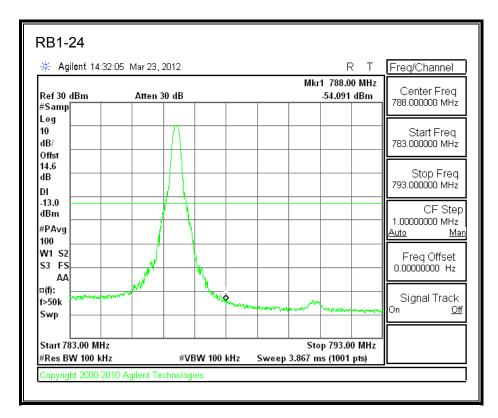


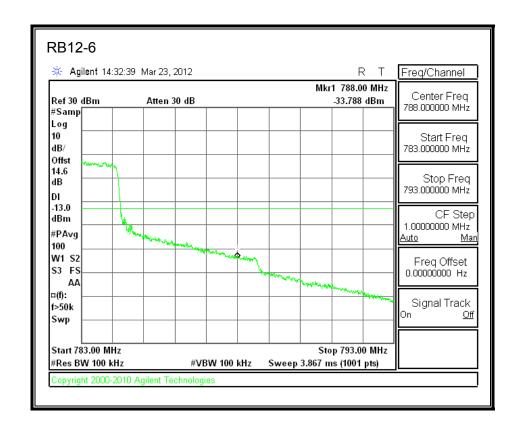
EUT: CELLULAR/PCS GSM/GPRS/EDGE/CDMA/EDO/WCDMA/HSPA AND

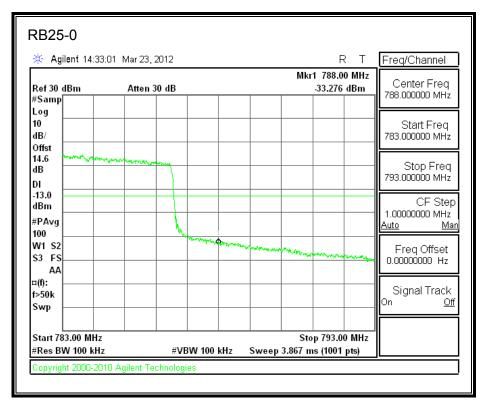
700MHZ LTE WIRELESS MODULE FCC ID: N7NMC7750, N7NMC7750-L

LTE QPSK 782MHz Band 13, 783 - 793MHz (10MHz Bandwidth)





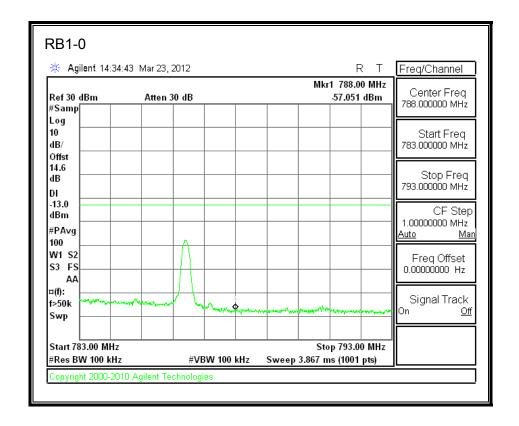


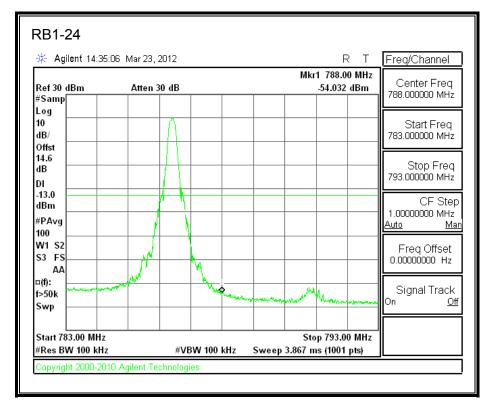


EUT: CELLULAR/PCS GSM/GPRS/EDGE/CDMA/EDO/WCDMA/HSPA AND

700MHZ LTE WIRELESS MODULE FCC ID: N7NMC7750, N7NMC7750-L

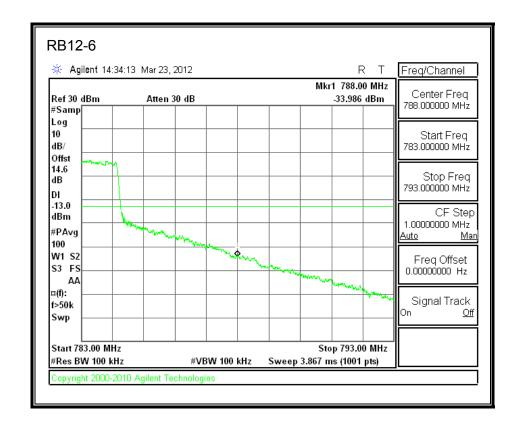
LTE 16QAM 782MHz Band 13, 783 - 793MHz (10MHz Bandwidth)

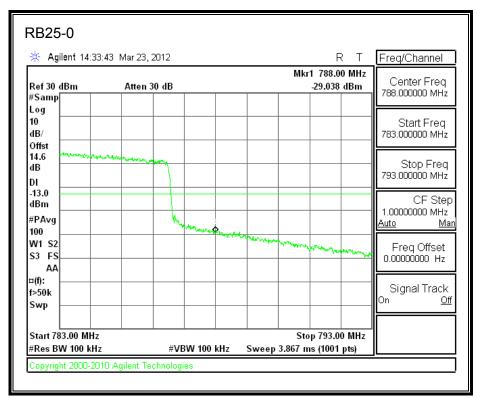




TEL: (510) 771-1000 FAX

This report shall not be reproduced except in full, without the written approval of UL.CCS.



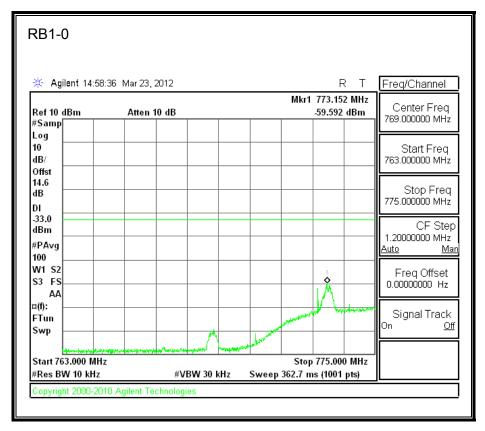


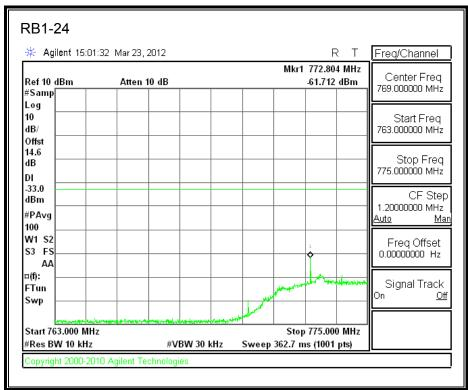
REPORT NO: 11U14140-2 DATE: MARCH 26, 2012

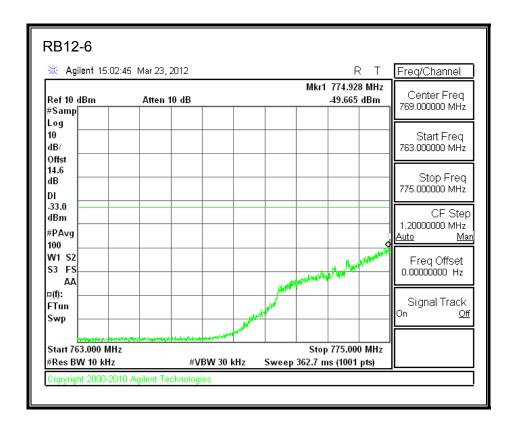
EUT: CELLULAR/PCS GSM/GPRS/EDGE/CDMA/EDO/WCDMA/HSPA AND

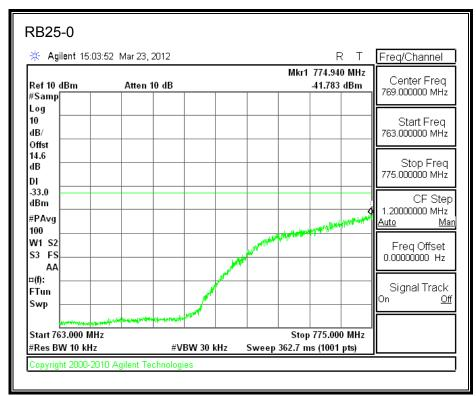
700MHZ LTE WIRELESS MODULE FCC ID: N7NMC7750, N7NMC7750-L

LTE QPSK 782MHz Band 13, 763 - 775MHz (10MHz Bandwidth)







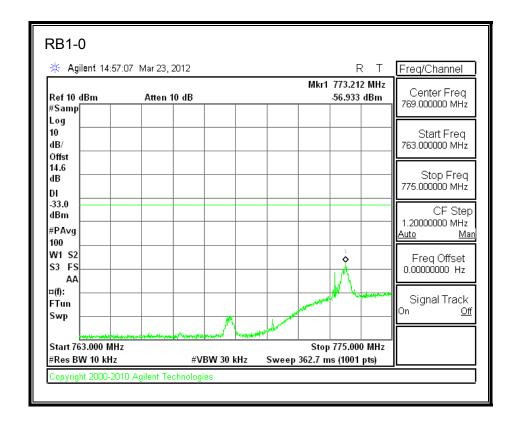


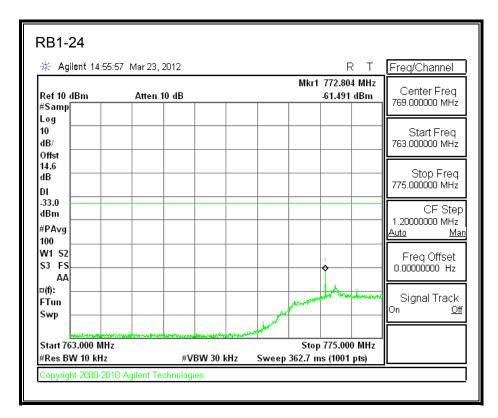
REPORT NO: 11U14140-2 DATE: MARCH 26, 2012

EUT: CELLULAR/PCS GSM/GPRS/EDGE/CDMA/EDO/WCDMA/HSPA AND

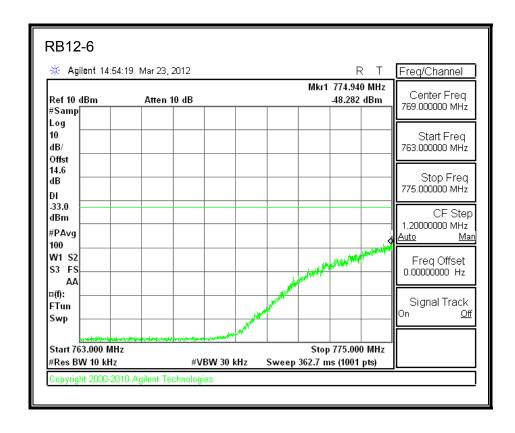
700MHZ LTE WIRELESS MODULE FCC ID: N7NMC7750, N7NMC7750-L

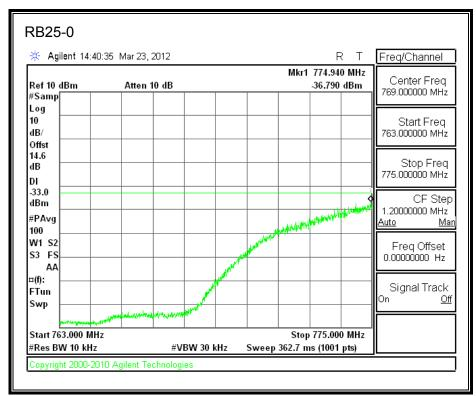
LTE 16QAM 782MHz Band 13, 763-775MHz (10MHz Bandwidth)





Page 39 of 81



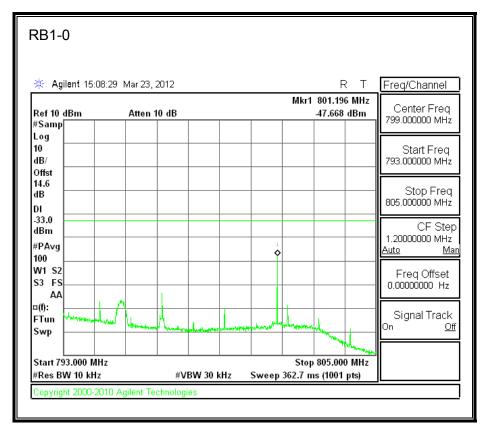


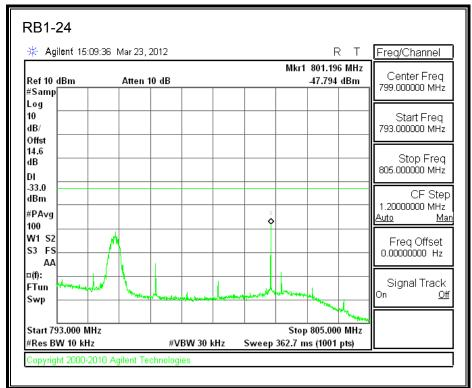
REPORT NO: 11U14140-2 DATE: MARCH 26, 2012

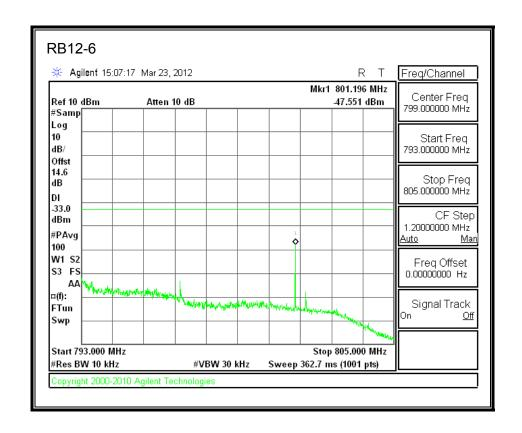
EUT: CELLULAR/PCS GSM/GPRS/EDGE/CDMA/EDO/WCDMA/HSPA AND

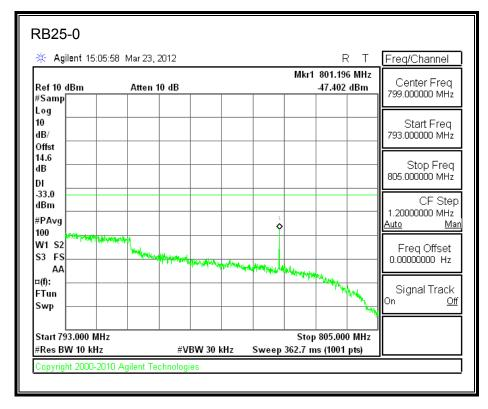
700MHZ LTE WIRELESS MODULE FCC ID: N7NMC7750, N7NMC7750-L

LTE QPSK 782.0MHz Band 13, 793 - 805MHz (10MHz Bandwidth)







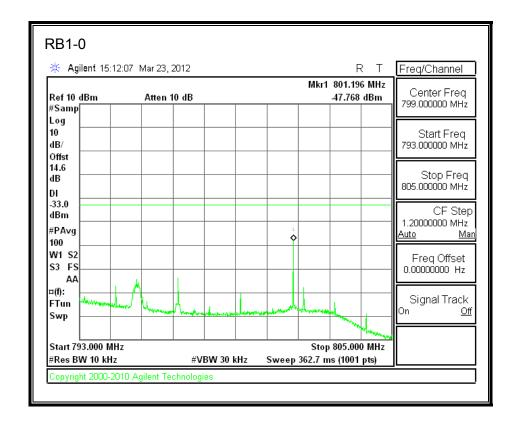


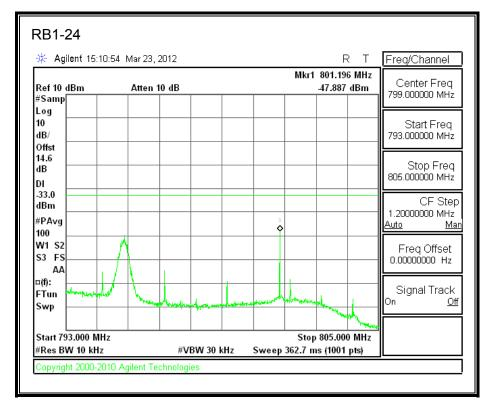
REPORT NO: 11U14140-2 DATE: MARCH 26, 2012

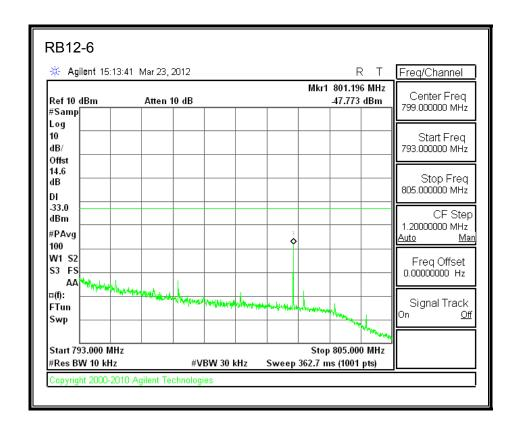
EUT: CELLULAR/PCS GSM/GPRS/EDGE/CDMA/EDO/WCDMA/HSPA AND

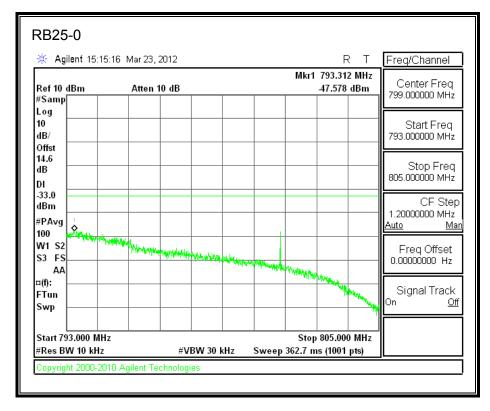
700MHZ LTE WIRELESS MODULE FCC ID: N7NMC7750, N7NMC7750-L

LTE 16QAM 782.0MhZ Band 13, 793 - 805MHz (10MHz Bandwidth)







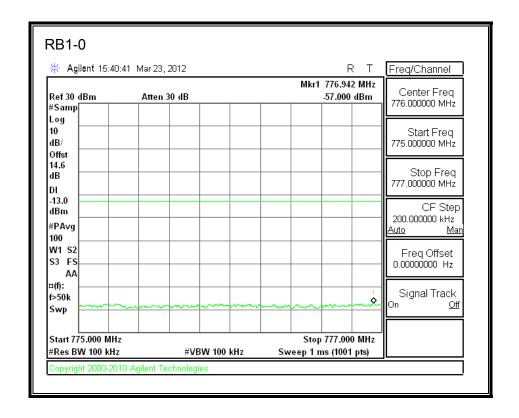


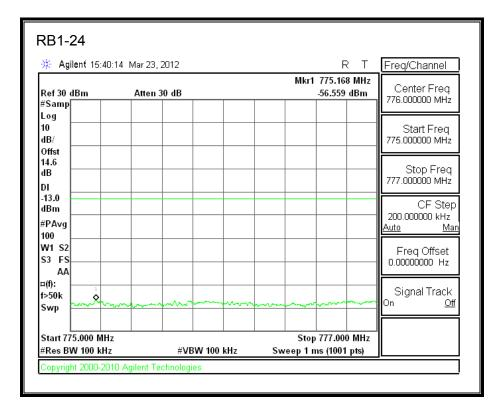
REPORT NO: 11U14140-2 DATE: MARCH 26, 2012

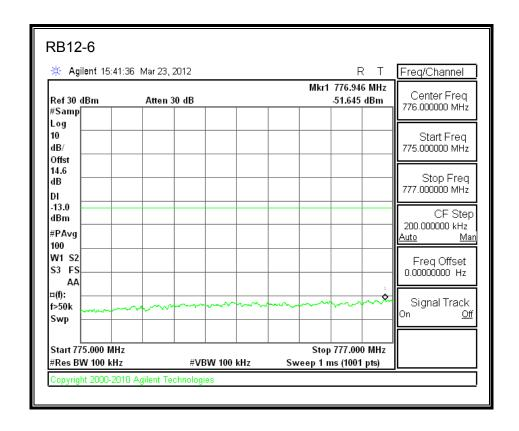
EUT: CELLULAR/PCS GSM/GPRS/EDGE/CDMA/EDO/WCDMA/HSPA AND

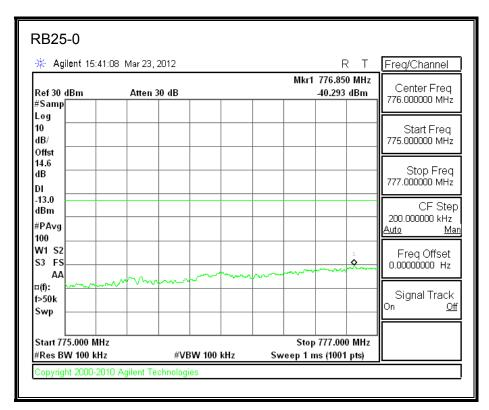
700MHZ LTE WIRELESS MODULE FCC ID: N7NMC7750, N7NMC7750-L

LTE QPSK 784.5 MHz Band 13, 775 - 777MHz (5MHz Bandwidth)







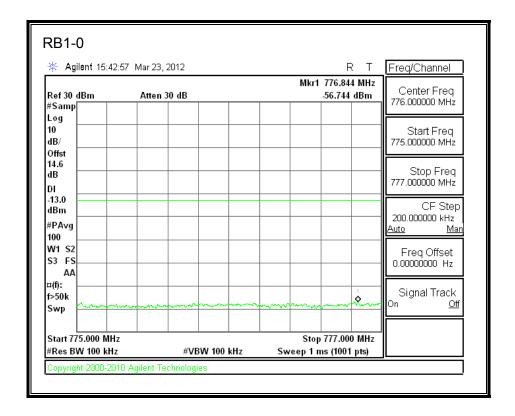


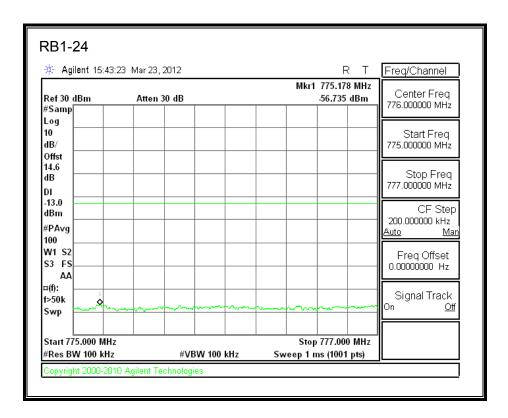
REPORT NO: 11U14140-2 DATE: MARCH 26, 2012

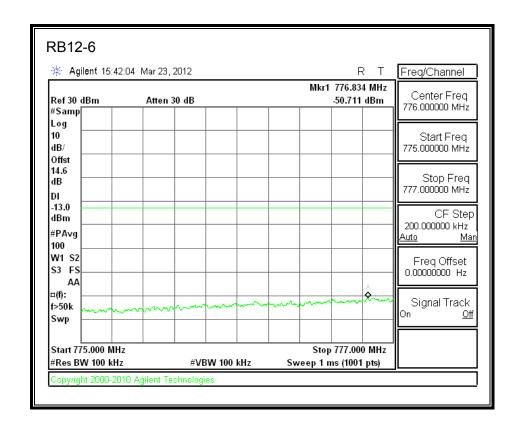
EUT: CELLULAR/PCS GSM/GPRS/EDGE/CDMA/EDO/WCDMA/HSPA AND

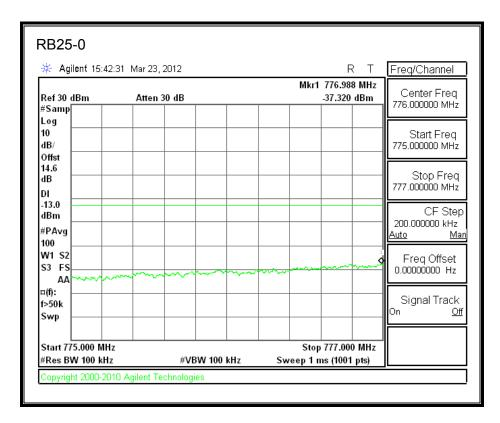
700MHZ LTE WIRELESS MODULE FCC ID: N7NMC7750, N7NMC7750-L

LTE 16QAM 784.5MHz Band 13, 775 - 777MHz (5MHz Bandwidth)

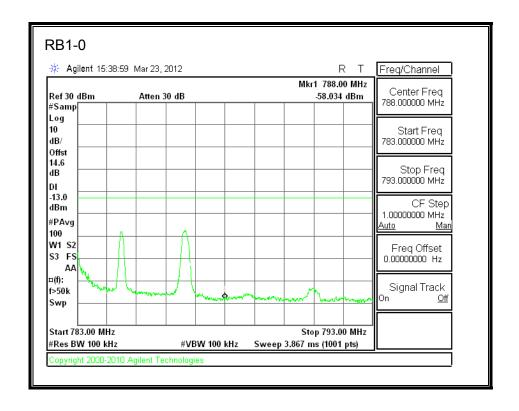


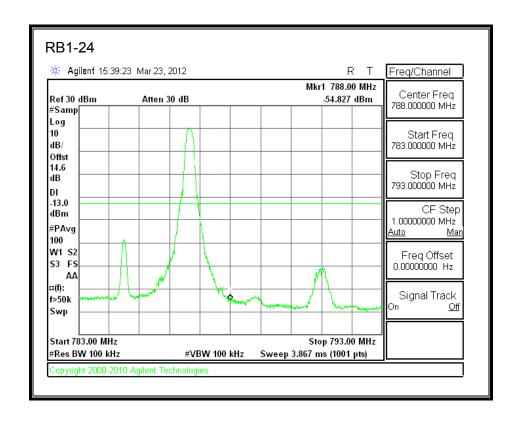






LTE QPSK 784.5MHz Band 13, 783 - 793MHz (5MHz Bandwidth)

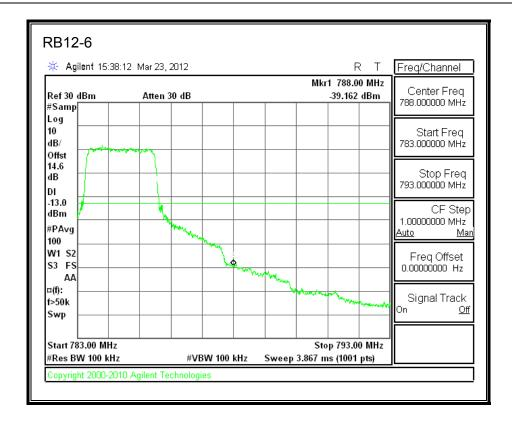


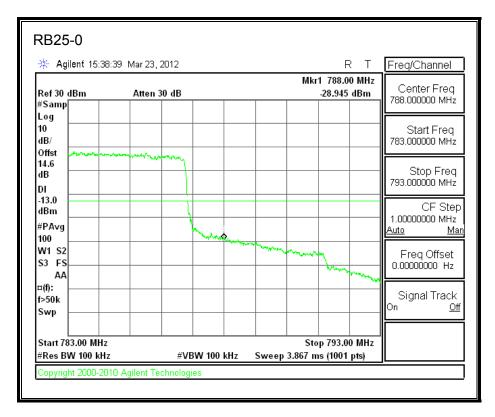


REPORT NO: 11U14140-2 DATE: MARCH 26, 2012

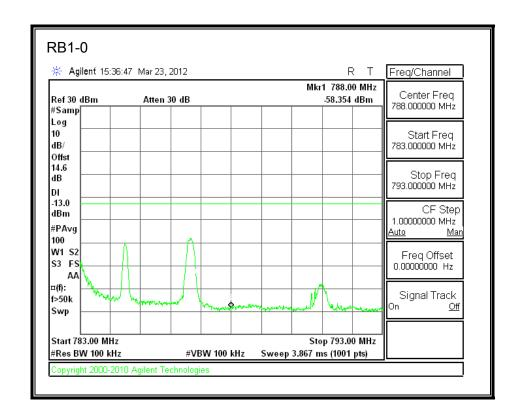
EUT: CELLULAR/PCS GSM/GPRS/EDGE/CDMA/EDO/WCDMA/HSPA AND

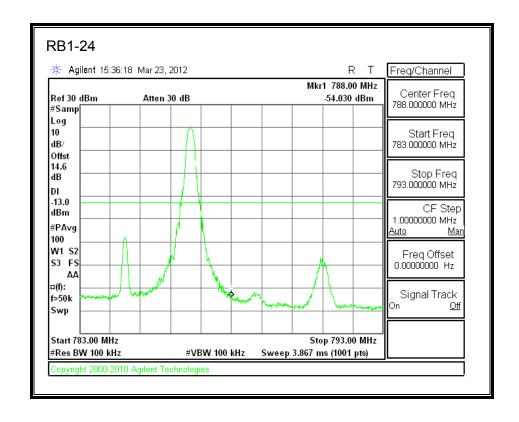
700MHZ LTE WIRELESS MODULE FCC ID: N7NMC7750, N7NMC7750-L

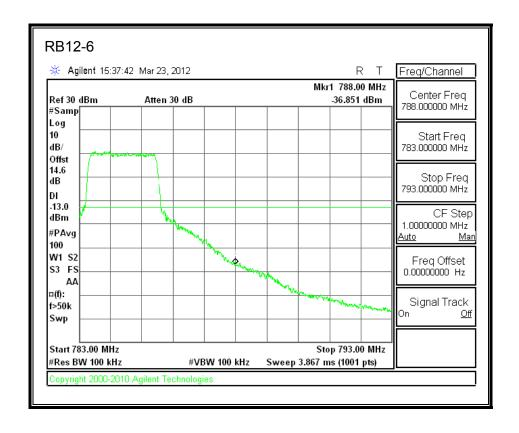


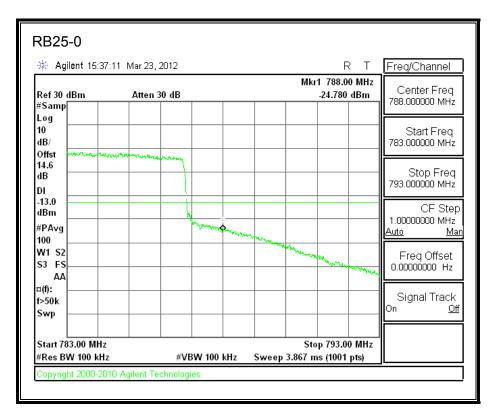


LTE 16QAM 784.5MHz Band 13, 783 - 793MHz (5MHz Bandwidth)





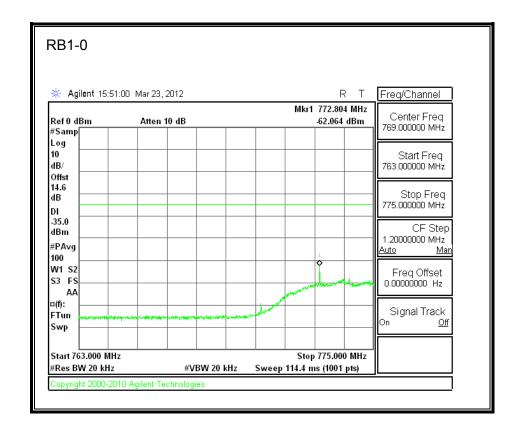


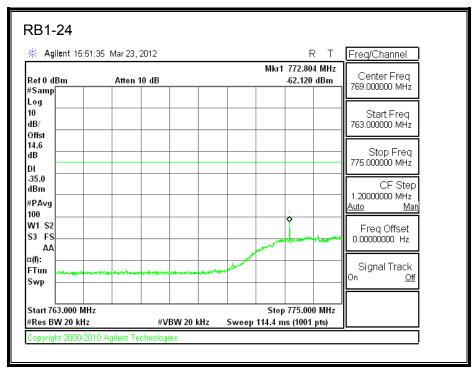


REPORT NO: 11U14140-2 DATE: MARCH 26, 2012 EUT: CELLULAR/PCS GSM/GPRS/EDGE/CDMA/EDO/WCDMA/HSPA AND

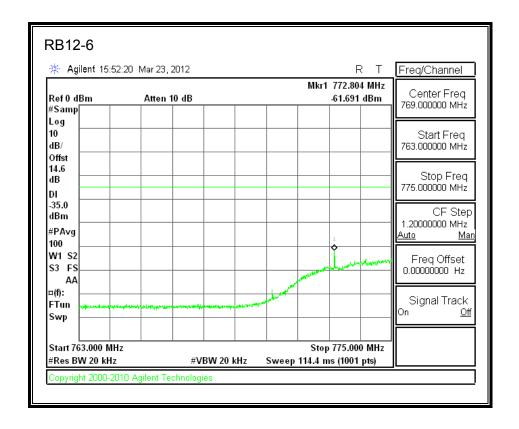
700MHZ LTE WIRELESS MODULE FCC ID: N7NMC7750, N7NMC7750-L

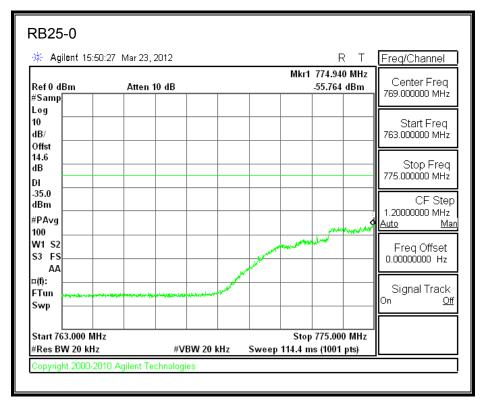
LTE QPSK 784.5MHz Band 13, 763 - 775MHz (5MHz Bandwidth)





Page 53 of 81



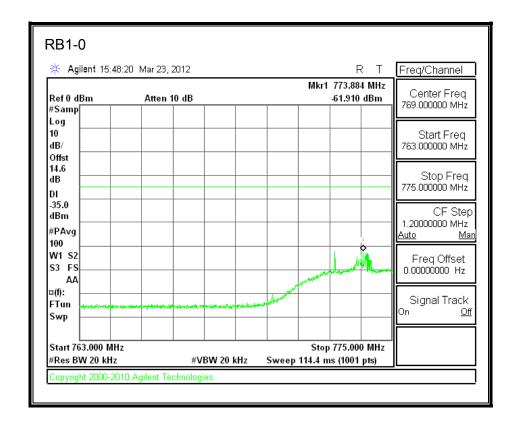


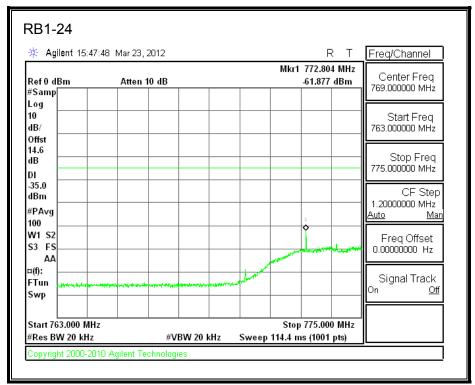
REPORT NO: 11U14140-2 DATE: MARCH 26, 2012 EUT: CELLULAR/PCS GSM/GPRS/EDGE/CDMA/EDO/WCDMA/HSPA AND

FCC ID: N7NMC7750, N7NMC7750-L

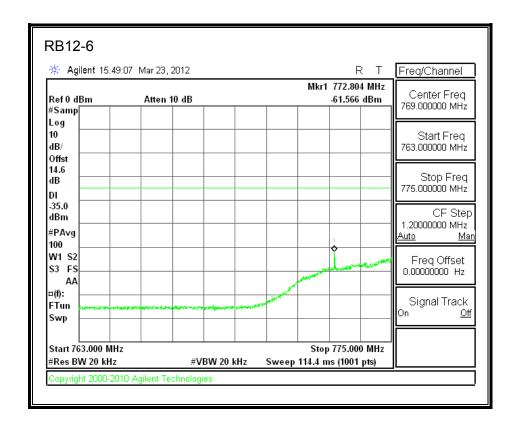
700MHZ LTE WIRELESS MODULE

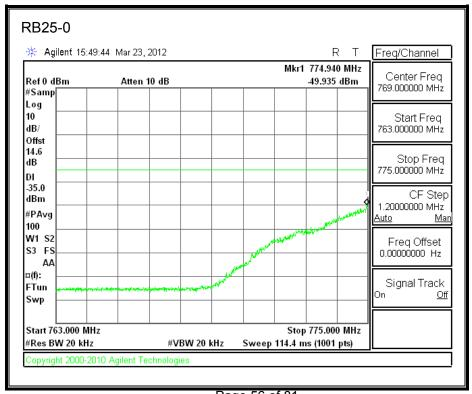
LTE 16QAM 784.5MHz Band 13, 763-775MHz (5MHz Bandwidth)





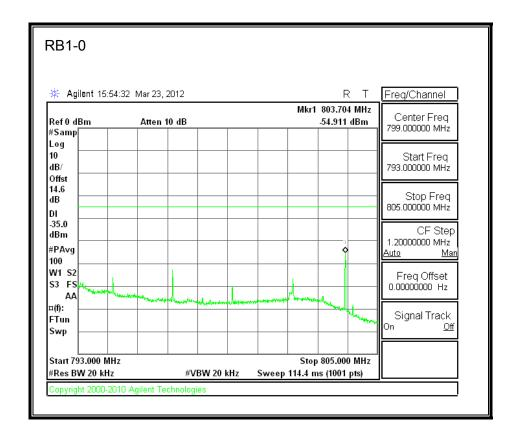
Page 55 of 81

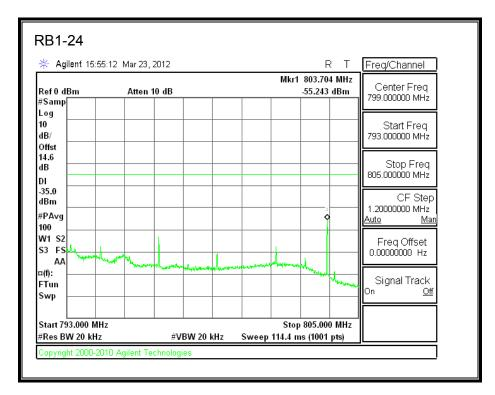




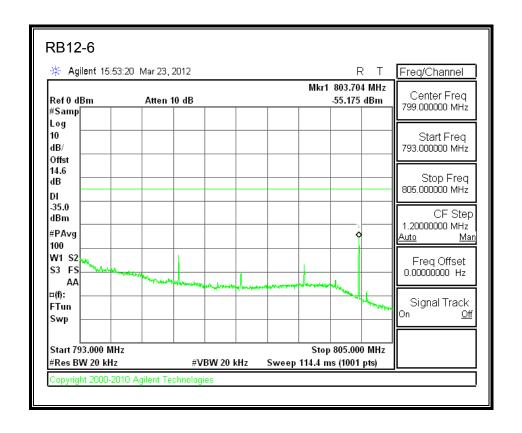
700MHZ LTE WIRELESS MODULE FCC ID: N7NMC7750, N7NMC7750-L

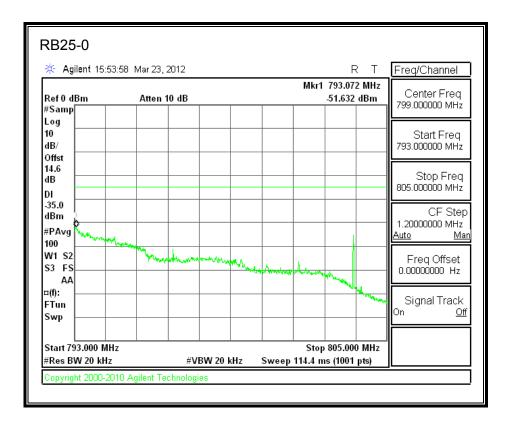
LTE QPSK 784.5MHz Band 13, 793 - 805MHz (5MHz Bandwidth)



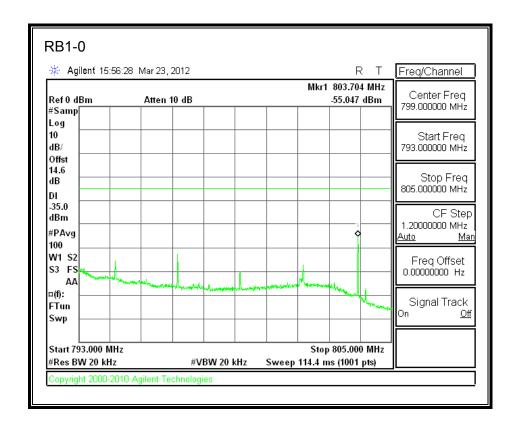


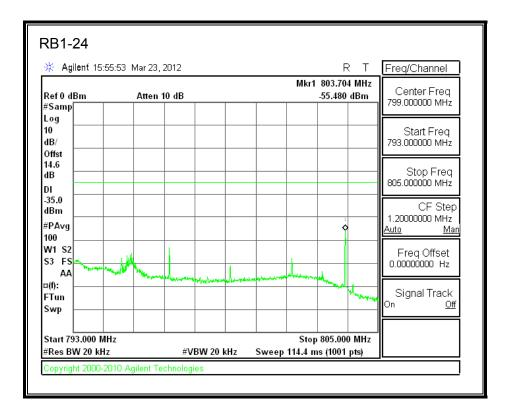
TEL: (510) 771-1000

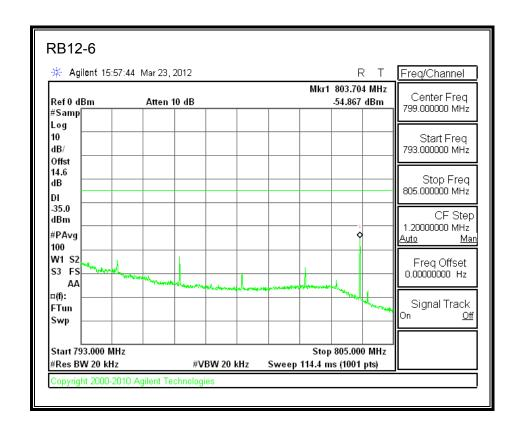


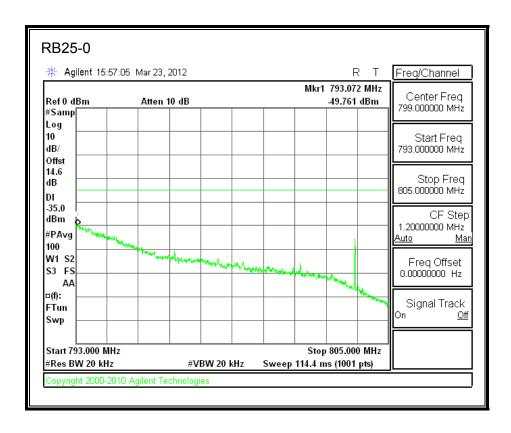


LTE 16QAM 784.5MhZ Band 13, 793 - 805MHz (5MHz Bandwidth)









REPORT NO: 11U14140-2 DATE: MARCH 26, 2012

EUT: CELLULAR/PCS GSM/GPRS/EDGE/CDMA/EDO/WCDMA/HSPA AND

700MHZ LTE WIRELESS MODULE FCC ID: N7NMC7750, N7NMC7750-L

7.2. OUT OF BAND EMISSIONS

RULE PART(S)

FCC: §2.1051, §27.53

LIMITS

The power of any emission outside of the authorized operating frequency ranges must be attenuated below the transmitting power (P) by a factor of at least 43 + 10 log (P) dB.

TEST PROCEDURE

The RF output of the transmitter was connected to a spectrum analyzer through a calibrated coaxial cable. Sufficient scans were taken to show the out-of-band Emissions, if any, up to 10th harmonic. Multiple sweeps were recorded in maximum hold mode using a peak detector to ensure that the worst-case emissions were caught.

For each out of band emissions measurement:

- Set display line at -13 dBm
- Set RBW & VBW to 100 kHz for the measurement below 1 GHz, and 1 MHz for the measurement above 1 GHz.

MODES TESTED

• LTE BAND 13

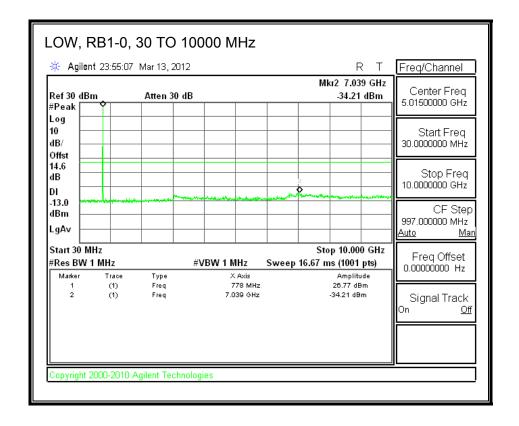
RESULTS

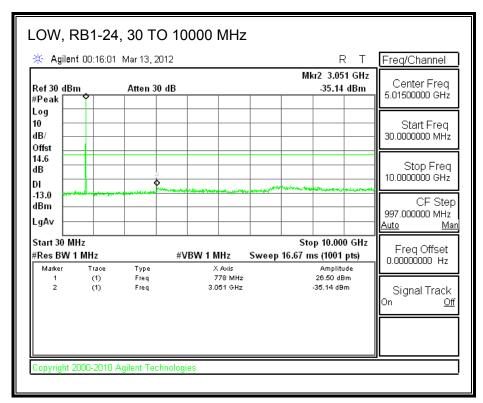
REPORT NO: 11U14140-2 DATE: MARCH 26, 2012

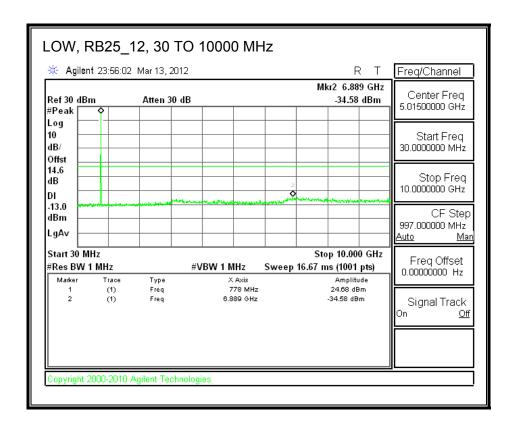
EUT: CELLULAR/PCS GSM/GPRS/EDGE/CDMA/EDO/WCDMA/HSPA AND

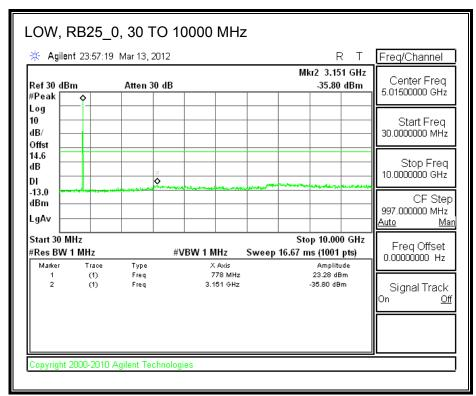
700MHZ LTE WIRELESS MODULE FCC ID: N7NMC7750, N7NMC7750-L

LTE QPSK Band 13 (5MHz BAND WIDTH)



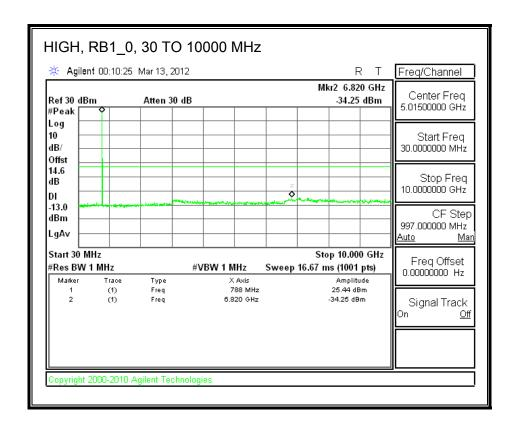


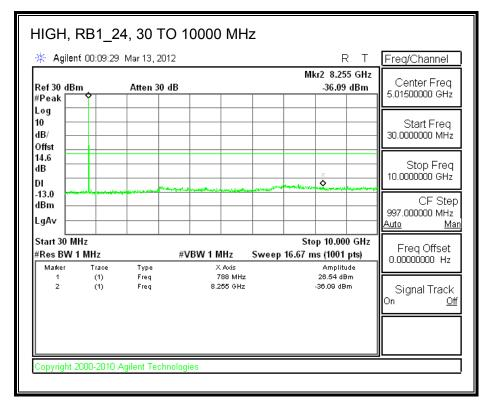




REPORT NO: 11U14140-2 DATE: MARCH 26, 2012 EUT: CELLULAR/PCS GSM/GPRS/EDGE/CDMA/EDO/WCDMA/HSPA AND

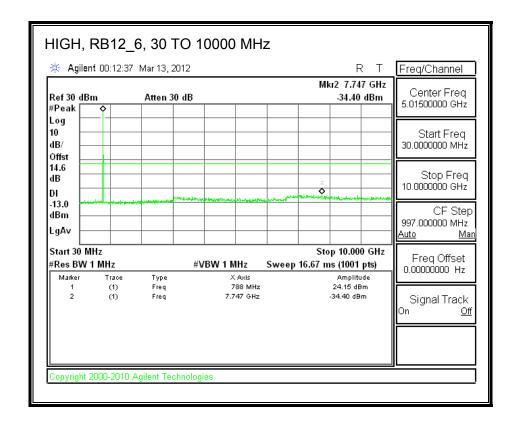
700MHZ LTE WIRELESS MODULE FCC ID: N7NMC7750, N7NMC7750-L

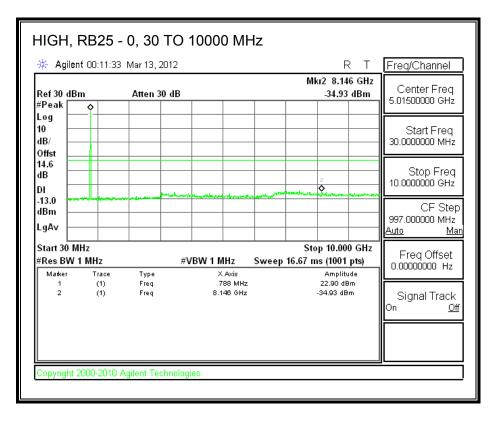




REPORT NO: 11U14140-2 DATE: MARCH 26, 2012 EUT: CELLULAR/PCS GSM/GPRS/EDGE/CDMA/EDO/WCDMA/HSPA AND

700MHZ LTE WIRELESS MODULE FCC ID: N7NMC7750, N7NMC7750-L



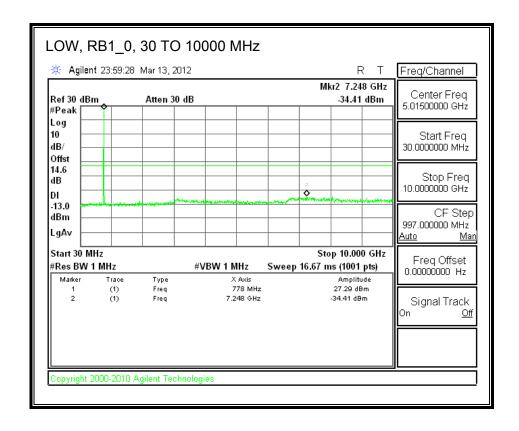


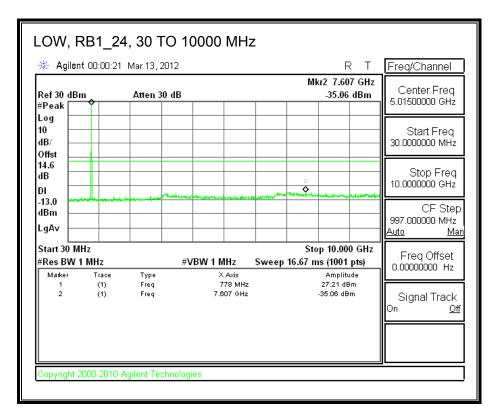
REPORT NO: 11U14140-2 DATE: MARCH 26, 2012

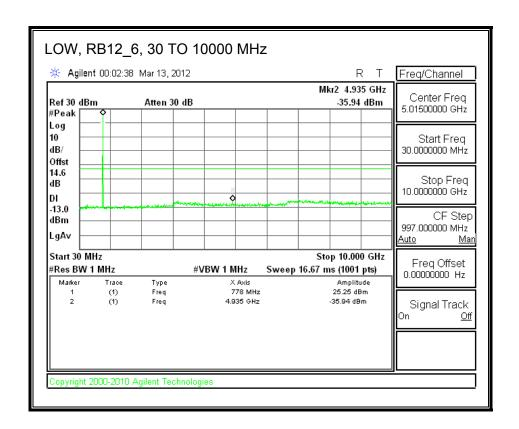
EUT: CELLULAR/PCS GSM/GPRS/EDGE/CDMA/EDO/WCDMA/HSPA AND

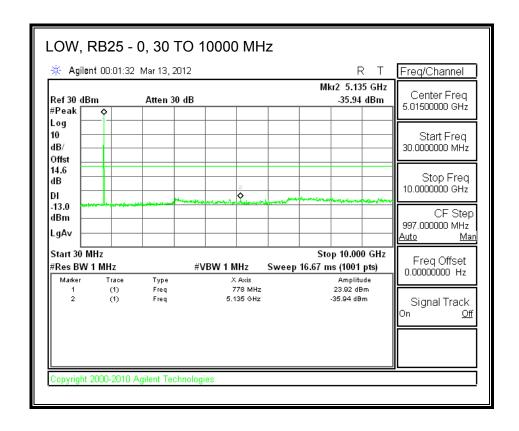
700MHZ LTE WIRELESS MODULE FCC ID: N7NMC7750, N7NMC7750-L

LTE 16QAM Band 13 (5MHz BAND WIDTH)



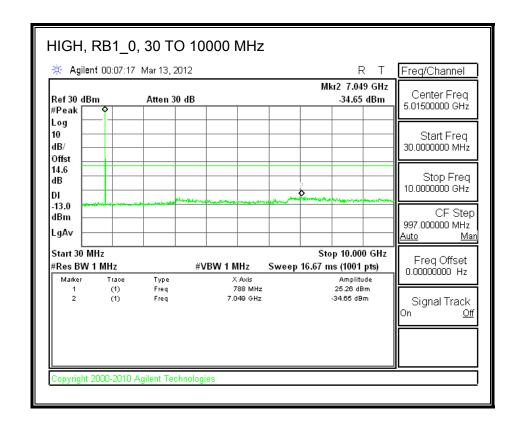


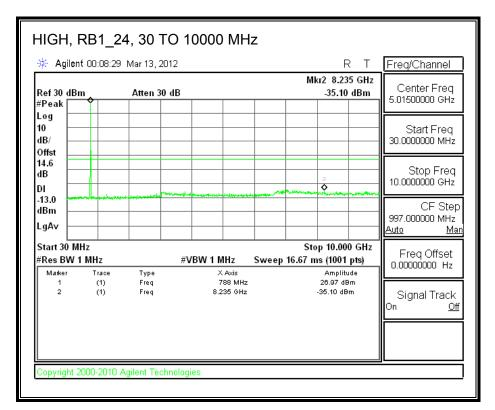




REPORT NO: 11U14140-2 DATE: MARCH 26, 2012 EUT: CELLULAR/PCS GSM/GPRS/EDGE/CDMA/EDO/WCDMA/HSPA AND

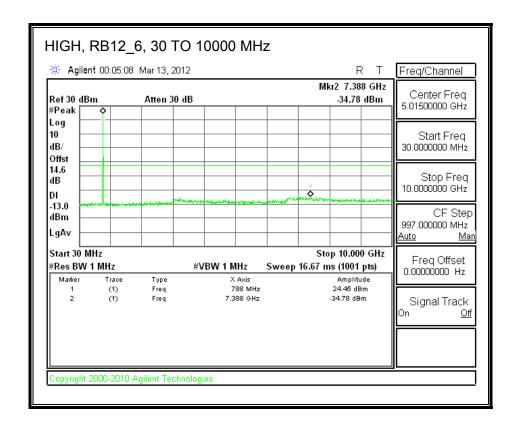
700MHZ LTE WIRELESS MODULE FCC ID: N7NMC7750, N7NMC7750-L

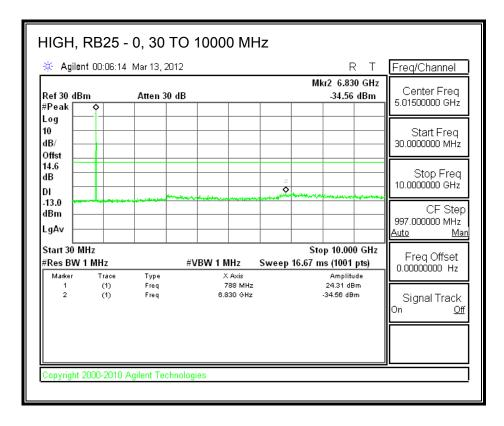




REPORT NO: 11U14140-2 DATE: MARCH 26, 2012 EUT: CELLULAR/PCS GSM/GPRS/EDGE/CDMA/EDO/WCDMA/HSPA AND

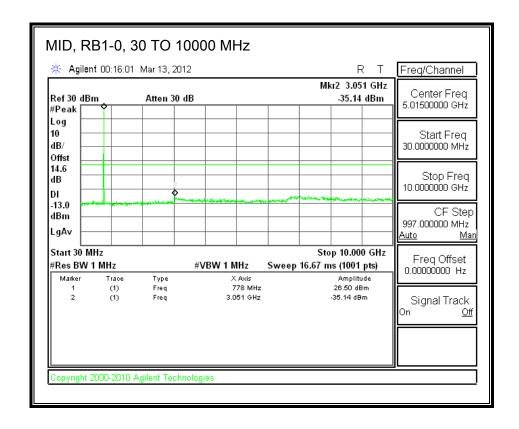
700MHZ LTE WIRELESS MODULE FCC ID: N7NMC7750, N7NMC7750-L

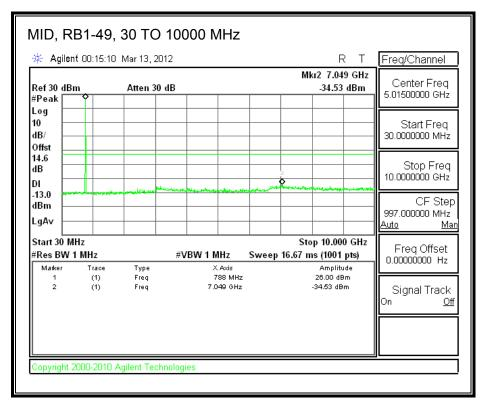




TEL: (510) 771-1000

LTE QPSK Band 13 (10MHz BAND WIDTH)

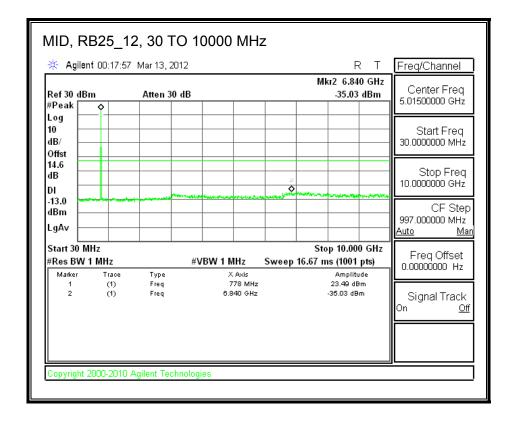


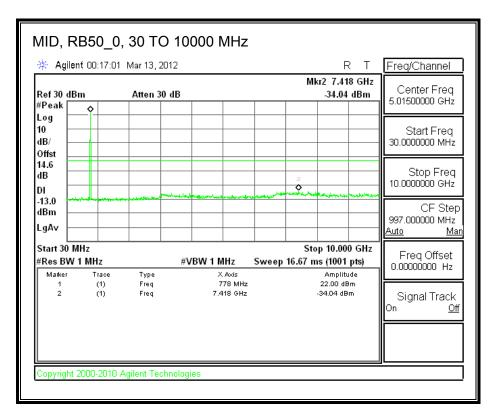


REPORT NO: 11U14140-2 DATE: MARCH 26, 2012 EUT: CELLULAR/PCS GSM/GPRS/EDGE/CDMA/EDO/WCDMA/HSPA AND

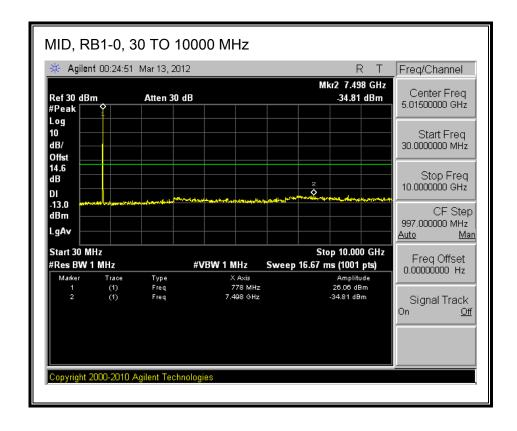
FCC ID: N7NMC7750, N7NMC7750-L

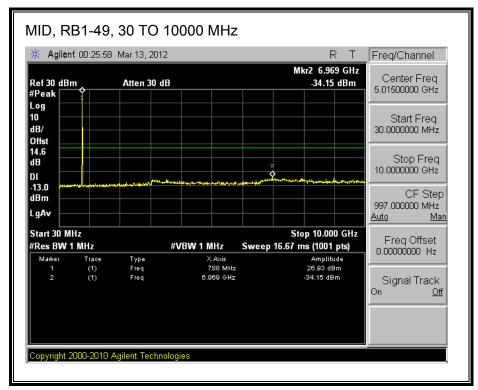
700MHZ LTE WIRELESS MODULE

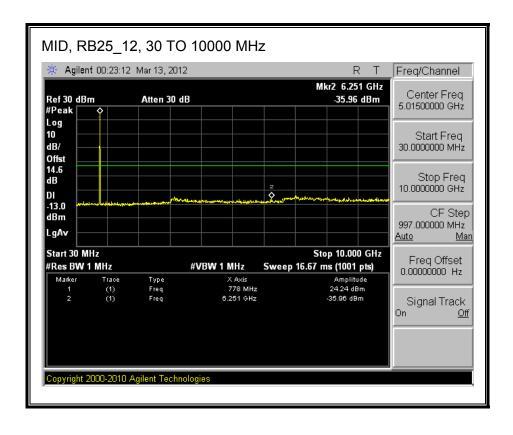


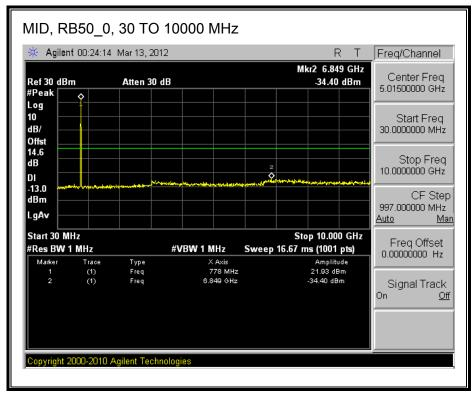


LTE 16QAM Band 13 (10MHz BAND WIDTH)









REPORT NO: 11U14140-2 DATE: MARCH 26, 2012

EUT: CELLULAR/PCS GSM/GPRS/EDGE/CDMA/EDO/WCDMA/HSPA AND

700MHZ LTE WIRELESS MODULE FCC ID: N7NMC7750, N7NMC7750-L

8. RADIATED TEST RESULTS

8.1. FIELD STRENGTH OF SPURIOUS RADIATION

RULE PART(S)

FCC: §2.1053, §27.53.

LIMIT

§27.53 (g) For operations in the 698–746 MHz band, the power of any emission outside a licensee's frequency band(s) of operation shall be attenuated below the transmitter power (P) within the licensed band(s) of operation, measured in watts, by at least 43 + 10 log (P) dB.

TEST PROCEDURE

For Cellular equipment - Compliance with these rules is based on the use of measurement instrumentation employing a resolution bandwidth of 100 kHz or greater. In the 1 MHz bands immediately outside and adjacent to the frequency block a resolution bandwidth of at least one percent of the emission bandwidth of the fundamental emission of the transmitter may be employed. A narrower resolution bandwidth is permitted in all cases to improve measurement accuracy provided the measured power is integrated over the full required measurement bandwidth (i.e. 100 kHz or 1 percent of emission bandwidth, as specified). The emission bandwidth is defined as the width of the signal between two points, one below the carrier center frequency and one above the carrier center frequency, outside of which all emissions are attenuated at least 26 dB below the transmitter power.

For PCS equipment - Compliance with these rules is based on the use of measurement instrumentation employing a resolution bandwidth of 1 MHz or greater. However, in the 1 MHz bands immediately outside and adjacent to the frequency block a resolution bandwidth of at least one percent of the emission bandwidth of the fundamental emission of the transmitter may be employed. A narrower resolution bandwidth is permitted in all cases to improve measurement accuracy provided the measured power is integrated over the full required measurement bandwidth (i.e. 1 MHz or 1 percent of emission bandwidth, as specified). The emission bandwidth is defined as the width of the signal between two points, one below the carrier center frequency and one above the carrier center frequency, outside of which all emissions are attenuated at least 26 dB below the transmitter power.

MODES TESTED

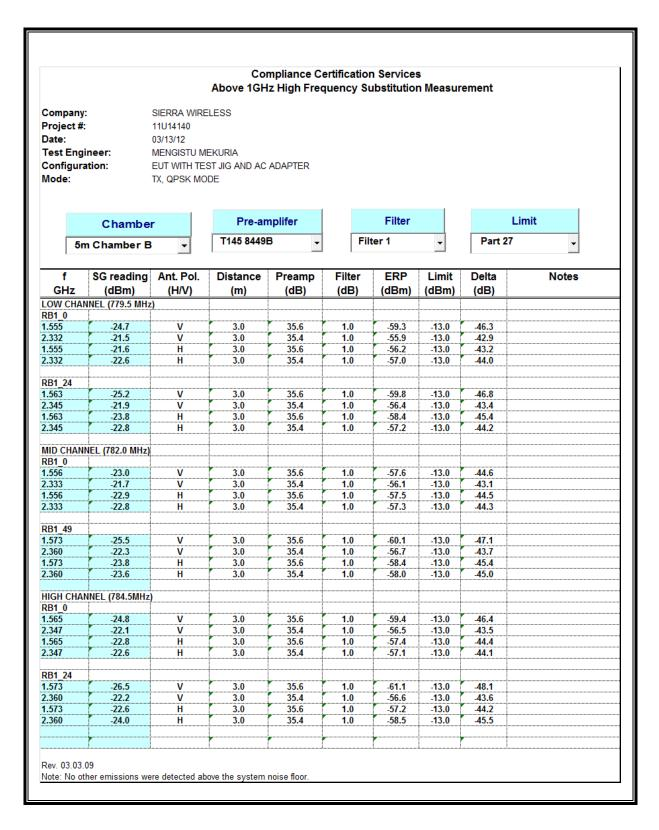
• LTE BAND 13

REPORT NO: 11U14140-2 DATE: MARCH 26, 2012

EUT: CELLULAR/PCS GSM/GPRS/EDGE/CDMA/EDO/WCDMA/HSPA AND

700MHZ LTE WIRELESS MODULE FCC ID: N7NMC7750, N7NMC7750-L

ERP LTE QPSK Band 13 (5 & 10MHz BAND WIDTH)

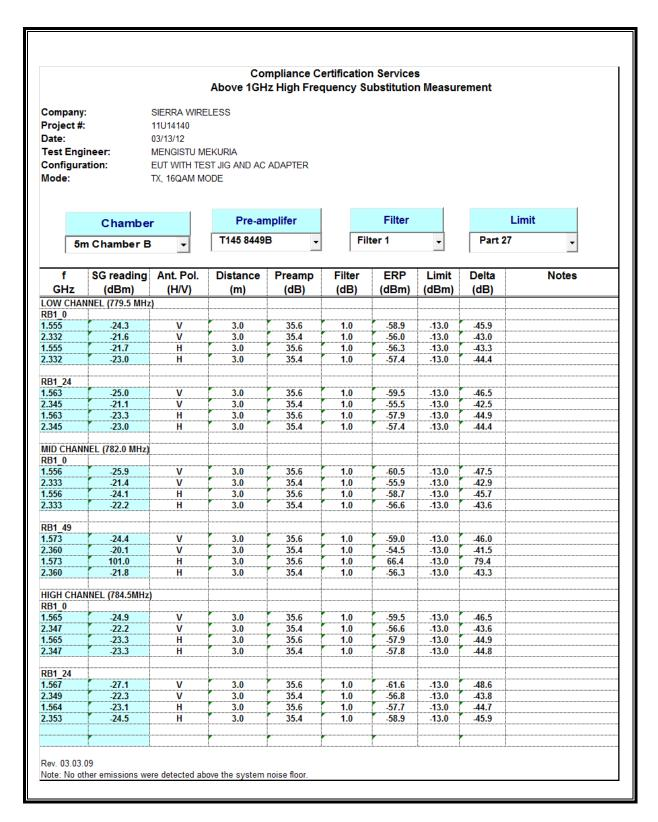


REPORT NO: 11U14140-2 DATE: MARCH 26, 2012 EUT: CELLULAR/PCS GSM/GPRS/EDGE/CDMA/EDO/WCDMA/HSPA AND

700MHZ LTE WIRELESS MODULE

FCC ID: N7NMC7750, N7NMC7750-L

ERP LTE 16QAM Band 13 (5 & 10MHz BAND WIDTH)



REPORT NO: 11U14140-2 DATE: MARCH 26, 2012

EUT: CELLULAR/PCS GSM/GPRS/EDGE/CDMA/EDO/WCDMA/HSPA AND

700MHZ LTE WIRELESS MODULE FCC ID: N7NMC7750, N7NMC7750-L

9. FREQUENCY STABILITY

RULE PART(S)

FCC: §27.54

LIMITS

§27.54 - The frequency stability shall be sufficient to ensure that the fundamental emissions stay within the authorized bands of operation.

TEST PROCEDURE

Use Agilent 8960 and CMW 500 with Frequency Error measurement capability.

- Temp. = -20° to $+50^{\circ}$ C
- Voltage = 115 Vac (85% 115%)

•

Frequency Stability vs Temperature:

The EUT is place inside a temperature chamber. The temperature is set to 20°C and allowed to stabilize. After sufficient soak time, the transmitting frequency error is measured. The temperature is increased by 10 degrees, allowed to stabilize and soak, and then the measurement is repeated. This is repeated until +50°C is reached.

Frequency Stability vs Voltage:

The peak frequency error is recorded (worst-case).

MODES TESTED

• LTE BAND 13

RESULTS

See the following pages.

REPORT NO: 11U14140-2 DATE: MARCH 26, 2012

EUT: CELLULAR/PCS GSM/GPRS/EDGE/CDMA/EDO/WCDMA/HSPA AND

700MHZ LTE WIRELESS MODULE FCC ID: N7NMC7750, N7NMC7750-L

LTE BAND 13, QPSK MODULATION - MID CHANNEL

Reference Frequency: Cellular Mid Channel 781.99999486MHz @ 20°C Limit: to stay +- 2.5 ppm = 1955.000 Hz				
Power Supply	Environment	Frequency Deviation Measureed with Time Elapse		
(Vdc)	Temperature (°C)	(MHz)	Delta (ppm)	Limit (ppm)
5.00	50	781.9999951	0.000	2.5
5.00	40	781.9999954	-0.001	2.5
5.00	30	781.9999957	-0.001	2.5
5.00	20	781.9999949	0.000	2.5
5.00	10	781.9999951	0.000	2.5
5.00	0	781.9999956	-0.001	2.5
5.00	-10	781.9999956	-0.001	2.5
5.00	-20	781.9999956	-0.001	2.5
5.00	-30	781.9999954	-0.001	2.5

Reference Frequency: Cellular Mid Channel 836.600004MHz @ 20°C					
Limit: to stay +- 2.5 ppm = 1955.000 Hz					
Power Supply	Environment	Frequency Deviation Measureed with Time Elapse			
(Vdc)	Temperature (°C)	(MHz)	Delta (ppm)	Limit (ppm)	
100%	20	781.9999949	0	2.5	
85%	20	781.9999940	0.001	2.5	
115%	20	781.9999954	-0.001	2.5	

LTE BAND 13, 16QAM MODULATION - MID CHANNEL

Reference Frequency: Cellular Mid Channel 782.00000522MHz @ 20°C Limit: to stay +- 2.5 ppm = 1955.000 Hz				
	Emilit: to	3tay +- 2.3 ppin =	1333.000	112
Power Supply	Environment	Frequency Deviation Measureed with Time Elapse		
(Vdc)	Temperature (°C)	(MHz)	Delta (ppm)	Limit (ppm)
5.00	50	782.0000058	-0.001	2.5
5.00	40	782.0000053	0.000	2.5
5.00	30	782.0000052	0.000	2.5
5.00	20	782.0000052	0	2.5
5.00	10	782.0000049	0.000	2.5
5.00	0	782.0000044	0.001	2.5
5.00	-10	782.0000044	0.001	2.5
5.00	-20	782.0000044	0.001	2.5
5.00	-30	781.9999957	0.012	2.5

Reference Frequency: Cellular Mid Channel 836.600004MHz @ 20°C				
Limit: to stay +- 2.5 ppm = 1955.000 Hz				
Power Supply	Environment	Frequency Deviation Measureed with Time Elapse		
(Vdc)	Temperature (°C)	(MHz)	Delta (ppm)	Limit (ppm)
100%	20	782.0000052	0	2.5
85%	20	782.0000047	0.001	2.5
115%	20	782.0000051	0.000	2.5