
#### 13.1.1. ATENNA LOCATIONS AND SEPARATION DISTANCES




DATE: June 2, 2011


IC: 2417C-AC313U

# 14. TEST SETUP PHOTOS

1\_HORIZONTAL-UP / 180° w/ 0.5 cm separation distance (Inserted to Lenovo laptop, T60)



2\_HORIZONTAL-DOWN / 180°w/ 0.5 cm separation distance (**Worst-case**) (w/ short USB cable connected to Lenovo Laptop, T60)



Page 63 of 66

DATE: June 2, 2011

IC: 2417C-AC313U

ENICIA STREET, FREMONT, CA 94538, USA TEL: (510) 771-1000 FAX: (510) 6
This report shall not be reproduced except in full, without the written approval of UL CCS.

# 3 VERTICAL-FRONT / 180° w/ 0.5 cm separation distance (w/ short USB cable connected to Lenovo Laptop, T60)



4\_VERTICAL-BACK / 180° w/ 0.5 cm separation distance (Inserted to Lenovo laptop, T60)



DATE: June 2, 2011

IC: 2417C-AC313U

DATE: June 2, 2011 IC: 2417C-AC313U

### 5 TIP / 180° w/ 0.5 cm separation distance (w/ short USB cable connected to Lenovo Laptop, T60)



# 15. EUT EXTERNAL PHOTO





**USB - Horizontal Down** 



**END OF REPORT**