



# **Annex C Photo documentation**

Appendix to Test Report No.: 1-1035/15-01-11



#### **Testing Laboratory**

#### **CETECOM ICT Services GmbH**

Untertürkheimer Straße 6 – 10 66117 Saarbrücken/Germany Phone: + 49 681 5 98 - 0 Fax: + 49 681 5 98 - 9075 Internet: http://www.cetecom.com

e-mail: ict@cetecom.com

#### **Accredited Test Laboratory:**

The testing laboratory (area of testing) is accredited according to DIN EN ISO/IEC 17025 (2005) by the Deutsche Akkreditierungsstelle GmbH (DAkkS)

The accreditation is valid for the scope of testing procedures as stated in the accreditation certificate with the registration number: D-PL-12076-01-01



Photo 1: Measurement System DASY 5



Photo 2: DUT - front view





Photo 3: DUT - front view - lens removed (Cover attached)



Photo 4: DUT - topside view





Photo 5: DUT - right side view



Photo 6: DUT - rear view






Photo 7: Accessory - plastic cover



Photo 8: DUT - top side with plastic cover attached






Photo 9: Accessory - metal cover



Photo 10: Accessory - metal cover



Photo 11: DUT - top side with metal cover attached



Photo 12: Accessory - thumb support





Photo 13: DUT - top side with thumb support attached



Photo 14: Accessory - Visoflex





Photo 15: Accessory - Visoflex



Photo 16: Accessory - Visoflex



Photo 17: DUT - top side with Visoflex attached



Photo 18: DUT - bottom side view





Photo 19: DUT - bottom side view - opened (battery attached)



Photo 20: DUT - bottom side view - opened (battery removed)



Photo 21: Battery - front view



Photo 22: Battery - rear view





Photo 23: Battery - side view



Photo 24: Accessory - hand grip black





Photo 25: Accessory - hand grip black



Photo 26: Accessory - hand grip black (label)



Photo 27: DUT - front view with hand grip black attached



Photo 28: DUT - bottom side view with hand grip black attached





Photo 29: Accessory - hand grip silver



Photo 30: Accessory - hand grip silver





Photo 31: Accessory - hand grip silver (label)



Photo 32: DUT - front view with hand grip silver attached





Photo 33: DUT - bottom view with hand grip silver attached



Photo 34: Test position - rear side with 0mm distance



Photo 35: Test position - rear side tilted 30° with 0mm distance



Photo 36: Test position - rear side tilted 30° with 0mm distance (close up) -no accessory attached



Photo 37: Test position - rear side tilted 30° (0mm) with plastic cover attached



Photo 38: Test position - rear side tilted 30° (0mm) with metal cover attached



Photo 39: Test position - rear side tilted 30° (0mm) with Visoflex attached



Photo 40: Test position - rear side tilted 30° (0mm) with hand grip silver attached



Photo 41: Test position - rear side tilted 30° (0mm) with hand grip black attached



Photo 42: Test position - bottom side (0mm)



Photo 43: Test position - top side (0mm)



Photo 44: Test position - front side with 0mm distance (lens removed, cover attached)






Photo 45: Test position - right side with 0mm distance

