


SAR Test Setup Photographs





Brain Setup (The front surface with belt-clip to phantom 0mm)


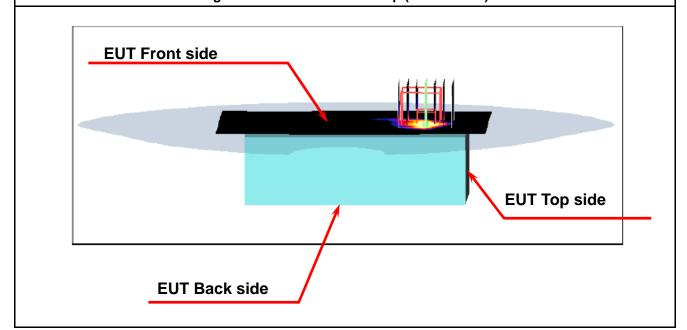


Figure 2. Head SAR Test Setup (Flat Section)





Muscle Setup (The front surface with belt-clip and Headset to phantom 0mm)


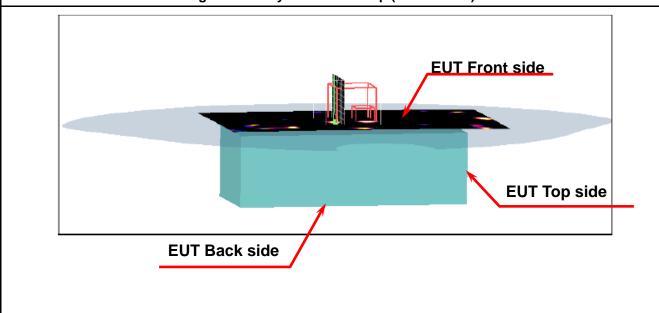


Figure 3. Body SAR Test Setup (Flat Section)



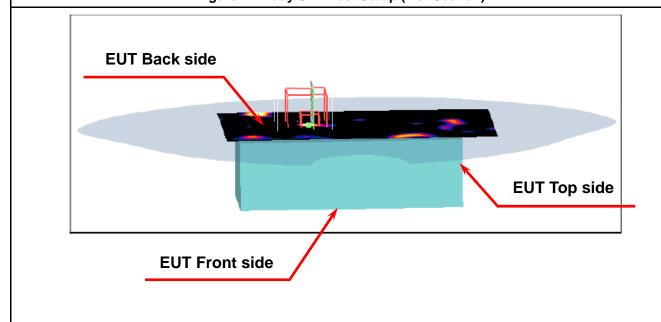
Report Number: 1109FS14-04 Page 3 of 5



Muscle Setup (The back surface with belt-clip and Headset to phantom 0mm)



Figure 4. Body SAR Test Setup (Flat Section)



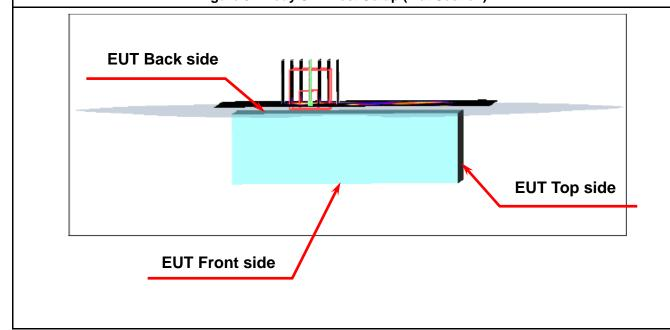
Report Number: 1109FS14-04



Muscle Setup (The back surface with Headset to phantom 0mm)



Figure 5. Body SAR Test Setup (Flat Section)



Report Number: 1109FS14-04