Measurement of Maximum Permissible Exposure

1. Foreword

In adopt with the Human Exposure IEEE C95.1, and according to the FCC 1.1310. The *Maximum Permissible Exposure (MPE)* is obligated to measure in order to prove the safety of radiation harmfulness to the human body.

The *Gain* of the antenna used is measured in an *Anechoic chamber*. The *maximum total power* to the antenna is to be recorded. By adopting the *Friis Transmission Formula* and the *power* gain of the antenna, we can find the distance right away from the product, where the limit of the MPE is.

2. Description of EUT

FCC ID : MSQWL330G

Product name: Pocket Wireless Access Point

Model name : WL-330g

Classification: Mobile Device

(i) Under normal use condition, the antenna is at least 20cm away

from the user;

(ii) Warning statement for keeping 20cm separation distance and the

prohibition of operating next to the person has been printed in the

user's manual

Frequency Range : 2.412 GHz ~ 2.462GHz

Supported Channel: 11 Channels

Modulation Skill: DBPSK, DQPSK, CCK, OFDM

Power Type : Powered by the adapter,

Model: DSA-0051-03 FCH 40100F

I/P: 100-240VAC, 50/60Hz, 0.2A; O/P: 4VDC, 1.0A 188cm length, non-shielded, incorporates a ferrite core

3. Limits for Maximum Permissible Exposure (MPE)

Frequency Range (MHz)	Electric Field Strength (V/m)	Magnetic Filed Strength (H) (A/m)	Power Density (S) (mW/cm2)	Averaging Time $ E ^2, H ^2 \text{ or } S$ (minutes)
(A) Limits for Occupational/Controlled Exposure				
0.3-3.0	614	1.63	100	6
3.0-30	1842/f	4.89/f	900/f ²	6
30-300	61.4	0.163	1.0	6
300-1500		-	f/300	6
1500-100,000			5	6
(B) Limits for General Population/Uncontrolled Exposure				
0.3-1.34	614	1.63	100	30
1.34-30	824/f	2.19/f	$180/f^2$	30
30-300	27.5	0.073	0.2	30
300-1500			f/1500	30
1500-100,000			1.0	30

[The EUT is tested in transmit and receive modes and in the first, middle and the last channel separately. The following shows only our observation have the greatest emissions.]

According to OET BULLETIN 56 Fourth Edition/August 1999, Equation for Predicting RF Fields:

Friis Transmission Formula:
$$S = \frac{PG}{4pR^2} = \frac{191.867 \times 1.3335}{4p(20)^2} = 0.05090 mW/cm^2$$

Estimated safe separation: $R = \sqrt{\frac{PG}{4p}} = \sqrt{\frac{191.867 \times 1.3335}{4p}} = 4.512 cm$

Remarks: "The safe estimated separation that the user must maintain from the antenna is at least 4.512 cm."

Where: S = power density (in appropriate units, e.g. mW/cm2)

P = power input to the antenna (in appropriate units, e.g., mW)

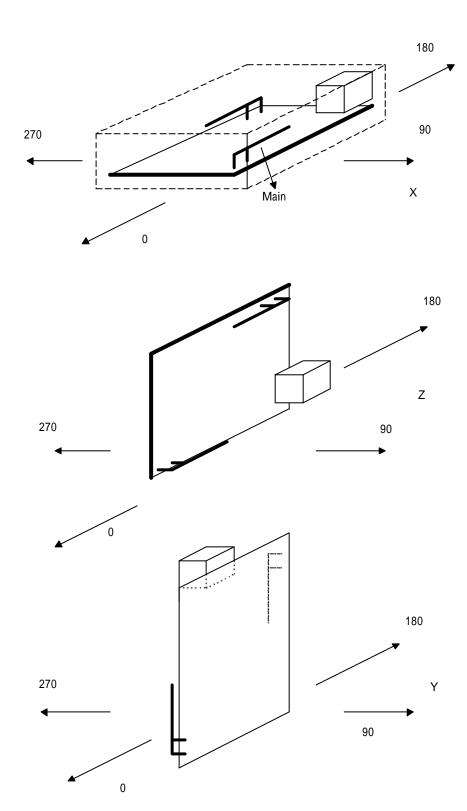
G = power gain of the antenna in the direction of interest relative to an isotropic radiator

R = distance to the center of radiation of the antenna (appropriate units, e.g., cm)

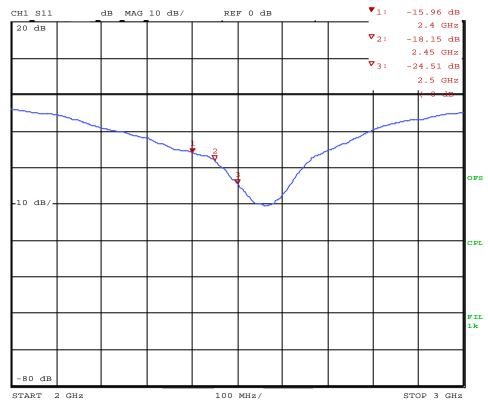
The *Numeric gain G* of antenna with a gain specified in dB is determined by:

$$G = Log^{-1} (dB \text{ antenna gain } / 10)$$

$$G = Log^{-1} (1.25 / 10) = 1.3335$$

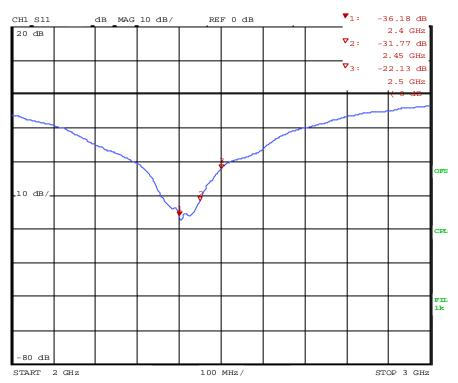


1. without covering



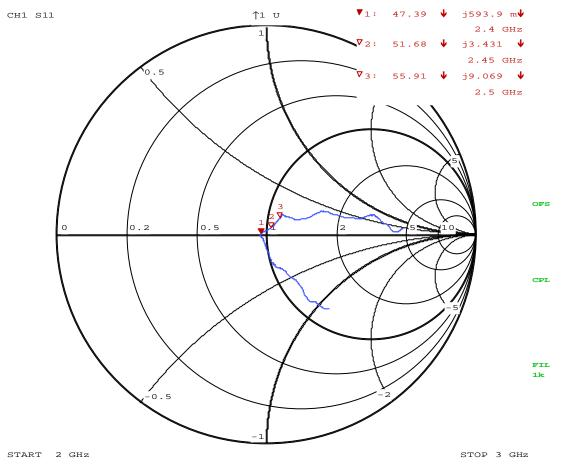
Date: 27.AUG.03 06:49:40

2. with covering



Date: 27.AUG.03 06:50:41

3. Smith Chart



Date: 27.AUG.03 08:38:17

