### Eee PC

# (ID: MSQE15NE785)

## Test Photograph of CE&RE

Test Mode: Transmitting Description: Front View of Conducted Emission Test Setup




#### Test Mode: Transmitting Description: Back View of Conducted Emission Test Setup



Test Mode : Transmitting Description : Front View of Radiated Emission Test Setup for Below 1GHz




Test Mode : Transmitting Description : Back View of Radiated Emission Test Setup for Below 1GHz



Test Mode : Transmitting Description : Front View of Radiated Emission Test Setup for 1~18GHz



Test Mode : Transmitting Description : Back View of Radiated Emission Test Setup for 1~18GHz




Test Mode : Transmitting Description : Front View of Radiated Emission Test Setup for Above 18GHz



#### Test Mode : Transmitting

Description : Back View of Radiated Emission Test Setup for Above 18GHz





#### Appendix C. Test Setup Photographs & EUT Photographs Test Setup Photographs

been entered and enter entered and entered

**EUT Bottom** 

Note: The positions used in the measurements were according to IEEE 1528-2003.