

Appendix A. Test Photos

FCC ID: MQ4WM5800 Page No. : A1 of A8





1. Photographs of Conducted Emissions Test Configuration

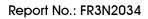


FRONT VIEW




REAR VIEW

FCC ID: MQ4WM5800 Page No. : A2 of A8

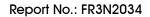






SIDE VIEW

FCC ID: MQ4WM5800 Page No. : A3 of A8





2. Photographs of Radiated Emissions Test Configuration

Test Configuration: $9kHz \sim 30MHz$ / Test Mode: Mode 2

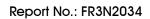


FRONT VIEW



REAR VIEW

FCC ID: MQ4WM5800 Page No. : A4 of A8





Test Configuration: 30MHz~1GHz / Test Mode: Mode 2




FRONT VIEW




REAR VIEW

FCC ID: MQ4WM5800 Page No. : A5 of A8









SIDE VIEW

FCC ID: MQ4WM5800 Page No. : A6 of A8





Test Configuration: Above 1GHz / Test Mode: Mode 2

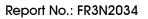


FRONT VIEW




REAR VIEW

FCC ID: MQ4WM5800 Page No. : A7 of A8







SIDE VIEW

FCC ID: MQ4WM5800 Page No. : A8 of A8