
6. PHOTOGRAPHS

6.1. Photos of Radiated Measurement at Semi-Anechoic Chamber 6.1.1. Frequency Range 30MHz~1GHz (With Host: VIZIO XVT553SV)



FRONT VIEW OF RADIATED MEASUREMENT



BACK VIEW OF RADIATED MEASUREMENT





FRONT VIEW OF RADIATED MEASUREMENT

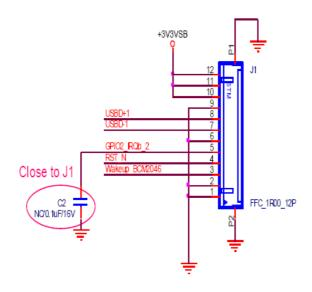


BACK VIEW OF RADIATED MEASUREMENT

APPENDIX

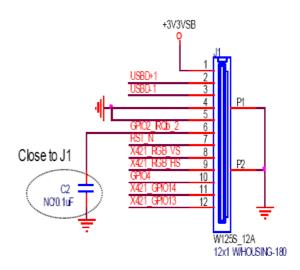
Schematic (J1 pine define different)

VIA schematic



Connector is FFC type

VIA2 schematic



Connector is Normal type

