7. PHOTOGRAPHS

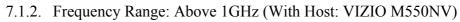
7.1. Photos of Radiated Measurement at Semi-Anechoic Chamber 7.1.1. Frequency Range 30MHz~1GHz (With Host: VIZIO M550NV)



FRONT VIEW OF RADIATED MEASUREMENT



BACK VIEW OF RADIATED MEASUREMENT






FRONT VIEW OF RADIATED MEASUREMENT



BACK VIEW OF RADIATED MEASUREMENT

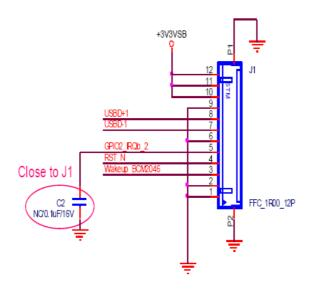
7.2. Photo of Maximum Peak Output Power Measurement



APPENDIX

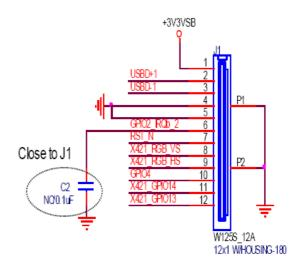
Schematic (J1 pine define different)

VIA schematic



Connector is FFC type

VIA2 schematic



Connector is Normal type

