



Test Report No : FA8N2104

Appendix D - Product Photos






Test Report No : FA8N2104








Remark: Sample A is composed of Panel 1200 cd/m^2 and Battery_7800mA. Sample B is composed of Panel 500 cd/m^2 and Battery_5200mA.



Appendix E - Test Setup Photos



Top Side with 0cm Gap for Sample A



Top Side with 0cm Gap for Sample A





Bottom Side with 0cm Gap for Sample A



Rear Side with 0cm Gap for Sample A






Right Side with 0cm Gap for Sample A




Right Side with 0cm Gap for Sample A






Left Side with 0cm Gap for Sample A



Left Side with 0cm Gap for Sample A





Notebook Bottom touch for Sample A



Notebook Bottom touch for Sample A






Top Side with 0cm Gap for Sample B



Top Side with 0cm Gap for Sample B





Left Side with 0cm Gap for Sample B



Left Side with 0cm Gap for Sample B