### Report No.: FR881429ZA


# **Appendix A. Test Photos**

Page No. : A1 of A6 FCC ID : MAU034

## 1. Photographs of Conducted Emissions Test Configuration




**FRONT VIEW** 



**REAR VIEW** 

Page No. : A2 of A6 FCC ID : MAU034




SIDE VIEW


Page No. : A3 of A6 FCC ID : MAU034

### 2. Photographs of Radiated Emissions Test Configuration

For radiated emissions 9kHz~30MHz




**FRONT VIEW** 




**REAR VIEW** 

Page No. : A4 of A6 FCC ID : MAU034

### For radiated emissions 30MHz~1GHz




**FRONT VIEW** 




**REAR VIEW** 

Page No. : A5 of A6 FCC ID : MAU034

### For radiated emissions above 1GHz



### **FRONT VIEW**



**REAR VIEW** 

Page No. : A6 of A6 FCC ID : MAU034