### **NCL CALIBRATION LABORATORIES**

Calibration File No.: CP-691

Client.: Wistron

## CERTIFICATE OF CALIBRATION

It is certified that the equipment identified below has been calibrated in the NCL CALIBRATION LABORATORIES by qualified personnel following recognized procedures and using transfer standards traceable to NRC/NIST.

Equipment: Miniature Isotropic RF Probe 835 MHz

**BODY Calibration** 

Manufacturer: APREL Laboratories

Model No.: E-020 Serial No.: 266

Calibration Procedure: SSI/DRB-TP-D01-032-E020-V2 Project No: QTKB-ALS-E020-CAL-5238

> Calibrated: 21<sup>st</sup> June 2006 Released on: 22<sup>nd</sup> June 2006

APREL Laboratories Certified Under Laboratory 48 of SCC

This Calibration Certificate is Incomplete Unless Accompanied with the Calibration Results Summary

Released By:

NCL CALIBRATION LABORATORIES

51 SPECTRUM WAY NEPEAN, ONTARIO CANADA K2R 1E6 Division of APREL Lab. TEL: (613) 820-4988 FAX: (613) 820-4161

#### Introduction

This Calibration Report reproduces the results of the calibration performed in line with the SSI/DRB-TP-D01-032-E020-V2 E-Field Probe Calibration Procedure. The results contained within this report are for APREL E-Field Probe E-020 266.

#### References

SSI/DRB-TP-D01-032-E020-V2 E-Field Probe Calibration Procedure

IEEE 1528 "Recommended Practice for Determining the Peak Spatial-Average Specific Absorption Rate (SAR) in the Human Body Due to Wireless Communications Devices: Experimental Techniques"

SSI-TP-011 Tissue Calibration Procedure

IEC 62209 "Human exposure to radio frequency fields from hand-held and body-mounted wireless communication devices – Human models, instrumentation, and procedures –Part 1 & 2: Procedure to determine the Specific Absorption Rate (SAR) for hand-held devices used in close proximity of the ear (frequency range of 300 MHz to 3 GHz)"

IEEE 1309 Draft Standard for Calibration of Electromagnetic Field Sensors and Probes, Excluding Antennas, from 9kHz to 40GHz

#### **Conditions**

Probe 266 was a re-calibration.

Ambient Temperature of the Laboratory:

22 °C +/- 0.5°C

**Temperature of the Tissue:** 

21 °C +/- 0.5°C

We the undersigned attest that to the best of our knowledge the calibration of this probe has been accurately conducted and that all information contained within this report has been reviewed for accuracy.

Stuart Nicol

Jesse Hones

## **Calibration Results Summary**

**Probe Type**: E-Field Probe E-020

Serial Number: 266

Frequency: 835 MHz

Sensor Offset: 1.56 mm

Sensor Length: 2.5 mm

Tip Enclosure: Ertalyte\*

**Tip Diameter:** <5 mm

**Tip Length:** 60 mm

Total Length: 290 mm

## Sensitivity in Air

**Diode Compression Point:** 95 mV

<sup>\*</sup>Resistive to recommended tissue recipes per IEEE-1528

### **Sensitivity in Body Tissue**

Frequency: 835 MHz

**Epsilon:** 55.2 (+/-5%) **Sigma:** 0.97 S/m (+/-10%)

ConvF

Channel X: 6.9

Channel Y: 6.9

Channel Z: 6.9

Tissue sensitivity values were calculated using the load impedance of the APREL Laboratories Daq-Paq.

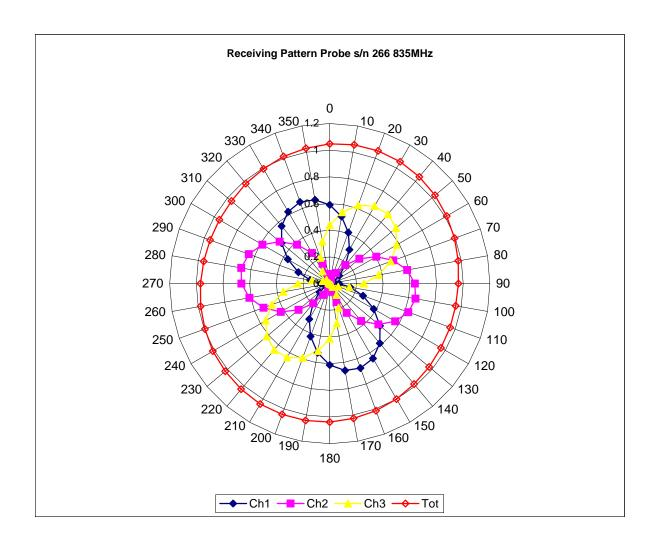
## **Boundary Effect:**

Uncertainty resulting from the boundary effect is less than 2% for the distance between the tip of the probe and the tissue boundary, when less than 2.44mm.

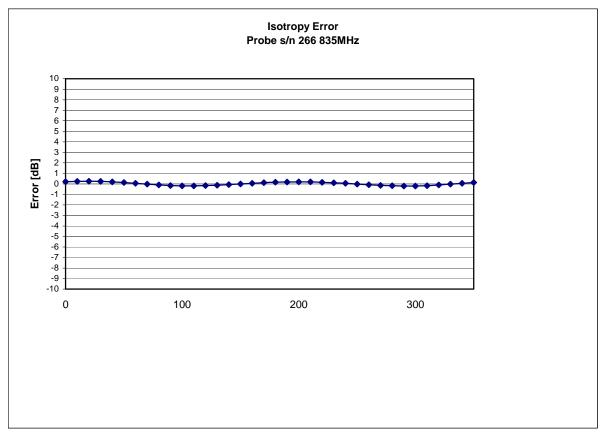
## **Spatial Resolution:**

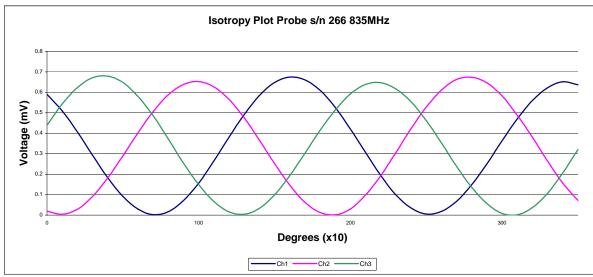
The measured probe tip diameter is 5 mm (+/- 0.01 mm) and therefore meets the requirements of SSI/DRB-TP-D01-032 for spatial resolution.

## Receiving Pattern 835 MHz (Air)



# Isotropy Error 835 MHz (Air)

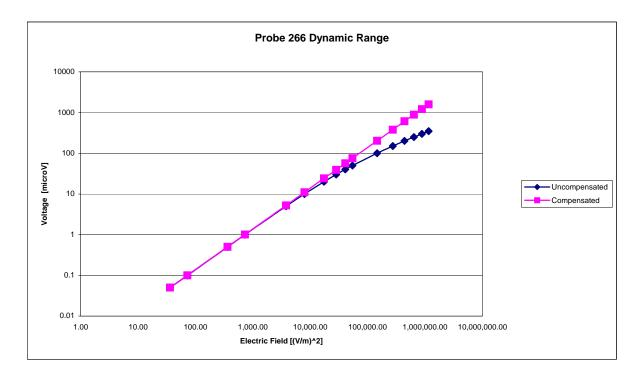




**Isotropicity Tissue:** 

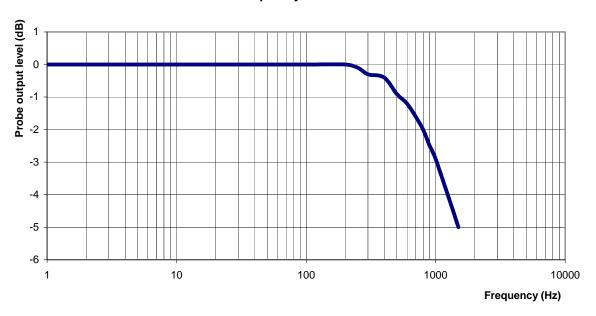
0.10 dB

# **Dynamic Range**



## **Video Bandwidth**

### **Probe Frequency Characteristics**



Video Bandwidth at 500 Hz 1 dB Video Bandwidth at 1.02 KHz: 3 dB

## **Conversion Factor Uncertainty Assessment**

## **Sensitivity in Body Tissue**

Frequency: 835 MHz

**Epsilon:** 55.2 (+/-5%) **Sigma:** 0.97 S/m (+/-10%)

ConvF

**Channel X:** 6.9 7%(K=2)

**Channel Y:** 6.9 7%(K=2)

**Channel Z:** 6.9 7%(K=2)

To minimize the uncertainty calculation all tissue sensitivity values were calculated using a load impedance of 5 M $\Omega$ .

#### **Boundary Effect:**

For a distance of 2.5mm the evaluated uncertainty (increase in the probe sensitivity) is less than 2%.

## **Test Equipment**

The test equipment used during Probe Calibration, manufacturer, model number and, current calibration status are listed and located on the main APREL server R:\NCL\Calibration Equipment\Instrument List May 2006.