# **Appendix A. Test Photos**

Page No. : A1 of A8 FCC ID : M82-S10AR FCC TEST REPORT Report No. : FR141109-05

## 1 Photographs of Conducted Emissions Test Configuration

Mode 1



**FRONT VIEW** 



**REAR VIEW** 

Page No. : A2 of A8 FCC ID : M82-S10AR



**SIDE VIEW** 

Page No. : A3 of A8 FCC ID : M82-S10AR FCC TEST REPORT Report No. : FR141109-05


### 2 Photographs of Radiated Emissions Test Configuration

For radiated emissions 9kHz~30MHz

Mode 1



**FRONT VIEW** 




**REAR VIEW** 

Page No. : A4 of A8 FCC ID : M82-S10AR Mode 2



**FRONT VIEW** 




**REAR VIEW** 

Page No. : A5 of A8 FCC ID : M82-S10AR


FCC TEST REPORT Report No. : FR141109-05

For radiated emissions 30MHz~1GHz

Mode 1



**FRONT VIEW** 



**REAR VIEW** 

Page No. : A6 of A8 FCC ID : M82-S10AR

Mode 2

FRONT VIEW






**REAR VIEW** 

Page No. : A7 of A8 FCC ID : M82-S10AR

#### **Test Fixture**



#### **FRONT VIEW**



**REAR VIEW** 

Page No. : A8 of A8 FCC ID : M82-S10AR