RSB-4760

Qualcomm ARM® Cortex®-A53 APQ8016 3.5" SBC



Features

- Qualcomm ARM® Cortex®-A53 APQ8016 Quad core up to 1.2 GHz
- Onboard 1GB/2GB LPDDR3 memory and 8GB eMMC
- 1 HDMI, 1 RS-232/422/485, 1 GbE, 4 USB 2.0, 16 GPIO, 1 I2C, 1 SPI
- Highly intergrated on-board wireless connectivity Wi-Fi, BT, and GNSS
- Connevtivity expansion capability M.2, mini-PCle
- Wide voltage range DC power input
- Support Android, Linux and Win 10 IoT Core

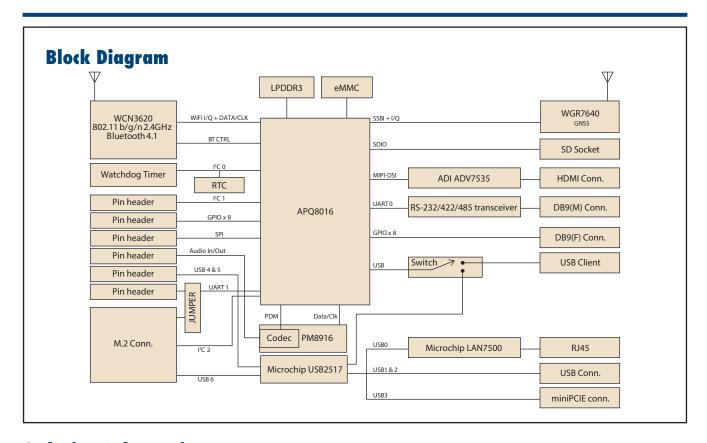




RSB-4760 is a RISC 3.5" single board computer (SBC) powered by Qualcomm ARM® Cortex®-A53 APQ8016 processor that supports full HD display and intergrades on board wireless solution — Wi-Fi, BT and GNSS. RSB-4760 also features in mini PCle, M.2, and SIM card slots for expanding connectivity capability, like 3G, 4G/LTE modules. Equipped with complete Android, Linux and Win10 IoT core BSPs, this SBC enables customers to easily develop unique application on specific OS.

Specifications

Form Factor		3.5" SBC
	CPU	Quad-core ARM® Cortex® A53 APQ8016
D	Technology	LPDDR3 1066MHz
Processor System	Capacity	On-board 1GB / 2GB LPDDR3
	Flash	8GB
	HDMI	1 HDMI, 1920 x 1080 at 60Hz
Graphics		Encode: 30 fps 720p (H.264 Baseline/MPEG-4)
шартно	H/W Video Codec	30 fps 1080p (MPEG-4/H.264/VP8/H.263)
		Decode: 30 fps 1080p (MPEG-4/H.264/H.263/DivX/MPEG2/VC1/Soreson/VP8)
Ethernet	Chipset	Microchip LAN7500
Ethornot	Speed	1 10/100/1000 Mbps
	Wi-Fi	WCN3620 802.11 b/g/n 2.4GHz
Connectivity	Bluetooth	WCN3620 Bluetooth 4.1
	GNSS	WGR7640
RTC		Yes
WatchDog Timer		Yes
	SD socket	1 x SD socket
Expansion	M.2	1 x M.2 2230 Key.E
Expansion	mini PCle	1 x Full size mini PCle slot (USB signal only)
	SIM	1 x mini-SIM slot
	SATA	=
	SATA Power	-
	USB	2 x USB 2.0 Type A / 2 x USB 2.0 pin header / 1 micro USB client
	Audio	1 x line-out, 1 x mic-in via pin header
	SPDIF	
	Serial Port	1 x 4 wires RS-232/422/485 via D-SUB 9 1 x 4 wires console via pin header (Configurable for general purpose UART or M.2 UART signal)
	SPI	1
1/0	CAN	_
	GPI0	8 x GPIO via D-SUB 9 / 8 x GPIO via pin header (3.3V TTL level)
	120	1
	System Bus	-
	Touch	-
	I/R	-
	LED	1 x Power LED, 1 x Wi-Fi&BT LED
	Button	1 x Power Button, 1 x Reset Button
	Power Supply Voltage	9-36V
Power	Power Type	DC-in
	Power Consumption	TBD
Environment	Operational Temperature	0 ~ 60° C
	Operating Humidity	5% ~ 95%
Mechanical	Dimensions (W x D)	102 x 146 mm
Operating System		Android / Yocto Linux / Windows 10 IoT Core
Certifications		CE/FCC Class B



Ordering Information

Part Number	СРИ	Memory	Flash	HDMI	LAN	Serial Port	USB Host	SD	Operating Temperature
RSB-4760CQ-QNA1E	Qualcomm APQ8016 Quad Core 1.2GHz	1GB	8GB	1	1	1 x 4 wires RS-232/422/485 1 x 4 wires UART (Console)	4	1	0 ~ 60 °C
RSB-4760CQ-WNA1E	Qualcomm APQ8016 Quad Core 1.2GHz	2GB	8GB	1	1	1 x 4 wires RS-232/422/485 1 x 4 wires UART (Console)	4	1	0 ~ 60 °C

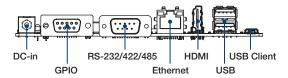
Packing List

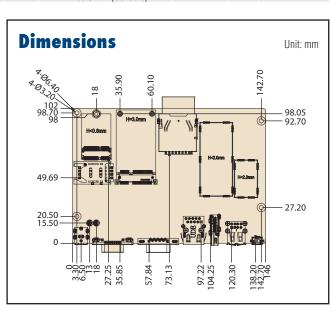
_		
Part Number	Description	
RSB-4760	RSB-4760 3 5" SBC	

Optional Accessories

-			
Port Number	Description		
96PSA-A36W12R1	Adapter 100-240 36W 12V 3A 9NA0362308		
170203183C	Power cord 3P Europe (WS-010+WS-083) 183 cm		
170203180A	Power cord 3P UK 2.5A/3A 250 V 1.83 M		
1700001524	Power cord 3P UL 10A 125 V 180 cm		
1700026931-01	Debug cable		
ROM-ED20-00A1E	Debug adapter board		
TBD	RSB-4760 metal chassis		

Exrernal I/O





FCC

Federal Communications Commission (FCC) Statement

15.19

This device complies with Part 15 of the FCC Rules.

Operation is subject to the following two conditions:

- 1) this device may not cause harmful interference and
- 2) this device must accept any interference received, including interference that may cause undesired operation of the device.

15.21

You are cautioned that changes or modifications not expressly approved by the part responsible for compliance could void the user's authority to operate the equipment.

15.105(b)

This equipment has been tested and found to comply with the limits for a Class B digital device, pursuant to part 15 of the FCC rules. These limits are designed to provide reasonable protection against harmful interference in a residential installation. This equipment generates, uses and can radiate radio frequency energy and, if not installed and used in accordance with the instructions, may cause harmful interference to radio communications. However, there is no guarantee that interference will not occur in a particular installation. If this equipment does cause harmful interference to radio or television reception, which can be determined by turning the equipment off and on, the user is encouraged to try to correct the interference by one or more of the following measures:

- -Reorient or relocate the receiving antenna.
- -Increase the separation between the equipment and receiver.
- -Connect the equipment into an outlet on a circuit different from that to which the receiver is connected.
- -Consult the dealer or an experienced radio/TV technician for help

FCC RF Radiation Exposure Statement:

- 1. This Transmitter must not be co-located or operating in conjunction with any other antenna or transmitter.
- 2. This equipment complies with RF radiation exposure limits set forth for an uncontrolled environment. This equipment should be installed and operated with a minimum distance of 20 cm between the radiator and your body.

This transmitter module is authorized only for use in devices where the antenna may be installed such that 20 centimeter may be maintained between the antenna and users. The final end product must be labeled in visible area with the following:

"Contains FCC ID: M82-RSB-4760"

This device complies with Industry Canada licence-exempt RSS standard(s).

Operation is subject

to the following two conditions: (1) this device may not cause interference, and (2) this device

must accept any interference, including interference that may cause undesired operation of the device.

Le présent appareil est conforme aux CNR d'Industrie Canada applicables auxappar eils radio

exempts de licence. L'exploitation est autorisée aux deux conditions suivantes:

- (1) l'appareil ne doit pas produire de brouillage, et
- (2) l'utilisateur de l'appareil doit accepter tout brouillage adioélectrique subi, même si le brouillage est susceptible d'en compromettre le fonctionnement.

RF Radiation Exposure Statement:

This equipment complies with IC radiation exposure limits set forth for an uncontrolled environment. This equipment should be installed and operated with minimum distance 20cm between the radiator & your body. This transmitter must not be co-located or operating in conjunction with any other antenna or transmitter.

Déclaration d'exposition aux radiations:

Cet équipement est conforme aux limites d'exposition aux rayonnements IC établies pour un environnement non contrôlé. Cet équipement doit être installé et utilisé avec un minimum de 20 cm de distance entre la source de rayonnement et votre corps.

This radio transmitter (IC NO.: 9404A-RSB4760) has been approved by Industry Canada to operate with the antenna types listed below with the maximum permissible gain indicated. Antenna types not included in this list, having a gain greater than the maximum gain indicated for that type, are strictly prohibited for use with this device.

Antenna Type	Frequency	Peak Antenna Gain (dBi)
Dipole Type external antenna	2.4GHz	2.89
Dipole Type external antenna	2.4GHz	3.50
Dipole Type external antenna	2.4GHz	2.89
Dipole Type external antenna	2.4GHz	2.93

This transmitter module is authorized only for use in devices where the antenna may be installed such that 20 centimeter may be maintained between the antenna and users. The final end product must be labeled in visible area with the following:

"Contains IC: 9404A-RSB4760"