
APPENDIX II PHOTOGRAPHS OF TEST SETUP CONDUCTED EMISSION SETUP PHOTOS



Page 75 Rev. 00


Reference No.: 71218002-RP1

Date of Issue: November 3, 2008

RADIATED EMISSION SETUP PHOTOS

Panel Antenna:







Page 76 Rev. 00

Reference No.: 71218002-RP1

Date of Issue: November 3, 2008

Omni Antenna:





Page 77 Rev. 00

Reference No.: 71218002-RP1 Date of Issue: November 3, 2008

POWERLINE CONDUCTED EMISSIONS SETUP PHOTOS





Page 78 Rev. 00

Reference No.: 71218002-RP1

Date of Issue: November 3, 2008