
INTERNAL PHOTOGRAPHS OF EUT





A1 - 9 / 29 Rev. 00







A1 - 10 / 29 Rev. 00





A1 - 11 / 29 Rev. 00









A1 - 12 / 29 Rev. 00






A1 - 13 / 29 Rev. 00

Wifi Module







A1 - 14 / 29 Rev. 00

WWAN Module






A1 - 15 / 29 Rev. 00






A1 - 16 / 29 Rev. 00






A1 - 17 / 29 Rev. 00







A1 - 18 / 29 Rev. 00

Wifi Antenna






A1 - 19 / 29 Rev. 00




LTE Main Antenna



A1 - 20 / 29 Rev. 00









A1 - 21 / 29 Rev. 00

LTE Aux Antenna






A1 - 22 / 29 Rev. 00



GPS Antenna



A1 - 23 / 29 Rev. 00



20

AWNIHS

01 02 08 04 06 03 07 08 06 001 01 02 08 04 08


00 80 to 60 50 to 30 co 1000 90 80 70 50 50 to 30 20



A1 - 24 / 29 Rev. 00

Battery







A1 - 25 / 29 Rev. 00



NFC PCB




A1 - 26 / 29 Rev. 00







A1 - 27 / 29 Rev. 00

NFC Antenna





A1 - 28 / 29 Rev. 00



A1 - 29 / 29 Rev. 00