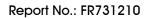



Appendix B. Test Photos

FCC ID: M4Y-XG730V03 Page No. : 1 of 8





1. Photographs of Conducted Emissions Test Configuration



FRONT VIEW




REAR VIEW

FCC ID: M4Y-XG730V03 Page No. : 2 of 8







SIDE VIEW

FCC ID: M4Y-XG730V03 Page No. : 3 of 8





2. Photographs of Radiated Emissions Test Configuration

9KHz ~ 30MHz

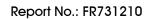


FRONT VIEW



REAR VIEW

FCC ID: M4Y-XG730V03 Page No. : 4 of 8





30MHz ~ 1GHz



FRONT VIEW




REAR VIEW

FCC ID: M4Y-XG730V03 Page No. : 5 of 8








SIDE VIEW

FCC ID: M4Y-XG730V03 Page No. : 6 of 8





Above 1GHz

FRONT VIEW




REAR VIEW

FCC ID: M4Y-XG730V03 Page No. : 7 of 8







SIDE VIEW

FCC ID: M4Y-XG730V03 Page No. : 8 of 8